ATHLETICS COMMUNICATIONS



Rm. 124, St. John Arena 410 Woody Hayes Dr. Columbus, OH 43210-1166

THE PEOPLE. THE TRADITION. THE EXCELLENCE.

Ohio State Football Release Oct. 5, 2009

#9/8 Ohio State (4-1, 2-0)





THE BROADCASTS

Television: Saturday's game will be televised on ABC Regional with **Sean**



McDonough and **Matt Millen** in the booth and **Holly Rowe** on the sidelines.

Radio: WBNS (FM 97.1 The Fan) is the flagship station for the 73-station Ohio State radio network. The Jim Tressel pregame show airs 30 minutes prior to kickoff. Paul Keels



will call the play-by-play with former Buckeye **Jim Lachey** in the booth and **Marty Bannister** on the sidelines. The game can also be heard on Sirius satellite radio Channel 127 and Westwood One with John Tautges and Eddie George.

OHIO STATE ALL-TIME RECORDS

All-Time Record (Yrs):	812-308-53 (120th)
Big Ten:	449-164-24
Ohio Stadium:	387-107-20

HEAD COACH JIM TRESSEL

2009 SCHEDULE/RESULTS

2009 SCHEDULE/RESULIS			
Date	Opponent	TV	Time/Result
9/5	Navy	ESPN	W, 31-27
9/12	#3 USC	ESPN	L, 15-18
9/19	Toledo1	ESPN Plus	W, 38-0
9/26	Illinois ²	ABC	W, 30-0
10/3	at Indiana	BTN	W, 33-14
10/10	Wisconsin	ABC	3:30 p.m.
10/17	at Purdue	BTN	Noon
10/24	Minnesota ³	TBA	Noon
10/31	New Mexico State	BTN	Noon
11/7	at Penn State	TBA	TBA
11/14	lowa	TBA	TBA
11/21	at Michigan	TBA	TBA
¹at Cleveland Browns Stadium, Cleveland, Ohio;			
² Hall of Fame; ³ Homecoming			

No. 9/8 Ohio State vs. No. 25 Wisconsin Game Notes

Buckeyes and Badgers, both 2-0, will battle for first place in Big Ten Saturday at 3:30 p.m.

FIRST AND 10

- This will be the 75th meeting between these Big Ten conference opponents
- Ohio State leads the all-time series with Wisconsin, 52-17-5
- Coach Jim Tressel is 87-20 in 9 seasons at Ohio State; 222-77-2 in his 24th season overall
- The Illinois win was the 500th for the Tressel family as head coaches, second only to the Bowdens
- Ohio State's defense has allowed 13, 82 and 18 yards rushing over the last three games, an average of 37.6/ypg
- The TD catch by Zach Boren at IU was the first TD catch by a Buckeye fullback since 2001
- RB Brandon Saine rushed for a career-high 113 yards at Indiana Saturday
- Ohio State has won 4 Big Ten titles in a row, won at least 10 games in each of the last four years, played in the national championship game twice and two other BCS bowls
- Crowds of more than 100,000 have seen the last 51 games at Ohio Stadium
- Forty former Buckeyes were on 2009 NFL opening-day rosters



Running back **Brandon Saine** rushed for a career-high 113 yards on 17 carries Saturday at Indiana, marking the first 100-yard game of his career.

WISCONSIN AT A GLANCE

The Badgers are one of the hottest teams in the Big Ten at 5-0 and 2-0 in the Big Ten. This week they cracked the Top 25 for the first time this season, ranked 25th in the coaches and Harris polls and one spot outside the rankings in the AP poll. Wisconsin has posted wins over NIU (28-20), Fresno State (34-31 ot), Wofford (44-14), Michigan State (38-30) and at Minnesota last Saturday (31-28).

Phone

(614) 292-6861

(614) 292-8547

The Badgers rank first in the Big Ten in scoring (35.0 ppg), rushing (217 ypg), pass efficiency (153.0), 3rd down conversions (56.2), red zone efficiency (20-for-20) and are second in total offense with 433.2 yards per game.

Running back John Clay leads the Big Ten in rushing with 116.4 yards per game while quarter-back Scott Tolzien ranks first in passer efficiency with a 154.6 rating. Garrett Graham (23 rec, 268 yards, 4 TD) and Nick Toon (22 rec, 269 yards, 2 TD) are the team's leading receivers.

Bret Bielema is in his fourth year as head coach of the Badgers with a 33-11 record overall, including a 17-9 mark in Big Ten play.

2009 OHIO STATE CAPTAINS



Kurt Coleman Sr., Safety Davton, Ohio



#38 Austin Spitler Sr., Linebacker Bellbrook, Ohio



#84
Doug Worthington
Sr., Defensive Line
Athol Spring, N.Y.

ATHLETICS COMMUNICATIONS STAFF

Director, FB SIDShelly	Poe
poe.45@osu.edu; 614-247-7023 (o); 614-678-203	34 (c)
Secondary FB contactsJerry Emig, Adam Wid	man
emig.2@osu.edu; 614-688-0343 (o); 614-203-276	i6 (c)
widman.12@osu.edu; 614-247-0011 (o); 614-572-690	3 (c)
Assistant AD for CommunicationsDan Wallen	berg
Associate DirectorLeann Pa	ırker
Assistant DirectorsD.C. Koehl, Alissa Clende	enen
Courtney Walerius, Danielle Wa	rner
Sport Associates Emily Meyer, Brett R	ybak
Office Associate Jennifer Kirc	hner
Office Phone/Fax614-292-6861 / 614-292-	8547
Neb siteOhioStateBuckeyes.	.com

WEEKLY MEDIA SCHEDULE - OCT. 5

(all times Eastern)

Day	Time	Event/Location
Sunday	No Interviews	
Monday	No Interviews	
	Noon	Weekly release posted at OhioStateBuckeyes.com
Tuesday	Noon	Coach Tressel weekly press conference (Jack Nicklaus Museum)
·	12:45 p.m.	Selected players (Jack Nicklaus Museum)
	5:30 p.m.	Player Interviews (Practice Field)
Wednesday	6:15 p.m.	Assistant Coaches Available: (Media Suites at WHAC)
	·	Players return out-of-town calls
Thursday	11:30 a.m.	Jim Tressel (Fawcett Center)
	Noon	Jim Tressel Call-In Show (Oxley's Restaurant, Fawcett Center)
Friday	No Interviews	
Saturday	Postgame	Jim Tressel, captains, requested players

Tues./Wed./Thurs. Interviews: Wexner Football Complex (WHAC)/Nicklaus Museum

- WHAC Location: 535 Irving Schottenstein Drive, Columbus, OH 43210
- Parking: Enter through front entrance off Olentangy River Road. Satellite trucks enter through gate and park along south side of WHAC. All others park behind the tennis courts.
- Interview Location: Media use main lobby entrance (NE corner of WHAC), buzz for entrance to main hallway.
 Media suites located approx. 35 yards down hall.
- Coach Tressel Tuesday Interview Location: Coach Tressel's weekly press conferences are held at the Jack Nicklaus Museum located directly south of the WHAC. Parking is available on the south side of the building.
- Notes: Media please remain in the media suite area ... OSU staff will escort players to suites ... wireless internet access and phone lines are available.

SERIES RECORD

The series between the Buckeyes and the Badgers, which dates back to 1913, shows Ohio State with a 52-17-5 lead. In games played in Columbus, the Buckeyes lead 28-7-3. In games played in Madison, the Buckeyes lead 24-10-2. Ohio State has a 7-5-1 advantage over the last 13 meetings (back through 1980). The Buckeyes have won the last two meetings between the squads.

Since joining the Big Ten Conference in 1913, Ohio State is 452-189-28 all-time in Big Ten games, and 256-112-18 in conference home games. The Buckeyes' all-time conference win percentage of 69.6% is the best of any Big Ten school.

AGAINST RANKED TEAMS

Ohio State is 127-104-12 all-time when facing a ranked opponent, and 39-41-7 on the road against ranked teams. Under Coach Jim Tressel, the Buckeyes are 33-13 overall and 12-6 on the road against ranked teams.

BIG TEN ROAD TRIPS

The Buckeyes currently hold a 16-game win streak in Big Ten road games. That's the longest such string ever by an Ohio State football team. The conference record is 17 games, set by Michigan between 1988-92.

- 17 Michigan (Oct. 29, 1988-Nov. 7, 1992)
- 16 Ohio State (Oct. 22, 2005-current)
- 11 Ohio State (Nov. 16, 1974-Nov. 5, 1977)
- 10 Michigan (Oct. 6, 1945-Nov. 6, 1948)

SILVER BULLETS

Ohio State's defensive squads have held opponents to fewer than 21 points 43 times since 2006, the best among FBS teams. The Buckeyes are 41-3 in those games. Ohio State's defense has allowed fewer than 10 points 22 times since the start of the 2006 season.

Ohio State ranks among the NCAA Top 15 in four categories in 2009: scoring defense (8th), total defense (9th), rushing defense (10th) and pass efficiency defense (15th).

The back-to-back shutouts of Toledo and Illinois were the first time since 1996 that the Buckeye defense recorded consecutive shutouts. In 1996, Ohio State whitewashed Minnesota (45-0 at home) and Illinois (48-0 at Illinois) in November of that season.

The last time Ohio State had two shutouts in a season was 1998, also against Toledo (49-0) and Illinois (41-0).

The 1973 and 1977 Ohio State squads each recorded four shutouts, a season record since WWII.

The Buckeye defense had a nine-quarter scoreless streak stopped at Indiana; the Buckeyes have allowed only three touchdowns over the past 15 quarters.

The 38-0 shutout of Toledo (which had averaged 42.5 points in its first two games) was the first by the Buckeyes since a 43-0 shutout of Youngstown State in the 2008 season opener and the fourth shutout of the Tressel era. The Buckeyes held the Rockets to just 210 total yards, only 13 of those on the ground.

Against the USC Trojans, Ohio State's defense did not allow a first down until the 13:15 mark of

THE COACHES





Jim Tressel	Coach	Bret Bielama
Ohio State	School	Wisconsin
Baldwin-Wallace	. Alma Mater	lowa
87-20 (9th)	ecord at Schoo	I33-11 (4th)
222-77-2 (24th)	Career Record.	Same

the second quarter and held the Trojans to only 5 yards of total offense on their first three possessions. The previous week, USC totaled 620 yards of total offense against San Jose State.

THE RUN STOPPERS

Ranked tenth nationally in rushing defense, the Buckeyes are giving up just 83.4 yards per game on the ground this season, allowing just 2.7 yards per rush. OSU's opponents have scored only four rushing touchdowns in five games.

Over the last three contests, Ohio State has allowed just 13, 82 and 18 yards rushing vs. Toledo, Illinois and Indiana, an average of only 37.6 yards/game.

It has been 15 games since the Buckeye defense allowed a 100-yard individual rushing performance; that was by USC's Joe McKnight, who gained 105 yards on 12 carries in the 2008 meeting. Since the beginning of the 2005 season, the Buckeyes have allowed only seven 100-yard rushers during a span of 57 games.

FORCING TURNOVERS

The Buckeyes have forced 12 opponent turnovers through the first five games, an average of 2.4 per contest. Ohio State has forced eight interceptions and recovered four opponent fumbles; the Buckeyes also scored a defensive two-point PAT on a Brian Rolle pass interception and runback versus Navy.

Three defenders – Brian Rolle, Lawrence Wilson and Jermale Hines – had interceptions against Illinois. The last time the Buckeyes had three interceptions in a game was Sept. 6, 2008, against Ohio.

Kurt Coleman: INT (Navy); FF (Navy, Tol, Illi)

Todd Denlinger: INT (Ind) Thaddeus Gibson: FF (Navy, Illi) Cameron Heyward: FR (Navy)

Jermale Hines: INT (Illi)

Ross Homan: INT (USC); FR (Tol) Brian Rolle: PAT INT (Navy); INT (Illi)

Anderson Russell: INT (Ind), FR (Ind) Andrew Sweat: INT (Tol); FF (Ind)

Devon Torrence: FF (Ind) Lawrence Wilson: INT (Illi) Doug Worthington: FR (Navy)

TALE OF THE TAPE





	2009 Totals	
Ohio State	Offense	Wisconsin
29.4	Pts/gm	35.0
369.2	Total yds/gm	433.2
188.6	Rush yds/gm	217.2
41.4	Carries/gm	43.6
4.6	Yds/carry	5.0
180.6	Pass yds/gm	216.0
24.6	Pass att/gm	26.2
12.9	Yds/completion	12.6

	Defense allows:	
11.8	Pts/gm	24.6
252.6	Total yds/gm	363.0
83.4	Rush yds/gm	128.0
31.4	Carries/gm	35.8
	Yds/carry	
169.2	Pass yds/gm	235.0
30.6	Pass att/gm	29.0
10.4	Yds/completion	14.7

TOTAL OFFENSE

After netting 222 yards of total offense against the Indiana Hoosiers, Terrelle Pryor eclipsed 3,000 yards for his career and moved into 21st place on Ohio State's all-time list with 3,094 yards, passing Antonio Pittman (2,945) and Carlos Snow (2,974). Pepe Pearson is 20th with 3,142 yards. Pryor needs 71 yards on the ground Saturday against Wisconsin to eclipse 1,000 for his career.

Pryor's 372 yards of total offense against Toledo marked a career high for the sophomore signal-caller, and the best total offense game of his career. His previous high was 232 against Penn State last season. The Toledo win was the first time an Ohio State player had 300+ yards of total offense since Troy Smith had 328 against Michigan in 2006. Pryor's performance was the fifth best total offense game in OSU history.

412	Art Schlichter (Florida State, 1981)
408	Troy Smith (Notre Dame, 2005)
388	Joe Germaine (Penn State, 1997)
386	Troy Smith (Michigan, 2004)
372	Terrelle Pryor (Toledo, 2009)

Against the Rockets, Pryor recorded career highs with 17 completions, 27 attempts and 262 yards. He also rushed 12 times for 110 yards, including a career-long 43-yarder in the third quarter. It was the second 100-yard rushing game of his career; he rushed for 110 yards at Illinois last season.

Pryor's 200-Yard Total Offense Games Tot (Run/Pass) Opp

	~rr
372 (110/262)	vs. Toledo, 2009
232 (6/226)	Penn State, 2008
230 (33/197)	@ Northwestern, 2008

CONSECUTIVE SEASONS WITH EIGHT OR MORE WINS (CURRENT STREAK)

1.	Georgia	12
2.	Texas	11
	Virginia Tech	11
4.	Boise State	10
5.	LSU	9
	Oklahoma	9
7.	Boston College	8
8.	Ohio State	7
	USC	7
	Texas Tech	7
	West Virginia	7
12	. Navy	6

222 (63/159)	@ Indiana, 2009
213 (36/177)	USC, 2009
205 (66/139)	Troy, 2008
204 (30/174)	Navy, 2009

"BOOM" TD STREAK REACHES EIGHT

Sophomore tailback Dan "Boom" Herron has scored at least one touchdown in eight consecutive games dating to last season. In his last six games he has rushed for 343 yards with eight touchdowns on 77 carries -- an average of 4.45 yards per carry. He did not play at Indiana.

Herron's Career TDs

49 yds (Michigan, 2008)

16 (Northwestern, 2008)

15 (Texas, 2008)

12 (Illinois, 2008)

6 (Navy, 2009)

4 (Toledo, 2009)

4 (Illinois, 2009)

2 (Michigan, 2008)

2 (USC, 2009)

2 (Illinois, 2009)

1 (Ohio, 2008)

SCORE BY QUARTERS

This season in the first quarter, the Buckeyes have outscored the opposition 44-14. In the second quarter, the Buckeyes are ahead 47-10, and Ohio State holds a 24-7 advantage in third-quarter scoring. Ohio State has outscored its 2009 opponents 32-28 in fourth-quarter play.

Ohio State has held the opposition scoreless in 12 quarters this year (60%).

The Buckeyes are outscoring opponents by 17.6 points per game (29.4-11.8) this season.

OHIO STATE CAPTAINS

Seniors Kurt Coleman, Austin Spitler and Doug Worthington were elected as 2009 captains of the Ohio State football team. An offensive game captain will be selected each week.

Jim Cordle served as captain against Navy and Jake Ballard was the fourth captain for the USC contest. Bryant Browning was offensive captain for Toledo, and Dane Sanzenbacher was captain for Illinois. Brandon Saine and Dexter Larimore



200	9 St	and	inas

2003 Standings						
W-L	PF	PA	W-L	PF	PA	Strk
2-0	69	58	5-0	175	123	W5
2-0	63	14	4-1	147	59	W3
1-0	21	10	5-0	124	67	W5
1-1	56	59	4-1	170	117	L1
1-1	45	38	4-1	135	58	W1
1-1	63	55	3-2	127	123	L1
1-1	51	56	3-2	159	131	W1
1-1	56	58	2-3	157	123	W1
0-1	21	27	1-4	151	148	L4
0-2	47	69	3-2	127	122	L2
0-2	17	65	1-3	71	119	L2
	W-L 2-0 2-0 1-0 1-1 1-1 1-1 1-1 0-1 0-2	W-L PF 2-0 69 2-0 63 1-0 21 1-1 56 1-1 63 1-1 51 1-1 56 0-1 21 0-2 47	W-L PF PA 2-0 69 58 2-0 63 14 1-0 21 10 1-1 56 59 1-1 45 38 1-1 51 56 1-1 56 58 0-1 21 27 0-2 47 69	W-L PF PA W-L 2-0 69 58 5-0 2-0 63 14 4-1 1-0 21 10 5-0 1-1 56 59 4-1 1-1 45 38 4-1 1-1 63 55 3-2 1-1 56 58 2-3 0-1 21 27 1-4 0-2 47 69 3-2	W-L PF PA W-L PF 2-0 69 58 5-0 175 2-0 63 14 4-1 147 1-0 21 10 5-0 124 1-1 56 59 4-1 170 1-1 45 38 4-1 135 1-1 63 55 3-2 127 1-1 56 58 2-3 159 1-1 56 58 2-3 157 0-1 21 27 1-4 151 0-2 47 69 3-2 127	W-L PF PA W-L PF PA 2-0 69 58 5-0 175 123 2-0 63 14 4-1 147 59 1-0 21 10 5-0 124 67 1-1 56 59 4-1 170 117 1-1 45 38 4-1 135 58 1-1 63 55 3-2 127 123 1-1 56 58 2-3 157 123 0-1 21 27 1-4 151 148 0-2 47 69 3-2 127 122

THIS WEEK IN THE BIG TEN (Times Eastern)

Miami (OH) at Northwestern	Noon, BTN
Eastern Illinois at Penn State	Noon, ESPN Classic
Michigan State at Illinois	Noon, BTN
Purdue at Minnesota	Noon, ESPN2
Indiana at Virginia	3:30 p.m., ESPN360
Wisconsin at Ohio State	3:30 p.m., ABC
Michigan at Iowa	8:05 p.m., ABC

served as game captains at Indiana.

The last time Ohio State had only defensive players as permanent captains was in 2002, when Mike Doss and Donnie Nickey were captains of the national championship squad.

DOWN THE STRETCH

During the Jim Tressel era, the Buckeyes are 75-6 (.926) when winning or tied at the half. Ohio State is 80-6 (.930) when winning or tied going into the fourth quarter of a game under Tressel.

	W/T at Half	W/T into 4th
2001	6-2	7-3
2002	9-0	11-0
2003	10-0	10-0
2004	8-0	8-0
2005	9-1	8-1
2006	11-0	12-0
2007	10-0	11-0
2008	8-2	9-1
2009	4-1	4-1
Total	75-6	80-6

BUCKS WIN 77 PERCENT OF OHIO STADIUM GAMES

The Buckeyes boast an all-time record of 387-107-20 (.772) in Ohio Stadium since that facility opened in 1922.

The crowd of 106,033 against Southern California was the largest ever to watch a game at Ohio Stadium, besting last year's crowd of 105,711 against Penn State. The attendance of 105,092



against Navy was an opening day record for Ohio Stadium.

Ohio State has hosted 51 consecutive crowds of 100,000 or larger at Ohio Stadium; three of last year's crowds ranked among the top 10 all-time. Ohio State's all-time record in Columbus is 530-154-35 in 719 games.

FOR STARTERS

When the Ohio State-Wisconsin game kicks off, the Buckeyes will have a total of 36 players with at least one game of starting experience.

Those are: Anderson Russell (33); Kurt Coleman (28); Doug Worthington, Jim Cordle (27); Cameron Heyward (25); Bryant Browning, Chimdi Chekwa (18); Jake Ballard, Mike Brewster, Thaddeus Gibson, Terrelle Pryor (15); Ross Homan, Jermale Hines (11); Lawrence Wilson (9); Todd Denlinger, Dexter Larimore (8); Dane Sanzenbacher (7), Dan Herron, Justin Boren, Brian Rolle, DeVier Posey (6); Austin Spitler, Zach Boren, Rob Rose, Ray Small (4); Andrew Miller, J.B. Shugarts, Devon Torrence (3); Brandon Saine, Mike Adams, Andre Amos, Tyler Moeller, Jake Stoneburner (2); Aaron Gant, Duron Carter (1).

Getting their first Ohio State start against Navy were six players: Andre Amos, Justin Boren, Zach Boren, Andrew Miller, DeVier Posey and Brian Rolle. Jake Stoneburner made his first start against USC. Devon Torrence, Duron Carter and J.B. Shugarts were first time starters vs. Toledo. Mike Adams was a first-time starter against Illinois.

The Boren brothers – Justin and Zach - products of Pickerington, Ohio, are the first siblings to start in the same game for the Buckeyes since John (LB) and Mike (NG) Sullivan from Mentor, Ohio, started nine games together during the 1988 season.

IN OCTOBER

The Buckeyes boast an all-time record of 357-125-28 in October games. Ohio State is 244-63-20 in October home games and 114-62-8 on the road that month.

Eleven members of the Buckeye roster have birthdays during October: Jordan Whiting, Joe Bauserman, Orhian Johnson, Grant Dziak, Dane Sanzenbacher, John Simon, Connor Smith, Nathan Williams, Thaddeus Gibson, Austin Spitler and J.B. Shugarts.

OHIO STATE W/L RECORDS

 Seasons:
 120th

 All-Time Record:
 812-308-53

 Big Ten:
 452-189-28

 Ohio Stadium:
 387-107-20

 Bowl Games:
 18-22

AVERAGE PER DOWN

Here's a breakdown of how the 2009 Ohio State offense is operating on first, second, third and fourth down.

On first down, the Buckeyes have run a total of 144 plays, gaining 874 yards for an average of 6.1 yards per play. On second down, OSU has tried 108 plays for 624 yards, a 5.8 average. On third down, the Buckeyes have run 63 plays, gaining 458 yards for a 7.3 average. Ohio State has tried only four fourth-down attempts, gaining 8 yards.

Ohio State's touchdowns this season have come three times on first down (two rushing and one passing TD), nine times on second down (three passing and six rushing), three times on third down (all passes) and once on a fourth-down pass.

FIRST IMPRESSIONS

Ten true freshmen have seen action for the Buckeyes in 2009. Seven Ohio State true freshmen made their first collegiate appearance in the opener against Navy: DB C.J. Barnett, FB Zach Boren, WR Duron Carter, TE Reid Fragel, FB Adam Homan, LB Storm Klein and DT John Simon. Tailback Jordan Hall, another true freshman, saw his first action against Toledo, and LB Jonathan Newsome played for the first time against Illinois. OL Marcus Hall played for the first time at Indiana.

ON SCHOLARSHIP

Three Ohio State seniors received scholarship aid for the 2009 autumn quarter that began Sept. 23: Marcus Williams, who is in physical therapy school; Andrew Moses, who is working toward a second bachelor's degree after earning his first in political science; and Jon Thoma, who is completing his degree in communication. Three additional seniors – Ryan Schuck, Joe Gantz and Tom Ingham – will receive scholarship aid for the winter quarter.

THE GRADUATES

Six members of the 2009 Buckeye squad have already earned their bachelor's degrees: Andrew Moses (political science), Aaron Pettrey (social and behavioral sciences), Anderson Russell (communication), Austin Spitler (communication), Marcus Williams (health sciences), Lawrence Wilson (communication). Nine more members of the team are expected to graduate following the autumn quarter.

HONOR ROLL

In 2008, 27 Buckeyes were named to the Big Ten's all-academic team; the Buckeyes have led the conference over the past seven years. Additionally, 46 Ohio State football players qualified for the annual OSU Scholar-Athlete Dinner in May, which requires a grade-point average of 3.00 or better for the past academic year.

CHRIS SPIELMAN TO ENTER COLLEGE FB HALL

Two-time Ohio State All-American linebacker Chris Spielman, the 28th Buckeye inducted into

COACHING STAFF ASSIGNMENTS

A breakdown of the Ohio State coaching staff and gameday assignments for the 2009 season.

ON THE FIELD



DARRELL HAZELL
Wide Receivers
Assistant Head Coach



TAVER JOHNSON Cornerbacks



LUKE FICKELLCo-Defensive Coordinator
Linebackers



NICK SICILIANO Quarterbacks



JOHN PETERSON Tight Ends Recruiting Coordinator

IN THE BOOTH



JIM BOLLMANOffensive Coordinator
Offensive Line



JIM HEACOCK Defensive Coordinator Defensive Front



DICK TRESSEL Running Backs



PAUL HAYNES Safeties

the National Football Foundation and College Football Hall of Fame, was recognized at halftime of the Navy game. The four-year letterwinner (1984-87) and the winner of the 1987 Lombardi Award will be inducted at a ceremony in South Bend, Ind. in the summer of 2010.

Spielman, hailing from Massillon Washington High School, ranks third all-time in tackles (546) at Ohio State and first in solo stops (283). Perhaps the most notable performance by Spielman was his 29-tackle day against Michigan in 1986.

Tenacious and hard-hitting on the field, the linebacker is just as strong away from the field, as is his wife, Stefanie. In 1998, the couple learned that Stefanie had breast cancer. Despite the physical and emotional strain of dealing with such a

disease, and the unthinkable worries, the couple has been tireless advocates for cancer research and they have helped to raise millions to fight the disease.

After his playing days in Columbus, Spielman was drafted in the second round by Detroit in 1988 and went on to play for the Lions and Buffalo Bills before finishing up his career with the Cleveland Browns. The 12-year NFL veteran and four-time Pro Bowler then made the move to the broadcast booth where he is a college football analyst for ESPN and co-hosts The Big Show on WBNS radio in Columbus. He and Stefanie are the parents of four children.

OHIO STATE REPRESENTED AT JUNIOR WORLD CHAMPIONSHIPS

Buckeye freshmen Storm Klein (LB, Newark, Ohio) and Jack Mewhort (OL, Toledo, Ohio) spent three weeks this summer as part of USA Football's Junior National Team in the inaugural IFAF Junior World Championships held in Canton, Ohio. Team USA won the gold medal with wins over France (78-0), Mexico (55-0) and Canada (41-3) in the championship game. Klein (who was also a team captain) and Mewhort were both named to the all-tournament team.

IN NON-CONFERENCE GAMES

Under Jim Tressel, the Buckeyes are 24-2 at Ohio Stadium versus non-conference teams, the only loss coming to USC this season and 25-22 to No. 2 Texas in 2005. The Buckeyes are 29-4 overall in regular season non-conference games since 2001.

NOT SINCE 1922-24

Ohio State ranks second among all NCAA Div. I programs with 84 consecutive seasons since last posting back-to-back losing records. The Buckeyes have not been under .500 for two or more consecutive seasons since 1922-24, which trails only Tennessee; the Vols have not had back-to-back losing seasons since 1909-11, a span of 97 consecutive seasons.

School	Years	Last
Tennessee	97	1909-11
Ohio State	84	1922-24
Southern Miss	74	1933-34
Arizona State	61	1946-47
Alabama	51	1854-57

BOUNCING BACK

During the Jim Tressel era at Ohio State, in the games following the Buckeyes' 17 losses, OSU has an 18-2 record. Twelve of those games were at Ohio Stadium, where the Buckeyes under Tressel are 11-1 in the game following a loss. Only once during the Tressel era has Ohio State recorded back-to-back losses, a three-game stretch with losses at Northwestern, to Wisconsin and at Iowa in October, 2004.

ALL-TIME APPEARANCES AT #1 IN THE AP POLL

(All 987 AP Polls released including Preseason Polls from 1936 thru 2008 season end)

SCH00L	TIMES	LAST TIME
 Oklahoma 	98	December 7, 2008
Notre Dame	95	November 16, 1993
3. Ohio State	93	December 2, 2007
3. USC	90	September 21, 2008
Nebraska	70	October 23, 2000
6. Miami (FL)	68	December 9, 2002
Florida State	59	January 5, 2000
8. Texas	45	October 26, 2008
Alabama	36	November 30, 2008
10. Michigan	34	January 3, 1998
11. Michigan State	29	October 11, 1966
12. Army	27	October 21, 1958
12. Florida	27	January 8, 2009
Penn State	21	October 13, 1997
17. Minnesota	18	November 29, 1960
21. lowa	11	October 29, 1985

IN NIGHT GAMES

Ohio State is now 6-3 at home (27-13 away from home) in night games (games starting 5 p.m. or later local time) since 1959 and 33-16 in night games all-time. Under Coach Jim Tressel, the Buckeyes are 15-10 in night games and 8-3 in Big Ten night games away from Ohio Stadium. Tressel's teams are 2-3 at home in night games.

BIG TEN ROAD OPENERS

Since joining the Big Ten Conference in 1913, Ohio State is 61-32-5 in conference road openers. Ohio State is 196-77-10 (.709) all-time in Big Ten road games.

By decades on the road in the Big Ten: 7-4 (1913-19); 12-6-1 (1920-29); 17-6-1 (1930-39); 8-9-2 (1940-49); 17-8-1 (1950-59); 24-6 (1960-69); 30-5-1 (1970-79); 26-14-1 (1980-89); 26-11-3 (1990-99); 29-8 (2000-09).

Under Coach Jim Tressel, the Buckeyes are 6-3 in Big Ten road openers and 26-7 (.787) in Big Ten road games overall.

Tressel In Big Ten Road Openers (6-3)

2001: Ohio State 27, at Indiana 14
2002: Ohio State 27, at Northwestern 16
2003: at Wisconsin 17, Ohio State 10
2004: at Northwestern 33, Ohio State 27 (OT)
2005: at Penn State 17, Ohio State 10
2006: Ohio State 38, at Iowa 17
2007: Ohio State 30, at Minnesota 7
2008: Ohio State 20, at Wisconsin 17

WHERE THEY GO NEXT

2009: Ohio State 33, at Indiana 14

Ohio State visits Purdue Saturday, Oct. 17, for a noon Big Ten game televised by the Big Ten Network. Wisconsin hosts Iowa in a Big Ten matchup that day.

BEST HOME WINNING PERCENTAGE - LAST SIX YEARS

		(2003-08)	
Rk.	School	W-L	Winning %
1.	Boise State	38-1	.975
2.	Oklahoma	37-1	.974
3.	Southern Cal	35-1	.972
4.	Ohio State	38-4	.905
5.	Texas	33-4	.892
6.	TCU	31-4	.886
7.	Virginia Tech	34-5	.872
8.	Texas Tech	32-5	.865
9.	LSU	37-6	.860
10.	Troy	24-4	.857
	Louisville	30-5	.857
12.	Wisconsin	34-6	.850

MOST WINS LAST SEVEN YEARS

(2003-present)

KK.	Wins	School
1.	75	USC
2.	73	Boise State
3.	69	LSU
4.	68	Oklahoma
	68	Texas
6.	67	Ohio State
6. 7.	67 64	Ohio State Georgia
	64	Georgia
7.	64 64	Georgia Virginia Tech

BEST WINNING PCT. AWAY FROM HOME

(Road/Neutral) Since 2003

		(Hou	
Rk	Pct	W-L	Team
1.	.844	38-7	USC
2.	.825	33-7	Texas
3.	.795	31-8	LSU
4.	.780	32-9	Boise State
5.	.756	31-10	Georgia
6.	.722	26-10	Ohio State
7.	.684	26-12	West Virginia
8.	.683	28-13	TCU
9.	.667	26-13	Florida
	.667	22-11	Auburn

FBS WINNING PERCENTAGE SINCE 1950

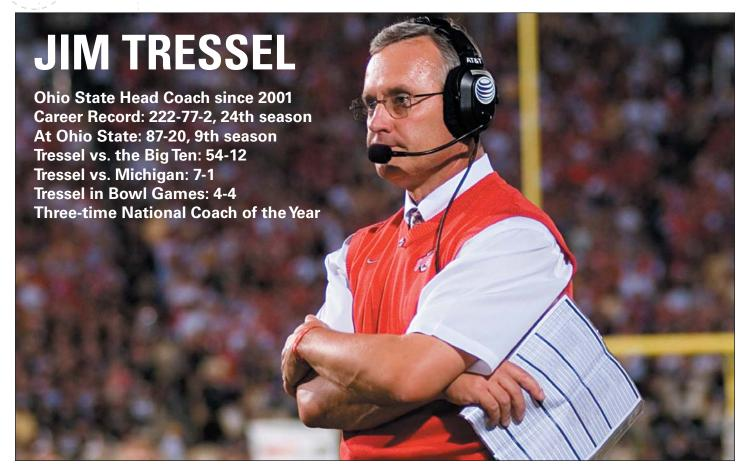
Rk	Team	Pct.	Won	Lost	Tied	Games
1.	Oklahoma	.7565	513	161	12	686
2.	Ohio State	.7560	490	153	15	658
3.	Penn State	.735	491	176	7	674
4.	Nebraska	.726	500	185	9	694
5.	Texas	.720	488	187	9	684

NUMBER OF GMS ALLOWING FEWER THAN 21 POINTS

(FBS Teams Since 2005)

	No.	Record
Ohio State	44	41-3
Virginia Tech	42	40-2
TCU	41	38-3
Florida	39	38-1
Penn State	39	36-3
Auburn	38	33-5





In his ninth season at Ohio State, Jim Tressel has elevated a storied program to even greater heights. Since taking over the Ohio State football program in 2001, Tressel has guided the Buckeyes to an 87-20 record, seven bowl appearances, five BCS games, six 10-win seasons, five Big Ten titles and a national championship.

The numbers are plentiful and impressive: five finishes in the Top 5, including the 2006 and 2007 squads that played for the national title; 4-4 in bowl games; 3-3 in BCS games; two streaks of 19 consecutive victories; and a 7-1 mark against Michigan in college football's most storied rivalry.

Since coming to Ohio State, Tressel is 32-13 against ranked teams and 8-8 against Top 10 opponents. He is a master in close games, posting a 4-1 record in overtime at OSU and 22-13 in games decided by a touchdown or less. He is 54-12 in Big Ten play (8-0 in 2006 when the Buckeyes captured their first outright conference title since 1984).

Eight of Tressel's players – center LeCharles Bentley (2001 Rimington), punter B.J. Sander (2003 Ray Guy), placekicker Mike Nugent (2004 Lou Groza), linebacker A. J. Hawk (2005 Lombardi), linebacker James Laurinaitis (2006 Nagurski, 2007 Butkus, 2008 Lott), cornerback Malcolm Jenkins (2008 Thorpe), defensive lineman Joel Penton (2006 Wuerffel) and quarterback Troy Smith (2006 Heisman, Davey O'Brien, Walter Camp) – have won major individual awards and 20 have earned first team All-America recognition.

Tressel's teams annually lead the Big Ten in academic all-conference picks. Craig Krenzel – a molecular genetics major – was the 2003 Academic All-American of the Year and received the Draddy Award; Brian Robiskie was a two-time first team CoSIDA Academic All-American. His coaching staff reflects his personality and shares his beliefs and values. It is a diverse group with a wide range of coaching experience and expertise. More than anything else, however, it is a group dedicated to the well-being of Ohio State's student-athletes.

Tressel was named as the Buckeyes' 22nd head coach on January 18, 2001. His original five-year contract was extended following the 2002 season; his current contract runs through 2012.

Prior to Ohio State, Tressel spent 15 seasons as the head coach at Youngstown State, winning four national championships and qualifying for the Division I-AA playoffs a remarkable 10 times. During his stay at YSU (where he also served as athletic director), he compiled an overall record of 135-57-2 and was a four-time pick as the Division I-AA National Coach of the Year.

TRESSEL'S CAREER RECORD

Youngstown State

WLT

2 9 0

Postseason (Round)

School

1986

	CAREER	222	77	2	
	OSU TOTALS	87	20	0	
2009	Ohio State	4	1	0	
2008	Ohio State	10	3	0	Tostitos Fiesta Bowl
2007	Ohio State	11	2	0	AllState BCS National Championship
2006	Ohio State	12	1	0	Tostitos BCS National Championship
2005	Ohio State	10	2	0	Tostitos Fiesta Bowl
2004	Ohio State	8	4	0	Mastercard Alamo Bowl
2003	Ohio State	11	2	0	Tostitos Fiesta Bowl
2002	Ohio State	14	0	0	Tostitos Fiesta Bowl (National Champions)
2001	Ohio State	7	5	0	Outback Bowl
	YSU TOTALS		57	2	, , ,
2000	Youngstown State		3	0	Playoffs (1)
1999	Youngstown State	12		0	Runners-up
1998	Youngstown State	6		0	5ap.55
1997	Youngstown State	13	_	0	Champions
1996	Youngstown State	8	_	0	
1995	Youngstown State	3	_	0	Grampions
1994	Youngstown State	14		1	Champions
1993	Youngstown State	13		0	Champions
1992	Youngstown State	11	3	1	Runners-up
1991	Youngstown State Youngstown State	12		0	Playoffs (1) Champions
1989 1990	Youngstown State	9 11	4 1	0	Playoffs (2)
1988	Youngstown State	4		0	Dla. affa (2)
1987	Youngstown State	8	4	0	Playoffs (1)
	3				



TRESSEL QUICK FACTS

Full Name: James Patrick Tressel

Born: Dec. 5, 1952

Hometown: Mentor, Ohio (also lived in Massillon and Berea as a youngster)

High School: Berea

Alma Mater: Baldwin-Wallace, '75 (B.S. in education, graduated cum laude);

Akron, '77 (master's in education)

Playing Career: Four-time varsity letterman ('71, '72, '73, '74);

all-conference as a senior

Married: To the former Ellen Watson, a graduate of Youngstown State **Children:** Sons: Zak and Eric; and daughters: Carlee and Whitney.

Coaching Career: Graduate Assistant, Akron, 1975; Quarterbacks, Receivers and Running Backs Coach, Akron, 1976-78; Quarterbacks and Receivers Coach, Miami (Ohio), 1979-80; Quarterbacks Coach, Syracuse, 1981-82; Quarterbacks, Receivers and Running Backs Coach, Ohio State, 1983-85; Head Coach, Youngstown State, 1986-2000; Head Coach, Ohio State, 2001-present

Assisted Under: Jim Dennison (Akron); Tom Reed (Miami of Ohio); Dick MacPherson (Syracuse): Earle Bruce (Ohio State)

Accolades: 2002 Division I National Championship; Four Division I-AA National Championships; Chevrolet National Coach of the Year in 1993, 1994 and 1997; American Football Coaches Association National Coach of the Year in 1991, 1994 and 2002; Eddie Robinson National Coach of the Year in 1994 and 2002; AFCA Regional Coach of the Year in 1987 and 1993; seven-time Ohio Coach of the Year.

Highlights: Has led Ohio State to four victories in eight bowl appearances, including a double-overtime win over Miami in the 2002 national championship game, and is 3-3 in BCS games; Led Youngstown State to the 1991, '93, '94 and '97 Division I-AA National Championships, 6 appearances in the Division I-AA National Championship Game, 10 appearances in the I-AA playoffs, and a playoff record of 23-6 and 12 winning seasons. Ohio State has finished in the top 5 nationally four of the past five years, including the No. 2 spot in 2006.

Coaching Family: His father, Lee Tressel, compiled a career record of 155-52-6 at Baldwin Wallace and won the 1978 Division III National Championship. An older brother, Dick Tressel, coached at Hamline University in Minnesota between 1978 and 2000 and compiled a record of 124-102-2 in 23 seasons. That gives the Tressel family an all-time record of 501-229-10. Lee and Jim are the only father-and-son combination ever to win national championships.

TRESSEL'S MILESTONE WINS

- 1 Youngstown State 30, Tennessee Tech 6 (10-11-86)
- 23 Youngstown State 28, at Eastern Kentucky 24 (11-25-89; 1st NCAA playoff win)
- 25 Youngstown State 31, Edinboro 27 (9-8-90)
- 46 Youngstown State 25, Marshall 17 (12-21-91; NCAA championship)
- 50 Youngstown State 30, at Indiana State 24 (10-3-92)
- 70 Youngstown State 17, at Marshall 5 (12-18-93; NCAA championship)
- 75 Youngstown State 17, North Alabama 14 (10-8-94)
- 84- Youngstown State 28, Boise State 14 (12-17-94; NCAA championship)
- 100 Youngstown State 31, at Indiana State 0 (10-4-97)
- 108 Youngstown State 10, McNeese State 9 (12-20-97; NCAA championship)
- 125 Youngstown State 41, North Carolina A&T 3 (12-4-99)
- 136 Ohio State 28, Akron 14 (9-8-01; first OSU win)
- 150 Ohio State 19, at Wisconsin 14 (10-19-02)
- 156 Ohio State 31, Miami 24 (1-3-03; national championship)
- 175 Ohio State 33, Oklahoma State 7 (12-29-04)
- 200 Ohio State 33, at Washington 14 (9-15-07)
- 221 Ohio State 30, Illinois 0 (9-26-09; 500th win for Tressel family)

FIRST ROUND NFL DRAFT PICKS UNDER TRESSEL

THIS HOUSE		CITELL	III OOL
Player	Team	Pick	Year
Chris Gamble	Carolina Panthers	18th	2004
Michael Jenkins	Atlanta Falcons	28th	2004
Will Smith	New Orleans Saints	29th	2004
A.J. Hawk	Green Bay Packers	5th	2006
Donte Whitner	Buffalo Bills	8th	2006
Bobby Carpenter	Dallas Cowboys	18th	2006
Santonio Holmes	Pittsburg Steelers	25th	2006
Nick Mangold	New York Jets	29th	2006
Ted Ginn, Jr.	Miami Dolphins	9th	2007
Anthony Gonzalez	Indianapolis Colts	32nd	2007
Vernon Gholston	New York Jets	6th	2008
Malcolm Jenkins	New Orleans Saints	14th	2009
Chris "Beanie" Wells	Arizona Cardinals	31st	2009

47 FIRST TEAM ALL-BIG TEN SELECTIONS

2001	LeCharles Bentley	С		Josh Huston	PK
	Mike Doss	SS		Santonio Holmes	WR
	Tyson Walter	OT		Donte Whitner	SS
2002	Maurice Clarett	RB		Ashton Youboty	CB
	Mike Doss	SS	2006	Troy Smith	QB
	Chris Gamble	CB		Antonio Pittman	RB
	Andy Groom	Р		Anthony Gonzalez	WR
	Mike Nugent	K		T.J. Downing	G
	Darrion Scott	DL		Doug Datish	С
	Matt Wilhelm	LB		Ted Ginn, Jr.	WR
2003	Will Smith	DE		Quinn Pitcock	OL
	Will Allen	SS		James Laurinaitis	LB
	Alex Stepanovich	OG		Malcolm Jenkins	DB
	Ben Hartsock	TE		Antonio Smith	DB
	Tim Anderson	DT	2007	Chris Wells	RB
	A.J. Hawk	LB		Todd Boeckman	QB
	Chris Gamble	CB		Kirk Barton	OT
	B.J. Sander	Р		Malcolm Jenkins	DB
2004	A.J. Hawk	LB		James Laurinaitis	LB
	Mike Nugent	PK		Vernon Gholston	DE
2005	A.J. Hawk	LB	2008	Alex Boone	OL
	Mike Kudla	DE		James Laurinaitis	LB
	Nate Salley	FS		Malcolm Jenkins	CB
	Rob Sims	OG			

WINNINGEST OHIO STATE HEAD COACHES

Coach	Years	Wins
Woody Hayes	1951-78	205
John Cooper	1988-2000	111
Jim Tressel	2001-pres	87
Earle Bruce	1979-87	81
John W. Wilce	1913-28	78

TRESSEL'S RECORD WHEN ...

IIILC	OLLO HEGOHD II	
	Winning/Tied at Half	Wining/Tied into 4th Quarter
2001	6-2	7-3
2002	9-0	11-0
2003	10-0	10-0
2004	8-0	8-0
2005	9-1	8-1
2006	11-0	12-0
2007	10-0	11-0
2008	8-2	9-1
2009	4-1	4-1
Total	75-6	80-6



No. Name

8

8

16

19

20

23

24

25

26

28 29

29

30 32

32

33

35

35

36

37

38

39 39 Ryan Schuck Ross Oltorik Ben Buchanan Justin Siems Grant Schwartz* Travis Howard

Orhian Johnson

Aaron Pettrey***
Anderson Russel

Jamie Wood

Marcus Williams Onesiaum Glass

Rocco Pentello Tyler Moeller**

Dominic Clarke

Jordan Hall Chris Maxwell

Donnie Evege

Storm Klein

Taylor Rice

Joe Gantz Nate Ebner

Bo DeLande

Jim Hastings

Brian Rolle**

James Georgiade

Austin Spitler* Derek Erwin

Jordan Whiting Tony Jackson Jermil Martin Andrew Sweat*

Dan Herron*
Terrelle Pryor*
Corey Brown
Brandon Saine**
Jaamal Berry
Kurt Coleman***
Chimdi Chekwa*
Taurian Washing
Etienne Sabino*
Jermale Hines**
Lamaar Thomas'
Aaron Gant***

DeVier Posey*

Duron Carter
Rob Rose***
Devon Torrence*
Dorian Bell
Jake Stoneburne
Devin Barclay
Dane Sanzenback
Andre Amos**
Kenny Guiton
C.J. Barnett
Joe Bauserman*
James Jackson
Nate Oliver*
Zach Domicone

2009 BUCKEYES

Major	Hometown/High School or J.C.	CI/EIg	Wg.	Ht.	Pos.	Name	No.	
Undecided	Dublin, Ohio/Dublin Coffman	So/So.	322	6-8	OL	Mike Adams*	75	
African-Amer.Studies	Middletown, Ohio/Middletown	5th/Sr.	183	6-1	DB	Andre Amos**	13	
Sport & Leisure	Springboro, Ohio/Springboro	Sr/Sr.	256	6-6	TE	Jake Ballard***	86	
Sport & Leisure	Annapolis, Md./ McDonogh	Sr/Jr.	195	5-11	K	Devin Barclay	12	ŧ
Undecided	Dayton, Ohio/Northmont	Fr/Fr.	185	6-0	DB	C.J. Barnett	14	
Fisheries & Wildlife	Strasburg, Va. /Lincoln	Jr/So.	220	6-2	QB	Joe Bauserman*	14	(
Undecided	Monroeville, Pa./Gateway	Fr/Fr.	220	6-1	LB	Dorian Bell	11	*
Undecided	Aurora, Ohio/Aurora	Fr/Fr.	280	6-4	DT	Adam Bellamy	93	ton*
Undecided	Pinecrest, Fla./Miami Palmetto	Fr/Fr.	195	5-11	RB	Jaamal Berry	4	
Mgmt. & Industry	Monaca, Pa./Center Area	Jr/So.	290	6-3	OL	Evan Blankenship	68	;
Criminology	Pickerington, Ohio/Pickerington	Jr/Jr.	315	6-3	OL	Justin Boren	65	ŧ
Undecided	Pickerington, Ohio/Pickerington Central	Fr/Fr.	255	6-1	RB	Zach Boren	44	
Communication	Orlando, Fla./Edgewater	So/So.	296	6-5	OL	Mike Brewster*	50	
Nursing	Bellville, Ohio/Clear Fork	So/Fr.	265	6-4	DL	Dalton Britt	56	
Undecided	Monroeville, Pa./Gateway	Fr/Fr.	185	6-1	DB	Corey Brown	3	
Marketing	Cleveland, Ohio/Glenville	Sr/Jr.	312	6-4	OL	Bryant Browning**	70	
Undecided	Westerville, Ohio/Central	So/Fr.	200	6-0	P/K	Ben Buchanan	17	
Undecided	Ft. Lauderdale, Fla./St. Thomas Aquinas	Fr/Fr.	190	6-2	WR	Duron Carter	9	er
Geography	Aurora, Ohio/Aurora	So/Fr.	181	6-2	WR	Joe Cech	83	
Sport & Leisure	Grove City, Ohio/Grove City	So/Fr.	250	6-2	LS	Gar Chappelear	52	her**
Accounting	Clermont, Fla./East Ridge	Sr/Jr.	188	6-0	DB	Chimdi Chekwa**	5	
Sport & Leisure	Kitts Hill, Ohio/Rock Hill	Sr/Jr.	209	5-11	RB	K.C. Christian	46	
Undecided	Frederick, Md./Tuscarora	Fr/Fr.	180	5-11	DB	Dominic Clarke	28	
Sport & Leisure	Dayton, Ohio/Northmont	Sr/Sr.	195	5-11	DB	Kurt Coleman***	4	
Marketing	Lancaster, Ohio/Lancaster	5th/Sr.	297	6-4	OL	Jim Cordle***	64	
Sport & Leisure	Lewis Center, Ohio/Olentangy	Sr/Jr.	215	6-2	WR	Ricky Crawford	81	
Undecided	Hilliard, Ohio/Hilliard Davidson	Jr/So.	184	6-0	RB	Bo DeLande	35	
Construction Systems	Troy, Ohio/Troy	5th/Sr.	292	6-2	DL	Todd Denlinger***	92	
Communication	Madison, Ohio/Madison	So/Fr.	237	6-5	TE	Nic DiLillo	81	
Undecided	Xenia, Ohio/Beavercreek	So/Fr.	215	6-3	DB	Zach Domicone	16	
Strategic Communications	Port Clinton, Ohio/Port Clinton	Jr/So.	257	5-11	LB	Grant Dziak	46	
Engineering	Dublin, Ohio/Hilliard Davidson	So/Fr.	197	6-1	DB	Nate Ebner	34	*
Civil Engineering	Tiro, Ohio/Buckeye Central	So/Fr.	191	5-10	Р	Derek Erwin	39	
Business Admin.	Huber Heights, Ohio/Wayne	Jr/So.	189	5-11	DB	Donnie Evege	30	
Undecided	Garfield Heights, Ohio/Garfield Heights	Fr/Fr.	235	6-5	DE	Melvin Fellows	91	*
Undecided	Painesville, Ohio/Painesville Harvey	Fr/Fr.	185	6-1	WR	Chris Fields	80	***
South Undecided	Grosse Pointe Farms, Mich./Grosse Pointe	Fr/Fr.	260	6-7	TE	Reid Fragel	88	
Family Resource Mgmt.	Detroit, Mich./St. Mary's	Sr/Sr.	194	6-0	DB	Aaron Gant***	8	S**
Psychology	Wooster, Ohio/Wooster	5th/Sr.	199	6-0	RB	Joe Gantz	33	
Undecided	North Canton, Ohio/Hoover	So/Fr.	240	6-1	RB	James Georgiades	37	
African-Amer.Studies	Euclid, Ohio/Euclid	Sr/Jr.	240	6-2	DL	Thaddeus Gibson**	90	
Undecided	Westerville, Ohio/Central	So/So.	230	5-8	RB	Onesiaum Glass	25	
Mgmt. & Industry	Villa Park, III./Montini	So/Fr.	280	6-5	DL	Garrett Goebel	53	
Undecided	Houston, Texas/Eisenhower	Fr/Fr.	180	6-3	QB	Kenny Guiton	13	
Undecided	Jeannette, Pa./Jeannette	Fr/Fr.	190	5-10	RB	Jordan Hall	29	
Undecided	Cleveland, Ohio/Glenville	Fr/Fr.	300	6-5	OL	Marcus Hall	79	
Engineering	Coldwater, Ohio/Coldwater	Fr/Fr.	175	5-11	WR	Tony Harlamert	85	
Undecided	Parama Heights, Ohio/Valley Forge	Fr/Fr.	205	5-11	LB	Jim Hastings	35	
Communication	Warren, Ohio/Harding	Jr/So.	193	5-10	RB	Dan Herron*	1	
Human Development	Suwanee, Ga./Peachtree Ridge	Jr/Jr.	287	6-6	DL	Cameron Heyward**	97	
Communication	Cleveland, Ohio/Glenville	Jr/Jr.	210	6-2	DB	Jermale Hines**	7	
Undecided	Coldwater, Ohio/Coldwater	Fr/Fr.	235	6-4	RB	Adam Homan	49	
Family Resource Mgmt.	Coldwater, Ohio/Coldwater	Sr/Jr.	229	6-0	LB	Ross Homan**	51	es
Business Admin.	Miami, Fla./Dr. Krop	So/Fr.	180	6-1	DB	Travis Howard	18	*
Marketing	Cincinnati, Ohio/St. Xavier	Sr/Jr.	204	6-2	LS	Patrick Howe	53	
9	Shelby, Ohio/Shelby	Sr/Jr.	183	5-11	WR	Garrett Hummel	89	
Operations Mamt.		- ,						
Operations Mgmt. Mechanical Engineering		5th/Sr.	243	6-1	DL	Tom Ingham*	57	
Operations Mgmt. Mechanical Engineering Undecided	Centerville, Ohio/Centerville Grand Ledge, Mich./Grand Ledge	5th/Sr. Fr/Fr.	243 180	6-1 5-10	DL WR	Tom Ingham* James Jackson	57 15	



No.	Name	Pos.	Ht.	Wg.	CI/Elg	Hometown/High School or J.C.	Major	No.	Name
19	Orhian Johnson	DB	6-2	178	So/Fr.	St. Petersburg, Fla./Boca Ciega	Health Professions	43	Nathan Williams*
73	Josh Kerr	OL	6-4	286	Sr/Jr.	Strongsville, Ohio/Strongsville	Sport & Leisure	44	Zach Boren
32	Storm Klein	LB	6-3	225	Fr/Fr.	Newark, Ohio/Licking Valley	Undecided	46	K.C. Christian
72	Dexter Larimore**	DL	6-2	300	Sr/Jr.	Merrillville, Ind./Merrillville	Finance	46	Grant Dziak
71	Corey Linsley	OL	6-4	275	Fr/Fr.	Youngstown, Ohio/Boardman	Undecided	48	Spencer Smith
59	Sam Longo	OL	6-6	280	Fr/Fr.	Spring Valley, Ohio/Bellbrook	Undecided	48	Jon Thoma**
62	Jon Lorenz	DL	6-1	265	Fr/Fr.	Dublin, Ohio/Bishop Watterson	Undecided	49	Adam Homan
56	George Makridis	LS	6-2	235	Fr/Fr.	Warren, Ohio/Warren G. Harding	Undecided	50	Mike Brewster*
57	Chris Malone	OL	6-1	268	Sr/Jr.	Gahanna, Ohio/Lincoln	Biology	51	Ross Homan**
41	Jermil Martin	RB	6-0	227	So/Fr.	Cleveland, Ohio/Glenville	Undecided	52	Gar Chappelear
95	Don Matheney	DL	6-0	307	Sr/Jr.	Lancaster, Ohio/Lancaster	Computer Science	53	Garrett Goebel
29	Chris Maxwell	DB	6-2	212	So/Fr.	Maineville, Ohio/Kings	Mechanical Engineering	53	Patrick Howe
96	Jake McQuaide*	LS	6-2	219	Sr/Jr.	Cincinnati, Ohio/Elder	Aeronautical Engineering	54	John Simon
74	Jack Mewhort	OL	6-7	290	Fr/Fr.	Toledo, Ohio/St. John's	Undecided	55	Andrew Miller*
55	Andrew Miller*	OL	6-7	295	Sr/Jr.	Washington, Pa./Trinity	Family Resource Mgmt.	55	Jonathan Newsome
26	Tyler Moeller**	LB	6-0	216	Sr/Jr.	Cincinnati, Ohio/Colerain	Family Resource Mgmt.	56	Dalton Britt
66	Andrew Moses*	OL	6-3	280	5th/Sr	Dublin, Ohio/Bishop Watterson	Political Science	56	George Makridis
55	Jonathan Newsome	DE	6-3	230	Fr/Fr.	Cleveland, Ohio/Glenville	Undecided	57	Tom Ingham*
15	Nate Oliver*	DB	6-0	215	Jr/So.	Cleveland, Ohio/St. Edward	Mgmt. & Industry	57	Chris Malone
16	Ross Oltorik	QB	6-2	210	So/Fr.	Cincinnati, Ohio/Moeller	Undecided	59	Sam Longo
25	Rocco Pentello	DB	6-0	194	Jr/So.	Westerville, Ohio/South	Physical Education	62	Jon Lorenz
20	Aaron Pettrey***	K	6-2	199	5th/Sr.	Raceland, Ky./Raceland-Worthington	Sport & Leisure	64	Jim Cordle***
8	DeVier Posey*	WR	6-3	205	So/So.	Cincinnati, Ohio/LaSalle	Mgmt. & Industry	65	Justin Boren
83	Dan Potokar	WR	6-0	180	Sr/Sr.	Grove City, Ohio/Grove City	Family Resource Mgmt.	66	Andrew Moses*
2	Terrelle Pryor*	QB	6-6	235	So/So.	Jeannette, Pa./Jeannette	Undecided	68	Evan Blankenship
32	Taylor Rice	DB	5-11	171	So/Fr.	Dublin, Ohio/Scioto	Undecided	70	Bryant Browning**
87	Chris Roark	WR	5-9	179	So/Fr.	Kettering, Ohio/Alter	Marketing	71	Corey Linsley
36	Brian Rolle**	LB	5-11	221	Jr/Jr.	Immokalee, Fla./Immokalee	Education	72	Dexter Larimore**
9	Rob Rose***	DL	6-5	285	Sr/Sr.	Cleveland, Ohio/Glenville	African-Amer. Studies	72	Scott Sika
21	Anderson Russell***	DB	6-0	205	5th/Sr.	Atlanta, Ga./Marist	Communication	73	Josh Kerr
6	Etienne Sabino*	LB	6-3	232	So/So.	North Miami Beach, Fla./Dr. Krop	Business Admin.	74	Jack Mewhort
3	Brandon Saine**	RB	6-1	217	Jr/Jr.	Piqua, Ohio/Piqua	Business Admin.	75	Mike Adams*
12	Dane Sanzenbacher**	WR	5-11	175	Jr/Jr.	Toledo, Ohio/Central Catholic	Business Admin.	76	J.B. Shugarts*
16	Ryan Schuck	WR	6-0	204	Sr/Jr.	Selinsgrove, Pa./Selinsgrove Area	Psychology	77	Connor Smith**
17	Grant Schwartz**	WR	6-0	194	Sr/Jr.	Dana Hills, Calif./Dana Hills	Communication	79	Marcus Hall
76	J.B. Shugarts*	OL	6-8	298	So/So.	Klein, Texas/Klein	Family Resource Mgmt.	80	Chris Fields
17	Justin Siems	QB	6-3	215	So/Fr.	Charlotte, N.C./Providence	Undecided	81	Ricky Crawford
72	Scott Sika	OL DT	6-2	280	Sr/Jr.	Strongsville, Ohio/Strongsville	Sport & Leisure		Nic DiLillo
54	John Simon	DT M/D	6-3	265	Fr/Fr.	Youngstown, Ohio/Cardinal Mooney	Undecided	82	Ray Small**
82	Ray Small**	WR	5-11	180	Sr/Sr.	Cleveland, Ohio/Glenville	Sociology	83	Joe Cech
77	Connor Smith**	OL TE	6-4	321	Sr/Jr.	Cincinnati, Ohio/Colerain	Family Resource Mgmt.	83	Dan Potokar
48	Spencer Smith	TE	6-2	225	Jr/So.	Cincinnati, Ohio/Colerain	Undecided	84	Doug Worthington**
91	Stewart Smith	DL	6-3	231	Fr/Fr.	New Albany, Ohio/Gahanna Lincoln	Undecided	85	Tony Harlamert
38	Austin Spitler***	LB	6-3	234	5th/Sr.	Bellbrook, Ohio/Bellbrook	Communication	86	Jake Ballard***
11	Jake Stoneburner Andrew Sweat*	TE	6-5	230	So/Fr.	Dublin, Ohio/Dublin Coffman	Mgmt. & Industry Business Admin.	87	Chris Roark
42	Jon Thoma**	LB P	6-2	220	So/So.	Washington, Pa./Trinity		87	Lawrence Wilson***
48	Lamaar Thomas*	WR	6-2 5-11	201 186	5th/Sr.	Alliance, Ohio/St. Thomas Aquinas	Communication Communication	88 89	Reid Fragel Garrett Hummel
7	Solomon Thomas*		6-5		So/So. Jr/So.	Ft. Washington, Md./Friendly West Chester, Ohio/Lakota West	Undecided		Thaddeus Gibson**
98 10	Devon Torrence*	DL DB	6-1	240 193	Jr/Jr.	Canton, Ohio/South	Textiles & Clothing	90 91	Melvin Fellows
5	Taurian Washington*	WR	6-2	179	Jr/Jr.	Orchard Lake, Mich. / St. Mary's	Communication	91	Stewart Smith
94	Keith Wells	DL	6-5	210	So/So.	Gainesville, Ga./Gainesville	Science & Technology	92	Todd Denlinger***
39	Jordan Whiting	LB	6-1	235	50/50. Fr/Fr.	Louisville, Ky./Trinity	Undecided	93	Adam Bellamy
24	Marcus Williams**	RB	5-10	202	5th/Sr.	Ironton, Ohio/Ironton	Health Sciences	93	Keith Wells
43	Nathan Williams*	DL	5-10 6-3	245	So/So.	Washington C.H., Ohio/Miami Trace	Undecided	95	Don Matheney
43 87	Lawrence Wilson***	DL	0-3 6-4	274	50/50. 5th/Sr.	Akron, Ohio/St. Vincent-St. Mary	Communication	96	Jake McQuaide*
23	Jamie Wood	DB	6-1	187	Fr/Fr.	Pickerington, Ohio/Pickerington Central	Undecided	97	Cameron Heyward**
84	Doug Worthington**	DL	6-6	276	5th/Sr.	Athol Springs, N.Y./St. Francis	Communication	98	Solomon Thomas*
	cates number of varsity let			2,0	5 ti ij 01.		oommaniou non		
mui	oatoo numbor or varoity to		-						



OHIO STATE DEPTH CHART AS OF OCTOBER 4

7.00			
DEFE	ENSE	≣	
DT	84 9 53	Doug Worthington** Rob Rose*** Garrett Goebel	6-5, 285, Sr.
DT	92 54	Todd Denlinger*** John Simon	
DE	90 43 98	Thaddeus Gibson** Nathan Williams* Solomon Thomas*	6-3, 245, So.
DE	97 87	Cameron Heyward** Lawrence Wilson***	6-6, 287, Jr. 6-4, 274, Sr.
WLB	51 42	Ross Homan** Andrew Sweat*	
SLB	38 6	Austin Spitler*** Etienne Sabino*	
MLB	36 32	Brian Rolle**Storm Klein	
FS	7 21	Jermale Hines** Anderson Russell***	
SS	4 19	Kurt Coleman*** Orhian Johnson	. , , .
СВ	10 13	Devon Torrence*	
СВ	5 18	Chimdi Chekwa** Travis Howard	,, -

OFFE	NSE		
QB	2 14	Terrelle Pryor*	
TB	1	Dan Herron* Brandon Saine**	
FB	44 49	Zach BorenAdam Homan	
WR	8 9	DeVier Posey*	
WR	12 82	Dane Sanzenbacher**	5-11, 175, Jr. 5-11, 180, Sr.
TE	86 11	Jake Ballard*** Jake Stoneburner	
RT	76 70	J.B. Shugarts* Bryant Browning**	
RG	70 66	Bryant Browning** Andrew Moses*	
С	50 66 74	Mike Brewster* Andrew Moses* Jack Mewhort	6-3, 280, Sr.
LG	65 55	Justin Boren Andrew Miller*	
LT	75 55	Mike Adams*	
SPEC	IALI	STS	
PK	20 12	Aaron Pettrey*** Devin Barclay	
P	48 17	Jon Thoma* Ben Buchanan	
LS	96 53	Jake McQuaide* Patrick Howe	
Н	48 12	Jon Thoma* Dane Sanzenbacher**	
PR	82 12 8	Ray Small** Dane Sanzenbacher** DeVier Posey*	5-11, 175, Jr.
KR	7 3 1	Lamaar Thomas* Brandon Saine** Dan Herron*	6-1, 217, Jr.

TOP 25 POLLS

ASSOCIATED PRESS							
Rk.	Team (1st votes)	Rcd.	Points	Prv.			
1.	Florida (54)	4-0	1486	1			
2.	Texas (1)	4-0	1416	2			
3.	Alabama (5)	5-0	1404	3			
4.	LSU	5-0	1290	4			
5.	Virginia Tech	4-1	1200	6			
6.	Boise State	5-0	1185	5			
7.	USC	4-1	1108	7			
8.	Cincinnati	5-0	1004	10			
9.	OHIO STATE	4-1	994	9			
10.	TCU	4-0	940	11			
11.	Miami (FL)	3-1	931	17			
12.	lowa	5-0	823	13			
13.	Oregon	4-1	676	16			
14.	Penn State	4-1	564	15			
15.	Oklahoma State	3-1	563	14			
16.	Kansas	4-0	513	18			
17.	Auburn	5-0	428	NR			
18.	Brigham Young	4-1	403	20			
19.	Oklahoma	2-2	370	8			
20.	Mississippi	3-1	357	21			
21.	Nebraska	3-1	333	23			
22.	Georgia Tech	4-1	311	25			
23.	South Florida	5-0	238	NR			
24.	Missouri	4-0	215	NR			
25.	South Carolina	4-1	200	NR			
Other	rs receiving votes:	Wisconsin 157	Houston	142 Ger			

ACCOCIATED DDECC

Others receiving votes: **Wisconsin 157**, Houston 142, Georgia 115, Stanford 50, Utah 31, **Michigan 25**, Boston College 12, Notre Dame 9, Pittsburgh 3, Arizona 2, West Virginia 2.

2009 opponents in Bold

COACHES POLL								
Rk.	Team (1st votes)	Rcd.	Points	Prv.				
1.	Florida (57)	4-0	1473	1				
2.	Texas (1)	4-0	1408	2				
3.	Alabama (1)	5-0	1366	3				
4.	LSU	5-0	1273	4				
5.	Virginia Tech	4-1	1141	6				
6.	Boise State	5-0	1133	5				
7.	USC	4-1	1123	7				
8.	OHIO STATE	4-1	1072	9				
9.	TCU	4-0	965	10				
10.	Cincinnati	5-0	937	11				
11.	Miami (FL)	3-1	750	21				
12.	Penn State	4-1	713	13				
13.	Oklahoma State	3-1	702	12				
14.	lowa	5-0	655	17				
15.	Kansas	4-0	616	16				
16.	Mississippi	3-1	460	18				
17.	Oregon	4-1	433	25				
18.	Missouri	4-0	386	23				
19.	Auburn	5-0	369	NR				
20.	Brigham Young	4-1	353	21				
21.	Oklahoma	2-2	346	8				
22.	Nebraska	3-1	329	24				
23.	U	4-1	278	NR				
24.	South Florida	5-0	220	NR				
25.	Wisconsin	5-0	156	NR				

Others receiving votes: Georgia 148, South Carolina 128, Notre Dame 57, Houston 52, Stanford 43, **Michigan 33**, Utah 31, Boston College 15, Pittsburgh 6, Arizona 2, Arkansas 1, West Virginia 1, Central Michigan 1.

2009 opponents in Bold

	HARRIS POLL							
Rk.	Team (1st votes)	Rcd.	Points	Prv.				
1.	Florida (97)	4-0	2818	1				
2.	Texas (12)	4-0	2705	2				
3.	Alabama (5)	5-0	2665	3				
4.	LSU	5-0	2469	4				
5.	Boise State	5-0	2245	5				
6.	Virginia Tech	4-1	2187	6				
7.	USC	4-1	2173	7				
8.	OHIO STATE	4-1	1980	8				
9.	Cincinnati	5-0	1866	10				
10.	TCU	4-0	1773	11				
11.	lowa	5-0	1492	14				
12.	Miami (FL)	3-1	1471	22				
13.	Penn State	4-1	1316	12				
14.	Oklahoma State	3-1	1157	15				
15.	Oregon	4-1	1067	23				
16.	Kansas	4-0	1065	16				
17.	Brigham Young	4-1	847	19				
18.	Mississippi	3-1	822	18				
19.	Auburn	5-0	801	NR				
20.	Oklahoma	2-2	695	9				
21.	Nebraska	3-1	509	24				
22.	Georgia Tech	4-1	505	NR				
23.	Missouri	4-0	476	25				
24.	South Florida	5-0	442	NR				
25.	Wisconsin	5-0	362	NR				

Others receiving votes: Houston 239, Georgia 221, South Carolina 211, Notre Dame 126, Stanford 101, **Michigan 85**, Utah 63, California 28, Pittsburgh 25, West Virginia 16, Boston College 15, Arizona 10, Rutgers 1, Texas Tech 1.

2009 opponents in Bold

PRONUNCIATION GUIDE

LAST NAMES	
Amos	A-mose
Bauserman	BOZ-ur-man
Bellamy	bell-a-mee
Chekwa	CHECK-wah
Cordle	CORD-dull
DeLande	de-LAND-dee
Denlinger	DEN-ling-gur
DiLillo	dee-LILL-oh
Domicone	DOM-ih-cone
Evege	EVV-edge
Fickell	
Fragel	FRAY-gul
Gantz	rhymes with pants
Goebel	
Guiton	
Hazell	
Heacock	,
Homan	
Larimore	
Mewhort	,
Moeller	
Pentello	
Pettrey	
Posey	
Potokar	
Rolle	
Sabino	
Saine	
Sanzenbacher	
Shugarts	
Sika	
Simon	
Slagle	
Spitler	· ·
Sweat	
Thoma	TOE-mah

FIRST NAMES

Chimdi (Chekwa)	CHIM-dee
Duron (Carter)	durr-RON
Jaamal (Berry)	juh-MALL
Jermale (Hines)	jur-mail
Orhian (Johnson)	orr-REE-un
Taver (Johnson)	TAY-vur
Jermil (Martin)	jur-meel
DeVier (Posey)	de-VEER
Terrelle (Pryor)	tur-RELL
Etienne (Sabino)	eighty-yen
Devon (Torrence)	de-VON
Taurian (Washington)	TORE-ree-an

ROSTER BREAKDOWN:

5th year seniors:	13
4th year seniors:	7
Juniors:	
Sophomores:	22
Redshirt freshmen:	
True freshmen:	28
Total:	116
Upperclassmen:	
Underclassmen:	

BUCKEYES IN THE NFL

NFC

Arizona Cardinals — Chris Wells
Atlanta Falcons — Michael Jenkins
Carolina Panthers — Na'il Diggs, Chris Gamble
Chicago Bears — Orlando Pace
Dallas Cowboys — Bobby Carpenter
Detroit Lions — Antonio Smith
Green Bay Packers — A.J. Hawk, Ryan Pickett
Minnesota Vikings — Antonie Winfield
New Orleans Saints — Malcolm Jenkins, Will Smith
San Francisco 49ers — Nate Clements
Seattle Seahawks — Rob Sims, Kevin Houser
St. Louis Rams — Larry Grant, James Laurinaitis
Tampa Bay Buccaneers — Will Allen, Mike Nugent

AFC

Baltimore Ravens — Troy Smith
Buffalo Bills — Dante Whitner, Ashton Youboty
Cleveland Browns — Brian Robiskie
Denver Broncos - Kenny Peterson
Indianapolis Colts — Anthony Gonzalez, Roy Hall
Kansas City Chiefs — Mike Vrabel,
Donald Washington
Miami Dolphins — Ted Ginn Jr., Brian Hartline
New England Patriots — Joey Galloway,

Shawn Springs New York Jets – Vern Gholston, Nick Mangold, Ben Hartsock

Oakland Raiders — Jay Richardson Pittsburgh Steelers — Santonio Holmes Tennessee Titans — Doug Datish, Donnie Nickey

As of 10/4/09



OHIO STADIUM • "THE HORSESHOE"



Ohio Stadium, home to Ohio State football since 1922, recently underwent upgrades for the upcoming 2009 season. This year "The Horseshoe" will present fans with new signage displays and scoreboards in the north endzone and on the east and west fascias of the stadium's C-Deck.

For the first time in the stadium's history, the scoreboard in the north endzone offers fans a video screen. At 17-feet-by-44-feet, the LED board offers fans replays and other game-day features typically only seen on the video board in the south endzone.

The ribbon boards on the east and west side have been replaced and expanded to reach endzone-to-endzone and feature an improved LED display.

In addition to the new boards, tribute signage for Ohio State's seven national championship teams (1942, '54, '57, '61, '68, '70, 2002) is on display near the new scoreboard in the north endzone, accenting the seven currently retired Ohio State jersey numbers of Chic Harley (17), Les Horvath (22), Eddie George (27), Vic Janowicz (31), Howard "Hopalong" Cassady (40), Bill Willis (99) and Archie Griffin (45) also displayed on the north end.

As a result of the expanded ribbon boards, the Woody Hayes tribute signage has been moved to the SE corner of the C-Deck. All three signage areas are backlit for more prominent display during primetime telecasts.

STADIUM FACTS

OIMBI	5111 171010
	1922
Architect	Howard Dwight Smith
	\$1.3 million
First Game	Ohio Wesleyan, Oct. 7, 1922
Dedication Game	Michigan, Oct. 21, 1922
Original Capacity	66,210
Present Capacity	102,329
Largest Crowd	106,033 (USC, Sept. 12, 2009)
	1970
	1990
Renovation	1999-2001
Re-dedication	Akron, 2001
Stadium Circumference	2,892 sq. ft.
Stadium Length	919 feet
Stadium Width	679 feet
Stadium Acreage	14.5 acres
	136 feet
	rom field183 feet
Seats in "A" Deck	27,192
	8,318
	10,718
	30,878
	2,459
	ites1,062
	17.248

TOP FBS STADIUMS (TOTAL WINS)

Rk.	School	Stadium	Opened	Wins
1.	Ga Tech	Bobby Dodd Stadium	1913	432
2.	Tennessee	Neyland Stadium	1921	423
3.	USC	Memorial Coliseum	1923	404
4.	Ohio State	Ohio Stadium	1922	387
5.	Michigan	Michigan Stadium	1927	379

LARGEST OHIO STADIUM CROWDS

	Attendance	Date	Opponent
1.	106,033	9-12-09	USC
2.	105,711	10-25-08	Penn State
3.	105,708	11-18-06	Michigan
4.	105,565	9-10-05	Texas
5.	105,539	11-23-02	Michigan
6.	105,456	11-20-04	Michigan
7.	105,453	11-10-07	Illinois
8.	105,449	11-3-07	Wisconsin
9.	105,443	10-28-06	Minnesota
10.	105,378	10-11-08	Purdue

LARGEST HOME OPENER OHIO STADIUM CROWDS

OING OIMBIGIN GROVEDO		_	
	Attendance	Opponent	Date
1.	105,092	Navy	9-5-09
2.	105,078	Washington	8-30-03
3.	105,038	Youngstown State	9-1-07
4.	105,011	Youngstown State	8-30-08
5.	104,695	Miami (OH)	9-3-05
6.	104,604	Cincinnati	9-4-04
7.	103,896	Northern Illinois	9-2-06
8.	102,602	Akron	9-8-01
9.	100,037	Texas Tech	8-24-02

Tressel Family | 500 Coaching Wins!

Only the second father-sons combination in NCAA history to reach this milestone; Bobby, Tommy and Terry Bowden have 589 wins to date



LEE TRESSEL

Baldwin-Wallace, 1958-80

Hamline, 1978-2000 Record: 124-102-2

- Record: 155-52-6
- Win No. 1: Baldwin-Wallace 50, at New Haven Teachers 22 (9-27-58)
- Win No. 100: Baldwin-Wallace 35, at Heidelberg 14 (10-19-74)

FRESSEL FAMILY WINS

- Win No. 1: Lee Tressel; Baldwin-Wallace 50, at New Haven Teachers College 22 (9-27-58)
- Win No. 100: Lee Tressel; Baldwin-Wallace 35, at Heidelberg 14 (10-19-74)
- Win No. 200: Jim Tressel; Youngstown State 30, Tennessee Tech 6 (10-11-86)
- Win No. 300: Dick Tressel; Hamline 33, Carleton 31 (9-18-93)
- Win No. 400: Jim Tressel; Youngstown State 28, at Villanova 21 (12-13-99)
- Win No. 500: Jim Tressel; Ohio State 30, Illinois 0

Lee Tressel won one national title (′78) and had two unbeaten seasons (1961 – 9-0-0: 1978 – 11-0-1)

Dick Tressel had one unbeaten season (1984 – 9-0-1)

Jim Tressel has won five national titles ('91, '93, '94, 97, '02) and had two unbeaten seasons (1994 – 14-0-1: 2002 – 14-0) Note: Lee Tressel and Jim Tressel are the only father-son combination to ever win national championships.



• Win No. 200: Ohio State 33, at Washington 14

• Win No. 100: Youngstown State 31, at Indiana

State 0 (10-4-97)

Win No. 1: Youngstown State 30, Tennessee

 Win No. 100: Hamline 26, at Gustavus 7 (11-5-94) Win No. 1: Hamline 41, UW-Superior 25 (9-2-78)

Tech 6 (10-11-86)

Youngstown State, 1986-2000 Ohio State, 2001-present Record: 221-77-2









2009 OHIO STATE PLAYER

NAVY (SEPT. 5) Special Units POW		
Special Units POW	NAVY (SEPT 5)	
Offensive POW		
Defensive POW		
Offensive Lineman POW		
Defensive Attack Force POW		
Hit of the Week Scout Team Special Units POW Joe Gantz Offensive POW: Z. Boren, Christian, DeLande, Gantz, Georgiades, Malone, Pentello, Schuck, Sika, S. Smith Defensive POW Tony Jackson USC (SEPT. 12) Special Units POW Jon Thoma Offensive POW none Defensive POW none Defensive POW none Defensive Attack Force POW Cameron Heyward Hit of the Week Dan Herron Scout Team Special Units POW Spencer Smith VS. TOLEDO (SEPT. 19) Special Units POW Dane Sanzenbacher Defensive POW Dane Sanzenbacher Defensive POW Dane Sanzenbacher Defensive POW Bryant Browning Defensive Attack Force POW Cameron Heyward Hit of the Week none Scout Team Special Units POW Dane Sanzenbacher Defensive POW Bryant Browning Defensive Attack Force POW Cameron Heyward Hit of the Week none Scout Team Special Units POW Tony Harlamert Offensive POW Chris Fields Defensive POW Dane Herron/Brandon Saine Defensive POW Jake Ballard Defensive Lineman POW Jake Ballard Defensive POW Jake Balla	Offensive Lineman POW Justin Box	ren
Scout Team Special Units POW	Defensive Attack Force POW Brian Ro	olle
Scout Team Special Units POW		
Special Units POW Joe Gantz Offensive POW: Z. Boren, Christian, DeLande, Gantz, Georgiades, Malone, Pentello, Schuck, Sika, S. Smith Defensive POW Tony Jackson USC (SEPT. 12) Special Units POW Devon Torrence Offensive POW Devon Torrence Offensive POW Devon Torrence Offensive POW Devon Torrence Offensive Attack Force POW Cameron Heyward Hit of the Week Dan Herron Scout Team Special Units POW Mike Adams Defensive POW Mike Adams Defensive POW Ben Buchanan Offensive POW Ben Buchanan Offensive POW Ben Buchanan Offensive POW Bryant Browning Defensive Attack Force POW Cameron Heyward Hit of the Week Dan Ben Buchanan Offensive POW Bryant Browning Defensive Attack Force POW Cameron Heyward Hit of the Week none Scout Team Special Units POW Bryant Browning Defensive POW Dand Sanzenbacher Offensive POW Dand Sanzenbacher Offensive POW Dand Sanzenbacher Defensive POW Dand Whiting ILLINOIS (SEPT. 26) Special Units POW Tony Harlamert Offensive POW Dand Herron/Brandon Saine Defensive POW Dan Herron/Brandon Saine Defensive Attack Force POW Jake Ballard Defensive Lineman POW Jake Ballard Defensive Attack Force POW Jermale Hines Hit of the Week none Scout Team Special Units POW James Georgiades Offensive POW Jermil Martin Defensive POW Jermil Martin Defensive POW Adam Bellamy AT INDIANA (OCT. 3) Special Units POW Bryant Browning Defensive Attack Force POW Bryant Browning Defensive POW Bryant Browning Defensive POW James Georgiades Offensive POW James Georgiades Offensive POW James Georgiades Defensive POW James Georgiades Offensive POW James Georgiades Defensive POW James Georgiades Defensive POW James Georgiades Offensive POW James Georgiades Defensive POW James Georgia		• 0.
Offensive POW: Z. Boren, Christian, DeLande, Gantz, Georgiades, Malone, Pentello, Schuck, Sika, S. Smith Defensive POW		-+-
Georgiades, Malone, Pentello, Schuck, Sika, S. Smith Defensive POW		
USC (SEPT. 12) Special Units POW		
Special Units POW none Defensive POW none Defensive POW none Defensive Lineman POW none Defensive Attack Force POW Cameron Heyward Hit of the Week Dan Herron Scout Team Special Units POW Mike Adams Defensive POW Spencer Smith VS. TOLEDO (SEPT. 19) Special Units POW Dane Sanzenbacher Defensive POW Dane Sanzenbacher Defensive POW Ben Buchanan Offensive POW Bryant Browning Defensive Attack Force POW Cameron Heyward Hit of the Week none Scout Team Special Units POW Tony Harlamert Offensive POW Tony Harlamert Offensive POW Jordan Whiting ILLINOIS (SEPT. 26) Special Units POW Dane Herron/Brandon Saine Defensive POW Jake Ballard Defensive Lineman POW Jake Ballard Defensive Lineman POW Jake Ballard Defensive Attack Force POW Jermal Hines Hit of the Week none Scout Team Special Units POW James Georgiades Offensive POW Jermil Martin Defensive POW Jermil Martin Defensive POW Bryant Browning Defensive POW Anderson Russell Offensive Lineman POW Bryant Browning Defensive POW Anderson Russell Offensive Lineman POW Bryant Browning Defensive Attack Force POW Austin Spitler Hit of the Week TBA Scout Team Special Units POW James Georgiades Defensive POW Ja		
Special Units POW	Defensive POW Tony Jacks	on
Special Units POW		
Special Units POW	LICC (CEDT 12)	
Offensive POW	030 (SEP I. 12)	
Defensive POW		
Offensive Lineman POW	Offensive POWno	ne
Defensive Attack Force POW Cameron Heyward Hit of the Week	Defensive POWDevon Torrer	nce
Hit of the Week	Offensive Lineman POWno	ne
Hit of the Week	Defensive Attack Force POW Cameron Heywa	ard
Scout Team Special Units POW	Hit of the Week	ron
Special Units POW		
Offensive POW Spencer Smith VS. TOLEDO (SEPT. 19) Special Units POW Ben Buchanan Offensive POW Baryant Browning Defensive Attack Force POW Cameron Heyward Hit of the Week none Scout Team Special Units POW Dan Herron/Brandon Saine Defensive Attack Force POW Jermale Hines Hit of the Week none Scout Team Special Units POW James Georgiades Offensive POW Dan Herron/Brandon Saine Defensive Attack Force POW Jermale Hines Hit of the Week none Scout Team Special Units POW James Georgiades Offensive POW Dan Herron/Brandon Saine Defensive POW Adam Bellamy AT INDIANA (OCT. 3) Special Units POW Brandon Saine Defensive POW Anderson Russell Offensive POW Brandon Saine Defensive POW Anderson Russell Offensive Lineman POW Bryant Browning Defensive Attack Force POW Austin Spitler Hit of the Week TBA Scout Team Special Units POW James Georgiades Defensive POW James Georgiades		ner
VS. TOLEDO (SEPT. 19) Special Units POW Ben Buchanan Offensive POW Ross Homan Offensive POW Bryant Browning Defensive Attack Force POW Cameron Heyward Hit of the Week none Scout Team Special Units POW Dane Sanzenbacher Offensive POW Cameron Heyward Hit of the Week None Scout Team Special Units POW Chris Fields Defensive POW Dan Herron/Brandon Saine Defensive POW Dan Herron/Brandon Saine Defensive POW Dan Herron/Brandon Saine Defensive Attack Force POW Jermale Hines Hit of the Week None Scout Team Special Units POW Adam Bellard Defensive Attack Force POW Jermale Hines Hit of the Week None Scout Team Special Units POW Adam Bellamy AT INDIANA (OCT. 3) Special Units POW Adam Bellamy Adam Bellamy At Indiana (Offensive Pow Adam Bellamy Defensive Pow Adam Bellamy Defensive Pow Anderson Russell Offensive Pow Anderson Russell Offensive Lineman POW Anderson Russell Offensive Lineman POW Anderson Russell Offensive Pow Anders		
VS. TOLEDO (SEPT. 19) Special Units POW		
Special Units POW	Determine FOW Spencer Sm	ntn
Special Units POW		
Special Units POW	VS. TOLEDO (SEPT. 19)	
Offensive POW		nan
Defensive POW		
Offensive Lineman POW		
Defensive Attack Force POW Cameron Heyward Hit of the Week		
Hit of the Week	Offensive Lineman POWBryant Brown	ing
Scout Team Special Units POW		
Special Units POW		ne
Offensive POW		
ILLINOIS (SEPT. 26) Special Units POW	Special Units POW Tony Harlam	ert
ILLINOIS (SEPT. 26) Special Units POW	Offensive POWChris Fie	lds
Special Units POW	Defensive POWJordan Whit	ing
Special Units POW		
Special Units POW	The second secon	-
Offensive POW		
Defensive POW	ILLINOIS (SEPT. 26)	
Offensive Lineman POW	ILLINOIS (SEPT. 26) Special Units POWAaron Petti	rey
Defensive Attack Force POW	ILLINOIS (SEPT. 26) Special Units POWAaron Petti	rey
Defensive Attack Force POW	ILLINOIS (SEPT. 26) Special Units POWAaron Petti Offensive POWDan Herron/Brandon Sa	ine
Hit of the Week	ILLINOIS (SEPT. 26) Special Units POW	ine ton
Scout Team Special Units POW James Georgiades Offensive POW Jermil Martin Defensive POW Adam Bellamy AT INDIANA (OCT. 3) Special Units POW Jon Thoma Offensive POW Brandon Saine Defensive POW Anderson Russell Offensive Lineman POW Bryant Browning Defensive Attack Force POW Austin Spitler Hit of the Week TBA Scout Team Special Units POW Bryant Browning Defensive POW Dames Georgiades Defensive POW James Georgiades Defensive POW Jamie Wood WISCONSIN (OCT. 10) Special Units POW Offensive POW Defensive POW Service POW Defensive POW Defensive POW Service POW Defensive POW Service POW Defensive POW Service POW Servic	ILLINOIS (SEPT. 26) Special Units POW	ine ton ard
Special Units POW James Georgiades Offensive POW Jermil Martin Defensive POW Adam Bellamy AT INDIANA (OCT. 3) Special Units POW Jon Thoma Offensive POW Brandon Saine Defensive POW Anderson Russell Offensive Lineman POW Bryant Browning Defensive Attack Force POW Austin Spitler Hit of the Week TBA Scout Team Special Units POW Ryan Schuck Offensive POW James Georgiades Defensive POW Jamie Wood WISCONSIN (OCT. 10) Special Units POW Offensive POW Defensive POW Defensive POW Offensive POW Special Units POW Offensive POW Special Units POW Offensive POW Special Units POW Offensive POW Special Units POW Special Units POW Offensive POW Special Units POW Special Units POW Offensive POW Special Units POW Special Unit	ILLINOIS (SEPT. 26) Special Units POW	ine ton ard nes
Offensive POW	ILLINOIS (SEPT. 26) Special Units POW	ine ton ard nes
AT INDIANA (OCT. 3) Special Units POW Jon Thoma Offensive POW Brandon Saine Defensive POW Anderson Russell Offensive Lineman POW Austin Spitler Hit of the Week TBA Scout Team Special Units POW James Georgiades Defensive POW James Georgiades Defensive POW Thomas Georgiades Defensive POW Georgiades Defensive POW Defensive POW The Management of the Week Scout Team Special Units POW Georgiades Defensive POW Defensive POW The Management of the Week Scout Team Special Units POW Georgiades Defensive Attack Force POW Hit of the Week Scout Team Special Units POW Offensive POW Offensive POW Georgiades Defensive Attack Force POW Hit of the Week Scout Team Special Units POW Offensive POW	ILLINOIS (SEPT. 26) Special Units POW	ine ton ard nes
AT INDIANA (OCT. 3) Special Units POW	ILLINOIS (SEPT. 26) Special Units POW	ine ton ard nes one
Special Units POW	ILLINOIS (SEPT. 26) Special Units POW	ine ton ard nes one des
Special Units POW	ILLINOIS (SEPT. 26) Special Units POW	ine ton ard nes one des
Special Units POW	ILLINOIS (SEPT. 26) Special Units POW	ine ton ard nes one des
Offensive POW	ILLINOIS (SEPT. 26) Special Units POW	ine ton ard nes one des
Defensive POW	ILLINOIS (SEPT. 26) Special Units POW	ine ton ard nes one des rtin my
Offensive Lineman POW	ILLINOIS (SEPT. 26) Special Units POW	ine ton ard nes one des rtin my
Defensive Attack Force POW	ILLINOIS (SEPT. 26) Special Units POW	ine ton ard nes one des rtin my
Hit of the Week	ILLINOIS (SEPT. 26) Special Units POW	ine ton ard nes one des rtin my
Scout Team Special Units POW	ILLINOIS (SEPT. 26) Special Units POW	ine ton ard nes one des rtin my
Special Units POW	ILLINOIS (SEPT. 26) Special Units POW	ine ton ard nes one des rtin my
Offensive POW	ILLINOIS (SEPT. 26) Special Units POW	ine ton ard nes one des rtin my
Offensive POW	ILLINOIS (SEPT. 26) Special Units POW	ine ton ard nes one des rtin my ma iine sell iing tler BA
Defensive POW	ILLINOIS (SEPT. 26) Special Units POW	ine ton ard nes one des rtin my ma iine sell iing tler BA
WISCONSIN (OCT. 10) Special Units POW Offensive POW Defensive POW Offensive Lineman POW Defensive Attack Force POW Hit of the Week Scout Team Special Units POW Offensive POW	ILLINOIS (SEPT. 26) Special Units POW	ine ton ard nes one des rtin my
Special Units POW Offensive POW Defensive POW Offensive Lineman POW Defensive Attack Force POW Hit of the Week Scout Team Special Units POW Offensive POW	ILLINOIS (SEPT. 26) Special Units POW	ine ton ard nes one des rtin my ma ine sell ing tler BA uck
Special Units POW Offensive POW Defensive POW Offensive Lineman POW Defensive Attack Force POW Hit of the Week Scout Team Special Units POW Offensive POW	ILLINOIS (SEPT. 26) Special Units POW	ine ton ard nes one des rtin my ma ine sell ing tler BA uck
Offensive POW Defensive POW Offensive Lineman POW Defensive Attack Force POW Hit of the Week Scout Team Special Units POW Offensive POW	ILLINOIS (SEPT. 26) Special Units POW	ine ton ard nes one des rtin my ma ine sell ing tler BA uck
Defensive POW	ILLINOIS (SEPT. 26) Special Units POW	ine ton ard hes one des rtin my
Offensive Lineman POW Defensive Attack Force POW Hit of the Week Scout Team Special Units POW Offensive POW	ILLINOIS (SEPT. 26) Special Units POW	ine ton ard hes one des tin my ma ine ling ther BA uck des ood
Defensive Attack Force POW	ILLINOIS (SEPT. 26) Special Units POW	ine ton ard hes one des tin my ma ine ling ther BA uck des ood
Defensive Attack Force POW	ILLINOIS (SEPT. 26) Special Units POW	ine ton ard hes one describing the sell ing ther BA described desc
Hit of the Week	ILLINOIS (SEPT. 26) Special Units POW	ine ton ard hes one des tin my ma ine sell til til til til til til til til til t
Scout Team Special Units POW Offensive POW	ILLINOIS (SEPT. 26) Special Units POW	ine ton ard hes one des tin my ma ine sell til til til til til til til til til t
Special Units POW	ILLINOIS (SEPT. 26) Special Units POW	ma ine sell ing tler BA
Offensive POW	ILLINOIS (SEPT. 26) Special Units POW	ma ine sell ing tler BA
	ILLINOIS (SEPT. 26) Special Units POW	ma ine sell ing tler BA uck des
Defensive POVV	ILLINOIS (SEPT. 26) Special Units POW	ma ine sell ing the sell ing th
	ILLINOIS (SEPT. 26) Special Units POW	ma des
	ILLINOIS (SEPT. 26) Special Units POW	ma des

RS OF THE WEEK
AT PURDUE (OCT. 17)
Special Units POW
Defensive POW
Offensive Lineman POW
Defensive Attack Force POW
Hit of the Week
Special Units POW
Offensive POW
Defensive POW
MINNESOTA (OCT. 24) Special Units POW
Offensive POW
Defensive POW
Offensive Lineman POW Defensive Attack Force POW
Hit of the Week
Scout Team
Special Units POW
Offensive POW
Defensive POW
NEW MEXICO STATE (OCT. 31)
Special Units POW Offensive POW
Defensive POW
Offensive Lineman POW
Defensive Attack Force POW
Hit of the Week
Special Units POW
Offensive POW
Defensive POW
AT PENN STATE (NOV. 7)
Special Units POW
Offensive POW
Defensive POW Offensive Lineman POW
Defensive Attack Force POW
Hit of the Week
Scout Team
Special Units POW
Defensive POW
IOWA (NOV. 14)
Special Units POW
Defensive POW
Offensive Lineman POW
Defensive Attack Force POW
Hit of the Week
Scout Team Special Units POW
Offensive POW
Defensive POW
AT MICHIGAN (NOV. 21)
Special Units POW
Offensive POW
Defensive POW
Offensive Lineman POW Defensive Attack Force POW
Hit of the Week

Scout Team

Special Units POW Offensive POW Defensive POW.....

2009 BUCKEYE BIG PLAYS (22) (20+ yards)

• • •	43, Pryor (Tol)
	31, Saine (Tol)
	30, Saine (Ind)
	23, Pryor (IIIi)
	22, Saine (Ind)
	76/TD, Sanzenbacher from Pryor (Tol
	56, Sanzenbacher from Pryor (USC
	38, Sanzenbacher from Pryor (Navy
	34, Posey from Pryor (USC
	28, Small from Pryor (Tol
	23/TD, Posey from Pryor (Ind
	23, Sanzenbacher from Pryor (Tol
	20, Saine from Pryor (USC
	20, Saine from Pryor (Ind
	20, danie from riyor (ind
Returns (8)	49, Saine KR (Navy
	32, L Thomas KR (Tol)
	29, L Thomas KR (Navy
	29, E Thomas KR (USC
	24, Posey KR (USC
	20, L Thomas KR (IIIi
Onnonent Totals:	24
	29, Johnson (USC
	85, Curry from Dobbs (Navy
	51, Galippo INT (USC)
	43, Fisher KR (Ind)

NCAA RANKINGS

NCAA Rank	Category
8	Scoring Defense (11.80)
9	Total Defense (252.60)
10	Rushing Defense (83.40)
15Pass	Efficiency Defense (97.52)
21	Pass Defense (169.20)
21	Kickoff Returns (26.15)
	Net Punting (38.28)
	Turnover Margin (+0.80)
	Sacks Allowed (1.20)
33	Sacks (2.40)
35	Rushing Offense (188.60)
	Scoring Offense (29.40)
	Pass Efficiency (131.90)
68	Total Offense (369.20)
	Passing Offense (180.60)
98	Punt Returns (4.64)
Individuals in Top 50	
	Field Goals (2.0)
	Scoring (9.0)

50. Terrelle Pryor Total Offense (230.4)



LAST TIME...

TEAM	
Scored 80 points	
Scored 70 points	
Scored 60 points	63, at Pitt, 9-18-93
•	58, vs Northwestern, 9-22-07
4 Straight 40+ games	at Indiana (41), 10-22-05, at Minn. (45), 10-29-05
B 1 16 500	Illinois (40), 11-5-05 and Northwestern (48), 11-12-05
	517, Illinois, 11-2-74, at Illinois, 10-13-62
•	
'	
•	315, vs. Northern Illinois, 9-2-06
	vs. Indiana (T. Smith 4, Ginn Jr. 1), 10-21-06
	R-247, P-275, vs. Toledo, 9-19-09
•	
Had 500-599 yards in total offense	522 (R-247, P-275), vs. Toledo, 9-19-09
Scored on first offensive play	at Penn State, 10-27-00,
	Mike Jenkins, 66-yard TD pass from Steve Bellisari
Won game on final offensive play	vs. Marshall, 9-11-04
	(Mike Nugent, FG 55, 0:00)
	at Indiana, 10-3-09
* * * * * * * * * * * * * * * * * * * *	vs. Akron, 9-8-07
	vs. Purdue, 11-10-01
	at Michigan State (2 INT/3 FUM), 10-18-08
	at Michigan State, 10-18-08 at Michigan State (2 FR), 10-18-08
necorded two defersive TDS	Thaddeus Gibson (69 yds.), Jermale Hines (48 yds.)
Recorded four defensive TDs	vs. Fresno St. (2 FMB/2 INT rets.), 9-2-00
	Illinois, 9-26-09
·	Ohio, 9-6-08
·	Youngstown State, 8-30-08
	Illinois, 9-26-09
Zero Sacks Allowed (back-to-back gms.)2004 vs. Michigan, Oklahoma State
Recorded a Shutout	Illinois (30-0), 9-26-09
	at Purdue, 10-6-07 (17 att./4 yds.)
	vs. Northwestern, 9-22-07 (33 att./0 yds.)
,	vs. Kent St. (51 pts./47 plays), 9-7-02
	3 TD at Michigan State, 10-18-08
•	
•	
,	
riayed a 1-overtime dame	L, 35-27 at Northwestern, 10-2-04
INDIVIDUAL	
Rushed for 300+ yards	Eddie George (314, 36 att), Illinois, 11-11-95
Rushed for 200-299 yds	
Rushed for 100-199 yds	Brandon Saine (113/17a) at Indiana, 10-3-09
Rushed for 100 yards in a quarter	Chris Wells, at Michigan (3rdQ), 11-17-07
	(125 yards, 5 attempts)
	Keith Byars, Illinois, 11-2-84
	Eddie George, Iowa, 10-28-95
	elle Pryor (QB) 110, 13 att.; Chris Wells (TB) 143, 24 att.)
	at Northwestern, 11-4-89
	tt; Scottie Graham 102, 17 att; Carlos Snow 100, 17 att)
	ame gamevs. Toledo, 9-19-09
	10 rush, 12 atts.; Dane Sanzenbacher: 126 yds., 5 rec.)
	. Terrelle Pryor (110 rush, 262 pass) vs. Toledo, 9-19-09
	rrelle Pryor 372 (110 rush, 262 pass) vs. Toledo, 9-19-09
400+yards total offense	Troy Smith 408 (66 rush, 342 pass), vs. ND (1/2/06)
	Ted Ginn (1 Rush, 1 PR, 1 Rec.) vs. MSU, 11-6-04
Passed for 400-499 yards	Art Schlitcher (458), Florida State, 10-3-81

Passed for 300-399 yards	Troy Smith (316), vs. Michigan, 11-18-06
Passed for 5 TDs	Bobby Hoying, at Pitt, 9-23-95
Passed for 4 TDs	Terrelle Pryor vs. Troy, 9-20-08
Passed for 3 TDs	Terrelle Pryor at Indiana, 10-3-09
Passed for 4 TDs in one half	Troy Smith (1st) vs. Indiana, 10-21-06
Had 50+ pass attempts	Art Schlichter (52) Florida State, 10-3-81
Had 40-49 pass attempts	Troy Smith (41) vs. Michigan, 11-18-06
Had 30-39 pass atts.	Troy Smith (30), vs. Cincinnati, 9-16-06
Had 30-39 pass completions	Joe Germaine (31), at Indiana, 10-31-98
Had 20-29 pass completions	Troy Smith (29), vs. Michigan, 11-18-06
·	Todd Boeckman
	vs. Kent St (last 2) and Michigan St (first 10), 2007
	Ted Ginn Jr. (10), vs. Bowling Green, 10-7-06
Had 200-299 yards receiving	Santonio Holmes (224), vs. Marshall, 9-11-04
Had 100-199 yards receiving	Dane Sanzenbacher (126), vs. Toledo, 9-19-09
Had 4 TD receptions	Terry Glenn, at Pitt, 9-23-95
Had 3 TD receptions	Brian Robiskie, Northwestern, 9-22-07
Had 2 TD receptions	Dane Sanzenbacher vs Toledo, 9-19-09
True Freshman scored on 1st catch	DeVier Posey, Youngstown St., 8-30-08
True Freshman scored in 1st game	Terrelle Pryor, Youngstown St., 8-30-08
	DeVier Posey, Youngstown St., 8-30-08
Intercepted 3 passes	Damon Moore, at Iowa, 10-26-96
Intercepted 2 passes	Kurt Coleman vs. Troy, 9-20-08
Intercepted pass in 4 consecutive games:	James Laurinaitis (LB)
	vs. Texas, UC, PSU, Iowa, 2006
Returned KO for TD	Ted Ginn (93), vs. Florida, 1-8-07
Opponent Returned KO for TD	A.J. Wallace, at Penn St (97), 10-27-07
100-yard KO Return	Ted Ginn, at Minnesota, 10-29-05
Returned punt for TD	Ray Small (69), Ohio, 9-6-08
Ret. punt for TD/consec. gms	2004, Ted Ginn (57 yds. vs. PSU, 10-30);
	Ted Ginn (60 yds. at Michigan State, 11-6)
Opponent Returned Punt for TD	Charles Woodson (87) at Michigan, 11-22-97
	ıal2004, Ted Ginn
	Penn State, 60 at Michigan State, 82 vs. Michigan)
Ret. 2 punts for TDs/same game	Michael Jenkins (54), Donte Whitner (0)
	vs. Iowa, 10-18-03
Ret. 2 punts for TDs/same game by Ind	
Datumed INT for TD	vs. Purdue, 10-8-83 Malcolm Jenkins (24), at Penn St, 10-27-07
• •	
	bson (69), Jermale Hines (48) at Mich St, 10-18-08
	Tyler Everett, at lowa, 10-16-04
·	Brian Rolle (99 int) vs. Navy, 9-5-09
	Illinois, 11-5-05
	Larry Grant at Washington, 9-15-07
•	Nate Salley, Ashton Youboty
Diocked 2 1 03 in single game	vs. Michigan St., 10-15-05
Blocked FG ret for TD	ws. Wichigan St., 10-13-03 Ashton Youboty (72) vs. Michigan St., 10-15-05
	Ashton Toubbuy (72) vs. Whenigan 31, 10-13-03
·	Etienne Sabino (20) vs. Purdue, 10-11-08
·	A.J. Hawk (8 solo) vs. Wisconsin, 10-9-04
	Anderson Russell vs. Minnesota, 9-27-08
	at Michigan State (Troy Smith rush), 11-6-04
	Josh Huston vs. Texas, 9-10-05
	Aaron Pettrey (50) vs. Illinois, 9-26-09 Ryan Pretorius (50), Aaron Pettrey (54)
IGAIII NICKEU 2 30+ FUS III I UIII	vs. Youngstown St., 8-30-08
Indy Kicked back to back E0 FC-	vs. Youngstown St., 8-30-08 Mike Nugent (55 vs. Marshall 9-11-04,
may. Nicked back-to-back 50 FGS	•
Kicked 90 L punt	50 vs. N.C. State 9-18-04
	A.J. Trapasso (76), vs. Michigan St., 10-15-04
	A.J. Trapasso (67), at Wisconsin, 10-4-08
Started UII./Der. In same game	Chris Gamble (WR/CB), vs. Purdue, 11-15-03

OHIO STATE CAREER BESTS

13 • ANDRE AMOS

Most tackles	3 (3x) last vs. USC (9/12/09)
Most solo tackles	2 vs. Kent State (10/13/08)
Interceptions	1 vs. Indiana (10/21/06)
PBU	1 several times

86 • JAKE BALLARD

Most Yds. Rec	51 vs. Navy (9/5/09)
Most Rec	3 (2x) last vs. Navy (9/5/09)
Longest Rec	25 vs. Ohio (9/6/08)
TDs	1 (3x) last at Penn State (10/27/07)

9 • DURON CARTER

Most Yds. Rec	21 (2x) last vs. Toledo (9/19/09)
Most Rec.	3 (2x) last at Indiana (10/3/09)
Longest Rec	12 vs. Toledo (9/19/09)
TDs	.1 at Indiana (10/3/09)

5 • CHIMDI CHEKWA

Most tackles	11 vs Texas (1/5/09)
Most solo tackles	11 vs Texas (1/5/09)
Most sacks	0
Interceptions	1 (2x) last at USC (9/13/08)
PBU	3 vs. Michigan State (10/20/07)

4 • KURT COLEMAN

Most tackles	11 (2x) last vs Texas (1/5/09)
Most solo tackles	8 vs. LSU (1/7/08)
Most sacks	1 (2x) last at Northwestern (11/8/08)
Interceptions	2 vs. Troy (9/20/08)
PBU	

92 • TODD DENLINGER

Most tackles	3 (3x) last vs. Youngstown State (8/30/08)
Most solo tackles	2 (several times)
Most sacks	1 (3x) last vs. Illinois (9/26/09)
INT	1 at Indiana (10/3/09)

90 • THADDEUS GIBSON

Most tackles	7 vs. Illinois (9/26/09)
Most solo tackles	4 (2x) last vs. Illinois (9/26/09)
Most sacks	1 (several times)

29 • JORDAN HALL

Most Yds. Rushing	44 vs. Toledo (9/19/09)
Most Attempts	11 at Indiana (10/3/09)
Longest Rush	17 vs. Toledo (9/19/09)
Most rushing TDs	0

1 • DAN HERRON

Most Yds. Rushing	94 vs. Troy (9/20/08)
Most Attempts	20 vs. Troy (9/20/08)
Longest Rush	49 vs. Michigan (11/22/08)
Most rushing TDs	2 vs. Michigan (11/22/08)
Most. Yds. Rec	29 vs. Navy (9/5/09)
Most Rec	4 vs. Navy (9/5/09)
Longest Rec	19 vs. Navy (9/5/09)

97 • CAMERON HEYWARD

Most tackles	7 (2x) last vs. USC (9/12/09)
Most solo tackles	4 vs. USC (9/12/09)
Most sacks	1 (several times)

7 • JERMALE HINES

Most tackles	7 vs. Troy (9/20/08)
Most solo tackles	4 (2x) last at Indiana (10/3/09)
Interceptions	1 vs. Illinois (9/26/09)
Sacks	1 vs. Navy (9/5/09)

51 • ROSS HOMAN

Most tackles	10 (2x) last at Wisconsin (10/4/08)
Most solo tackles	
Most sacks	1 (2x) last at Illinois (11/15/08)
Interceptions	

19 • ORIHAN JOHNSON

Most tackles	3 at Indiana (10/3/09)
Most solo tackles	3 at Indiana (10/3/09)
Most sacks	Λ

72 • DEXTER LARIMORE

Most tackles	7 vs. Navy (9/5/09)
Most solo tackles	2 (several times)
Most sacks	1 (several times)

26 • TYLER MOELLER

Most tackles	7 at Illinois (11/15/08)
Most solo tackles	5 at Illinois (11/15/08)
Most sacks	2 at Illinois (11/15/08)
Forced fumbles	

20 • AARON PETTREY

Most FG game	3 (2x) last vs. Illinois (9/26/09)
Most FG att game	3 (3x) last vs. Illinois (9/26/09)
Longest FG	54 vs. Youngstown State (8/30/08)
Most PAT game	6 vs. Michigan (11/18/06)
_	9 vs. Youngstown State (8/30/08)

8 • DEVIER POSEY

Most Yds. Rec	81 vs. USC (9/12/09)
Most Rec	6 vs. USC (9/12/09)
Longest Rec	34 vs. USC (9/12/09)
TDs	

2 • TERRELLE PRYOR

Total Offense	372 (262 pass, 110 rush) vs. Toledo (9/19/09)
Most Yds Passing	262 vs. Toledo (9/19/09)
Most Comp	17 vs. Toledo (9/19/09)
Most Attempts	28 vs. Toledo (9/19/09)
Most TD passes	4 vs. Troy (9/20/08)
Longest Completion	76 vs. Toledo (9/19/09) to Sanzenbacher
=	15 (2x) last vs. Texas (1/5/09)
Most Yds. Rush	110 (2x) last vs. Toledo (9/19/09)
Rushing TDs	2 vs. Minnesota (9/29/08)
Longest Rush	43 vs. Toledo (9/19/09)
Most Rec	1 vs. Texas (1/5/09)
Most Yds. Rec	5 vs. Texas (1/5/09)
Most Rec. TD's	1 vs. Texas (1/5/09)



OHIO STATE CAREER BESTS CONTINUED ...

	ROL	

Most tackles	9 vs. Navy (9/5/09)
Most solo tackles	5 vs. Kent State (10/13/07)
Most sacks	1 vs. Kent State (10/13/07)
Interceptions	1 (2x) last vs. Illinois (9/26/09)
Interception ret. yards	7 at Michigan State (10/18/08)
Forced Fumbles	2 vs. Minnesota (9/29/08)

9 • ROB ROSE

Most tackles	4 vs. Toledo (9/19/09)
Most solo tackles	1 (several times)
Most sacks	

21 • ANDERSON RUSSELL

Most tackles	9 (3x) last vs Texas (1/5/09)
Most solo tackles	7 vs Texas (1/5/09)
Most sacks	2 at Purdue (10/6/07)
Interceptions	1 (4x) last at Indiana (10/3/09)
Interception ret. yards	15 vs. Ohio (9/6/08)
Forced Fumbles	.2 vs. Minnesota (9/29/08)

3 • BRANDON SAINE

Most Yds. Rushing	.113 at Indiana (10/3/09)
Most Attempts	.17 at Indiana (10/3/09)
Rushing TDs	.1 (3x) last vs. Ohio (9/6/08)
Longest Rush	.37 at Washington (9/15/07)
Most Yds. Rec	.76 vs. Kent State (10/13/07)
Most Rec	.5 vs. Kent State (10/13/07)
Receiving TDs	.1 vs. Akron (9/8/07)
Longest Rec	.35 vs. Kent State (10/13/07)

12 • DANE SANZENBACHER

Most Yds. Rec	126 vs. Toledo (9/19/09)
Most Rec	6 vs. Penn State (10/25/08)
Longest Rec	76 vs. Toledo (9/19/09)
TDs	2 vs. Toledo (9/19/09)

82 • RAY SMALL

Most Yds. Rec	70 at Purdue (10/6/07)
Most Rec	6 (2x) last at USC (9/13/08)
Longest Rec	60 at Penn State (10/27/07)
Longest Punt Return	.80 vs. Michigan (11/22/08)
Longest Punt Return for TD	69 vs. Ohio (9/6/08)

38 • AUSTIN SPITLER

Most tackles	7 vs. Youngstown State (9/1/07)
Most solo tackles	4 vs. Youngstown State (9/1/07)
Most sacks	1 vs. Youngstown State (9/1/07)
INTs	0

11 • JAKE STONEBURNER

Most Yds. Rec	17 vs. Navy (9/5/09)
Most Rec	1 (2x) last vs. Toledo (9/19/09)
Longest Rec	17 vs. Navy (9/5/09)
TD.	0

42 • ANDREW SWEAT

/	
Most tackles	5 vs. Illinois (9/26/09)
Most solo tackles	3 at Indiana (10/3/09)
Most sacks	1 vs. Illinois (9/26/09)
Interceptions	1 vs. Toledo (9/19/09)

7 • LAMAAR THOMAS

Most Yds. Rec	16 vs. Purdue (10/11/08)
Most Rec	2 vs. Minnesota (9/27/08)
Longest Rec	16 vs. Purdue (10/11/08)
Longest KO Return	37 vs. Penn State (10/25/08)

10 • DEVONTORRENCE

Most tackles	8 vs. USC (9/12/09)
Most solo tackles	4 vs. USC (9/12/09)
Most sacks	1 vs. USC (9/12/09)
Most Rec	1 (3x) last vs. Kent State (10/13/07)
Most Yds. Rec	17 vs. Kent State (10/13/07)
Longest Rec	17 vs. Kent State (10/13/07)

5 • TAURIAN WASHINGTON

Most Yds. Rec	37 vs. Youngstown State (9/1/07)
Most Rec	1 vs. Youngstown State (9/1/07)
Longest Rec	37 vs. Youngstown State (9/1/07)
TDs	1 vs. Youngstown State (9/1/07)

43 • NATHAN WILLIAMS

Most tackles	7 at Northwestern (11/8/08)
Most solo tackles	3 (2x) last at Indiana (10/3/09)
Most sacks	2 at Northwestern (11/8/08)
Intercentions	Ω

87 • LAWRENCE WILSON

Most tackles	5 at Illinois (11/4/06)
Most solo tackles	3 (2x) last vs. Troy (9/20/08)
Most sacks	
Interceptions	
Intercention ret_vards	24 vs. Ohio (9/6/08)

84 • DOUG WORTHINGTON

Most tackles	7 vs. Illinois (9/26/09)
Most solo tackles	4 vs. Kent State (10/13/07)
Most sacks	1 (3x) vs. Illinois (9/26/09)
Interceptions	

2009 OHIO STATE STARTERS BY GAME

Offense	wr.	LT	LG	C	RG	RT	TE	QB	WR	TB	FL/TE/FB
NAVY	Posey	Miller	Boren, J.	Brewster	Browning	Cordle	Ballard	Pryor	Sanzenbacher	Herron	Boren, Z.
USC	Posey	Miller	Boren, J.	Brewster	Browning	Cordle	Ballard	Pryor	Sanzenbacher	Herron	Stoneburner
UT	Posey	Miller	Boren, J.	Brewster	Browning	Shugarts	Ballard	Pryor	Sanzenbacher	Herron	Boren, Z.
ILL	Posey	Adams	Boren, J.	Brewster	Browning	Shugarts	Ballard	Pryor	Sanzenbacher	Herron	Stoneburner
IND	Posey	Adams	Boren, J.	Brewster	Browning	Shugarts	Ballard	Pryor	Sanzenbacher	Saine	Small
WIS											
PUR											
MINN											
NMSU											
PSU											
IOWA											
MICH											

Defense	DE	DT	DT	DE	LB	LB	LB/DB	CB	SS	FS	СВ
NAVY	Gibson	Worthington	Larimore	Heyward	Homan	Rolle	Hines	Chekwa	Coleman	Russell	Amos
USC	Gibson	Worthington	Denlinger	Heyward	Homan	Rolle	Spitler	Chekwa	Coleman	Hines	Amos
UT	Gibson	Worthington	Larimore	Heyward	Homan	Rolle	Spitler	Chekwa	Coleman	Hines	Torrence
ILL	Gibson	Worthington	Larimore	Heyward	Homan	Rolle	Spitler	Chekwa	Coleman	Hines	Torrence
IND	Gibson	Worthington	Larimore	Heyward	Homan	Rolle	Spitler	Chekwa	Russell	Hines	Torrence
WIS											
PUR											
MINN											
NMSU											
PSU											
IOWA											
MICH											

2009 OHIO STATE SCORING DRIVES

- Total Scoring Drives: 26 - Other Scores: 1 PAT return, 2 safety

Qtr.	Орр.	Scoring Play	Plays	Yards	TOP
1	NAVY	Sanzenbacher 38 pass from Pryor	6	49	2:23
1	NAVY	Pettrey 23 FG	9	60	4:13
2	NAVY	Pryor 2 run	7	56	3:05
2	NAVY	Pettrey 25 FG	12	54	4:49
4	NAVY	Pettrey 52 FG	7	33	2:13
4	NAVY	Herron 6 run	3	30	1:23
1	USC	Herron 2 run	6	72	3:25
2	USC	Pettrey 18 FG	9	43	3:55
3	USC	Pettrey 22 FG	9	38	4:13
1	TOL	Sanzenbacher 76 pass from Pryor	3	79	0:54
1	TOL	Sanzenbacher 18 pass from Pryor	12	68	6:33
2	TOL	Herron 4 run	8	47	3:32
2	TOL	Pettrey 47 FG	5	38	0:56
3	TOL	Pryor 1 run	9	86	4:48
4	TOL	Posey 4 pass from Pryor	11	80	4:52
1	ILL	Pettrey 50 FG	5	13	2:36
2	ILL	Pettrey 46 FG	9	63	4:04
2	ILL	Herron 4 run	6	80	2:52
3	ILL	Herron 2 run	5	39	1:40
3	ILL	Pettrey 27 FG	9	50	4:18
4	ILL	Sanzenbacher 3 pass from Pryor	8	42	3:50
1	IND	Pettrey 46 FG	8	41	2:50
1	IND	Carter 5 pass from Pryor	8	78	3:37
2	IND	Posey 23 pass from Pryor	3	55	1:04
2	IND	Z Boren 8 pass from Pryor	4	38	1:00
4	IND	Pryor 1 run	5	41	2:10

2009 OPPONENT SCORING DRIVES

- Total Scoring Drives: 9 - Other Scores:

Qtr.	Орр.	Scoring Play	Plays	Yards	TOP
1	NAVY	Dobbs 16 run	15	80	6:54
3	NAVY	Curry 16 pass from Dobbs	15	99	8:38
4	NAVY	Curry 85 pass from Dobbs	1	85	0:12
4	NAVY	Dobbs 24 run	3	33	1:28
1	USC	Johnson 1 run	4	2	1:59
2	USC	Congdon 21 FG	8	77	0:48
4	USC	Johnson 2 run	14	86	6:10
2	IND	Doss 7 pass from Chappell	8	80	2:52
4	IND	Ernest 5 pass from Chappell	7	40	2:13



OVERALL SERIES INFORMATION: OHIO STATE VS. WISCONSIN

SERIES GAME-BY-GAME RESULTS

_		E-DI-GAIVIE	RESULIS	
Date		Location		Result
10/4/2008			#12 OSU 20,	
11/3/2007			#1 OSU 38,	
10/9/2004	(Columbus	#15 WIS 24,	#18 OSU 13
10/11/2003	ľ	Vladison	#23 WIS 1	0, #3 OSU 7
11/19/2002	ſ	Vladison	#4 OSU	1 19, WIS 14
10/13/2001	(Columbus	WIS 20,	#21 OSU 17
10/7/2000	ſ	Vladison	#7 OSU 23	8, #22 WIS 7
10/2/1999			WIS 42,	
10/12/1996			#2 OSU	
11/14/1995			#4 OSU 27,	
11/5/1994			0S	
11/6/1993			#3 OSU 14,	
10/3/1992			WIS 20,	
10/5/1991		Joiumbus	#14 OSU #21 OSU	131, 110 10
11/17/1990 11/18/1989			#21 030	
11/5/1988			0SU	
11/3/1987		Madicon	WIS	26 001124
11/15/1986			#9 OSU	
10/16/1985	,	nlumhus	WIS 1	2 #3 OSH 7
10/27/1984	1	Madison	WIS 16	#6 OSII 14
10/29/1983	,	Columbus	#16 OSU	1.45 W/IS 27
10/9/1982	(Columbus		/IS 6 OSITO
10/10/1981			WIS 24,	
10/25/1980		Madison	#10 OS	IJ 21 WIS 0
10/20/1979	. (Columbus	#6 OS	U 59 WIS 0
11/4/1978			OSU	
10/29/1977			#3 OS	
10/16/1976			#9 OSU	
10/18/1975			#1 OS	
10/12/1974			#1 OSU 52	
10/28/1973			#1 OS	
10/28/1972	1	Madison	#4 OSU	1 28, WIS 20
10/23/1971			#12 OS	
11/7/1970			#3 OS	
11/8/1969			#1 OS	
11/9/1968	1	Vadison	#2 OS	U 43, WIS 8
11/11/1967			0SU	
10/22/1966	(Columbus	0SU	l 24, WIS 13
10/23/1965	ľ	Madison	0SU	20, WIS 10
10/24/1964			#1 OS	
10/26/1963			0SU 13	
10/27/1962				
10/28/1961	ľ	Vladison	#6 OSU	1 30, WIS 21
10/22/1960	(Columbus	#9 OSU 34	I, #11 WIS /
10/24/1959			#12 WIS 12	
10/25/1958)	.oiumbus	#2 OSU 7	',#13 VVIS /
10/26/1957	ľ	VIAUISON	#12 OSU	1 10, 7715 13
10/27/1956			#9 OS	
10/22/1955			OSU 26, #4 OSU 31	
10/23/1954 10/24/1953		Madiaan	#4 030 31	,#Z WIO 14
10/24/1953	ı	Viduisuii	0SU 23	1 ZU, VVIS 19) #1 \A/IC 1/I
10/11/1332		Madison	#9 0	0, #1 WIS 14 SIIR WIS R
11/11/1950	,	nlumhus	#2 OSU 19,	#15 W/IS 14
10/22/1949				
10/23/1948			OSU	
10/12/1946			WIS 20	
10/13/1945	. (Columbus	#4 OS	U 12. WIS 0
10/14/1944			#8 OSU 20	
10/31/1942	1	Vadison	#6 WIS 1	7, #1 OSU 7
11/8/1941	(Columbus	#20 OSU	1 46, WIS 34
11/18/1933	1	Madison	0	SU 6, WIS 0
11/29/1932	(Columbus	0	SU 7, WIS 7
11/14/1931	1	Vladison	0	SU 6, WIS 0
11/1/1930			0	
10/23/1920			0S	
11/15/1919			0	
11/23/1918			WI	
11/10/1917			0S	
11/4/1916			0SU	
10/23/1915			WI	
10/24/1914	(olumbus		/IS /, USU 6
11/8/1913	ľ	viadison	WI	5 1Z, USU Ü

SERIES INFORMATION

OLITICO II VI OTTIVIA TIOIV	
Overall	Ohio State leads, 52-17-5
In Columbus	Ohio State leads, 28-7-3
In Madison	Ohio State leads, 24-10-2
Last Ohio State Win	20-17, 2008
Last Wisconsin Win	24-13, 2004
Biggest Margin of Victory for OSU.	59-0 (1979)
Biggest Margin of Victory for UW	42-17 (1999)
Longest Winning Steak for OSU	21, (1960-80)
Longest Winning Steak for UW	3, (1913-15)
Current Win Streak	Ohio State, 2

BUCKEYES'CAREER STATS VS. WISCONSIN

Passing Terrelle Pryor	C/Att 13/19	Yds 144		vg 1.0	TD -	INT 1
Rushing Terrelle Pryor Brandon Saline	Att. 15 2	Yds. 20 -2	1	vg. .3 .0	TD 1 0	Long 11 -1.0
Receiving Ray Small Dane Sanzenbacher Brandon Saine Jake Ballard DeVier Posey Dan Herron	Rec. 4 7 2 1 1 1	Yds. 44 40 7 5 3	11 20 7 5 5	vg. 1.0 0.0 0.0 0.0 0.0 0.0	TD - - - - - -	Long 13 23 7 5 3
Punt Returns Ray Small	No. 6	Yds. 34		vg. .7	Long 19	TD -
Punting None	No.	Yds.	A	vg.	Long	
	_					
Defensive Anderson Russell Kurt Coleman Ross Homan Chimdi Chekwa Cameron Heyward Doug Worthington Austin Spitler Brian Rolle Marcus Williams Thaddeus Gibson Dexter Larimore Tyler Moeller Lawrence Wilson Jermale Hines Todd Denlinger Aaron Gant	Tot. 15 13 10 6 6 4 2 2 2 2 2 2 1 1 1 1	TFL/Yds. 1.0/2 - 1.0/1 - 1.0/5 1.0/8 1.0/7 1.0/1 - 1.0/5 - 1.0/7	FF I	FR-Yds 1/0	s. INT	Sacks 1.0/5 1.0/8 1.0/7 - 1.0/7 1.0/5

LAST TIME AGAINST WISCONSIN

Pryor, Wells Rally Buckeyes Past Badgers on Final Drive

Wells runs for 168 yards and a touchdown in the victory

MADISON, Wis. – Terrelle Pryor ran for an 11-yard touchdown with 1:08 left, and Chris "Beanie" Wells had 168 yards rushing and a score, lifting the 14th-ranked Buckeyes to a 20-17 victory over No. 18 Wisconsin on Saturday.

"Guys really don't know who to key on, me or Terrelle," Wells said. "I like that about our offense, having two guys out there who can really run the ball."

"All the hype, and all the people saying, 'You're great,' this is the time to show it," Pryor said.

The 19-year-old Pryor sure did, leading Ohio State on two fourth-quarter scoring drives and snapping a 16-game home winning streak for the Badgers (3-2, 0-2). He also helped his coach, Jim Tressel, even his record at 3-3 against Wisconsin.

"Every snap he gets, he learns from. He was under duress tonight," said Tressel, after his first game in Madison in five years. "They were playing hard, they were coming after him, they were going to make him do things with lots of people in his face and he's coming of age."

Pryor did it on the game-winning drive through the air and on the ground, and before the possession he got an earful from Wells on the sideline.

"I told him, 'It's a man's world right now, and he's taking a step into manhood right now,'" said Wells. "He said he was ready."

Trailing 17-13, Pryor twice found trusted receiver Brian Hartline for big gains, even though Hartline fumbled on the second completion for 27 yards and needed teammate Brian Robiske's recovery to keep possession at the Wisconsin 35.

Wells, who has been wearing a lineman's shoe to protect his injured foot, gained 13 more yards on three carries, and Pryor added another first down on a third-and-1 sneak from the 15 with under 2 minutes to play.

"Pryor and Wells are two good players. We knew they were going to get their yards," line-backer Jaevery McFadden said. "We contained them pretty well until that last drive, then we just let it get away and it hurts."

Pryor, who finished 13-of-19 with 144 yards passing and an interception, ran an option with Wells flared out wide, but he chose to keep it himself and reached the end zone after Wisconsin's defense looked confused by the formation.

"At times we did some good things, but he's elusive, he presents a challenge," Wisconsin coach Bret Bielema said. "In the end on the last play we weren't good enough."

McFadden said Ohio State's late substitution confused the Badgers' defense, and Tressel was aware what was happening from the Buckeyes' sideline.

"They didn't get lined up, and we were saying, 'Snap it! Snap it!' because there wasn't anyone lined up over there," Tressel said.

Wisconsin quarterback Allan Evridge, who needed to play efficiently to give the Badgers a chance, committed his second turnover when Malcolm Jenkins intercepted a pass to seal the game with 53 seconds left.

Pryor made his share of head-scratching freshman plays and refused to throw a pass away under pressure, taking four sacks and numerous hits. But he moved the Buckeyes in position to take its first lead since the first half, settling for Ryan Pretorius' 34-yard field goal with just under 11 minutes to play to make it 13-10.

Wisconsin, needing to rebound after a demoralizing loss to Michigan, answered with a quick drive capped on third-and-goal from the 1 when P.J. Hill powered through linebacker Ross Homan to give Wisconsin a 17-13 lead.

That set the stage for Pryor, who snapped the Badgers' 11-game winning streak at night and handed them their first lose at Camp Randall Stadium since Nov. 12, 2005, against Iowa.

STAT INFO

No. 14 Ohio State 20 No. 18 Wisconsin 17 Oct. 4, 2008, Madison, Wis. Camp Randall Stadium (81,608) ABC

SCORING	_1_	2	3	4	F	
Ohio State	7	0	3	10	20	
Wisconsin	0	10	0	7	17	

FIRST QUARTER

11:49 OSU - Wells 33 run (Pretorius kick)

SECOND QUARTER

4:35 WIS - Turner 9 pass from Evridge (Welch kick) 0:01 WIS - Welch 20 FG

THIRD QUARTER

7:43 OSU - Pretorius 21 FG

FOURTH QUARTER

10:52 OSU - Pretorius 34 FG
6:31 WIS - Hill 2 run (Welch kick)
1:08 OSU - Pryor 11 run (Pretorius kick)

Team Statistics	osu	WIS
First downs	17	19
Rushes-yards	40-183	39-179
Passing yards	144	147
Return yards	100	73
CompAttInt.	13-19-1	13-25-1
Sacks by-yards lost	2-11	4-24
Fumbles-lost	4-1	1-1
Penalties-yards	5-10	3-19
Time of possession	30:32	29:28

Individual Statistics

RUSHING: Ohio State-Wells, Chris 22-168; Pryor, Terrelle 15-20; Wells, Maurice 1-0; TEAM 2-minus 5.

Wisconsin-Clay, John 10-69; Hill, P.J. 16-63; Gilreath, David 5-36; Rentmeester, B. 3-15; Brown, Zach 1-0; Evridge, Allan 4-minus 4.

PASSING: Ohio State-Pryor, Terrelle 13-19-1-144. Wisconsin-Evridge, Allan 13-25-1-147

RECEIVING: Ohio State-Hartline, Brian 3-57; Sanzenbacher, Dane 2-40; Small, Ray 2-20; Robiskie, Brian 2-10; Smith, Brandon 1-9; Posey, DeVier 1-5; Herron, Dan 1-3; Wells, Chris 1-0.

Wisconsin-Beckum, Travis 6-60; Gilreath, David 3-28; Jefferson, Kyle 2-42; Turner, Mickey 1-9; Anderson, Isaac 1-8.

INTERCEPTIONS: Ohio State-Jenkins, Malcolm 1-7. Wisconsin-Langford, Allen 1-0.

14

21

17

38



LAST TIME AGAINST UW IN COLUMBUS

Big Fourth Quarter Helps Ohio State Pull Away From UW

Ohio State's Wells runs for 169 yards and three touchdowns in the victory to help the Buckeyes remain unbeaten

COLUMBUS, Ohio -- In a back-and-forth slugfest between two Big Ten teams known for their muscle, No. 1 Ohio State came from behind to defeat No. 19 Wisconsin, 31-17.

Chris "Beanie" Wells rushed for 169 yards and scored the tying, go-ahead and game-clinching touchdowns in the second half to lead Ohio State's offense. Todd Boeckman and Brian Robiskie teamed for two touchdown pass plays and James Laurinaitis and Vernon Gholston led the defense that allowed just 281 yards. Laurinaitis recorded a career-high 19 tackles and a key fourth-down stop in the second half while Gholston tied a school record with four quarterback sacks.

The Badgers were led by quarterback Tyler Donovan, who passed for 238 yards and two touchdowns. Travis Beckum caught nine passes for 140 yards and one touchdown.

Ohio State took a 7-0 lead on its first series as Boeckman led a seven-play, 71-yard march that was finalized by a terrific athletic effort by Robiskie. After catching a short pass over the middle, Robiskie spun around to elude a Wisconsin defender, used a hand on the ground to keep from falling and then sped into the right corner of the end zone for his team-leading ninth touchdown of the season.

Despite being a heavy underdog, Wisconsin was the first team to come into Ohio Stadium ready for a fight to the finish. The Badgers showed bite on their first drive by converting on a 31-yard fake punt to set up a 21-yard field goal by Taylor Mehlhaff that made the score 7-3.

The score stayed this way until inside of a minute to play in the half. Boeckman hit Brian Hartline, who had career highs of seven receptions for 95 yards, on a 45-yard gainer over the middle with 48 seconds remaining. Ryan Pretorius kicked a 27-yard field goal just before the half for a 10-3 Ohio State lead.

Then came the second half, one as entertaining and stressful for Buckeyes fans as any half all season. The Badgers opened with back-to-back scoring drives to take a 17-10 lead. The first score was set up by a Donovan-to-Beckum completion on third-and-16 for 46 yards, giving the Badgers a first down at the OSU 13. After a 15-yard illegal block penalty moved Wisconsin back to the 28, Donovan fired a laser into the end zone that Beckum caught for a touchdown to tie the game at 10-all. The score was the first offensive touchdown against Ohio State at home all season.

After an Ohio State punt, Donovan led the Badgers on an 8-play, 62-yard drive that culminated in a Donovan-to-Chris Pressley 2-yard touchdown pass and a 17-10 lead for the Badgers.

Pressed into a corner this late in a game for the first time this season, the Buckeyes came back determined and focused. The team marched 80 yards in 10 plays to tie the score with 2:41 to play in the third quarter. Beanie Wells burst over left guard to score from 31 yards for the tying touchdown.

After Ohio State forced a Badger punt on the next series, Wells and the Buckeyes came right back to take a 24-17 lead. Wells scored on a similar play over left guard, this time at the north end of the stadium and from 30 yards away.

It was hard to know whether it was planned or not because the blocking didn't seem to be there, but Wisconsin then tried another fake punt on fourth-and-3 from its own 27. It didn't work. Laurinaitis stopped punter Ken DeBauche for a 2-yard loss and like a champion, Ohio State capitalized. Boeckman found Robiskie from 8-yards out for another touchdown and a 31-17 Ohio State lead.

Dexter Larimore recovered a fumble on the next UW series and Wells went 23 yards one play later for the clinching touchdown.

The Ohio State defense may have finally allowed a touchdown at home, but it was solid when it needed to be. Five first-half sacks and nine for the game kept the Badgers in check. So did an impressive second-quarter defensive effort that gave up just 13 total yards while Ohio State's offense was unable to extend its lead.

	STALINFO					
)	NO. 19 WISCO				17 38	
	Nov. 3, Ohio Stadium (105,449)					: BTN
	SCORING	1	2	3	4	F

FIRST QUARTER

Wisconsin

Ohio State

OSU - Robiskie 30 yd pass from Boeckman (Pretorius kick), 12:15 WIS - Mehlhaff 21 yd FG, 4:49

SECOND QUARTER

OSU - Pretorius 27 yd FG, 0:06

THIRD QUARTER

WIS - Beckum 28 yd pass from Donovan (Mehlhaff kick), 12:37

WIS - Pressley 2 yd pass from Donovan (Mehlhaff kick), 6:53

OSU - C. Wells 31 yd run (Pretorius kick), 2:41

FOURTH QUARTER

OSU - C. Wells 30 yd run (Pretorius kick),

OSU - Robiskie 8 yd pass from Boeckman (Pretorius kick), 10:05

OSU - C. Wells 23 yd run (Pretorius kick), 3:16

TEAM STATISTICS	WIS	osu
First downs	15	21
Rushes-yards	37-12	36-211
Passing yards	269	166
CompAttInt.	18-30-0	17-28-0
Kickoff returns-yards	6-59	2-35
Punt return-yards	3-29	5-6
Sacks by-yards lost	2-10	10-73
Fumbles-lost	2-2	0-0
Penalties-yards	6-55	7-76
Time of possession	32:19	27:41

INDIVIDUAL STATISTICS

RUSHING - Ohio State, C. Wells 21-169, Boeckman 7-27, M. Wells 3-10, Hartline 1-9, Saine 2-(-2). Wisconsin, Brown 20-63, De-Bauche 1-(-2), Beckum 1-(-9), Donovan 14-(-39).

PASSING - Ohio State, Boeckman 17-28-0 166 2 TDs. Wisconsin, Donovan 17-29-0 238 2 TDs, DeBauche 1-1-0 31 0 TD.

RECEIVING - Ohio State, Hartline 7-95, Robiskie 3-46, Small 2-24, Nicol 2-2, Saine 1-7, Ballard 1-5, Boeckman 1-(-13). Wisconsin, Beckum 9-140, Hubbard 2-67, Jefferson 2-11, Graham 2-10, Standring 1-31, Brown 1-8, Pressley 1-2.

Missed Field Goals - Ohio State, Pretorius 29 yds, 4th QTR, blocked. Wisconsin, none.

GAME 1: NAVY

No. 6/6 Ohio State Opens 2009 With 31-27 Win Over Navy

Buckeyes hold on for Tressel's 14th-consecutive season-opening win

COLUMBUS, Ohio - The No. 6 Ohio State Buckeyes hosted the U.S. Naval Academy for the first time in 78 years to open the 2009 season, with the Buckeyes coming out of the hard-fought game with a 31-27 win before an opening game record crowd of 105,092 in Ohio Stadium.

Navy, which had trailed by as many as 13, drew to within two points with 2:23 remaining in the fourth quarter on a 24-yard touchdown run following an interception. Buckeye junior Brian Rolle, who tied for the team lead with a career-best nine tackles, intercepted the 2-point attempt and ran it back for two points to give the Buckeyes a four-point lead (31-27).

The final statistics were virtually equal, with 363 total yards for Ohio State and 342 for Navy. Buckeye quarterback Terrelle Pryor ended the day 14-for-21 for 174 yards and one touchdown and also rushed for a TD. Dan Herron was the leading rusher with 72 yards, including a touchdown, on 17 carries, along with 29 receiving yards on four catches. Brandon Saine had nine rushes for 53 yards for Ohio State. Kurt Coleman was the team co-leader with nine tackles and also had an interception.


For Navy, quarterback Ricky Dobbs accounted for all four touchdowns, with two passing and two rushing. He was 9-for-13 through the air and had 18 rushes for 83 yards on the ground. Marcus Curry led the Midshipmen with 101 yards receiving on just two catches, converting both for TDs.

The home team and the home crowd made a point of paying much respect to one of our nation's service academies with a dignified lead-up to the game that included a patriotic game program, a team handshake line, both teams coming onto the field at the same time, a military flyover featuring three F/A 18Ds and former astronaut and Senator John Glenn ceremoniously "dotting the I" at halftime during the Marching Band's incomparable Script Ohio.

Less than three minutes into the game, Pryor hit Dane Sanzenbacher over the middle for a 38-yard touchdown pass and a quick 7-0 lead on Ohio State's opening drive.

Back came Navy, the nation's best rushing team the past four years running, with a 15-play (14 rushes) drive that covered 80 yards. Quarterback Ricky Dobbs scooted the last 16 yards for the tying score.

Trailing 10-7 after an Aaron Pettrey field goal (the first of three on the day for the senior), Navy took its second possession early in the second quarter at about the 50. Dobbs fumbled, however, and Ross Homan recovered the ball for the Buckeyes. Pryor marched the team down the field, including another big hook-up with Sanzenbacher (19 yards), and ended up scoring



from the 2 for a 17-7 Ohio State lead.

A 25-yard Pettrey field goal just before half-time extended Ohio State' lead to 20-7.

After a halftime that included quadruple Script Ohios and a tribute to Chris Spielman for his selection into the College Football Hall of Fame, Navy struck first in the second half. Dobbs ate up most of the third quarter by directing a 15-play, 99-yard drive that took 8:38 off the clock. Dobbs hit Marcus Curry for a 16-yard touchdown pass to close the gap to 20-14.

Pettrey gave the Buckeyes some breathing room moments later, converting on a 52-yard field goal - his fifth career of 50+ yards - for a 23-14 Ohio State lead.

Navy fumbled on its next possession and Ohio State quickly drove 30 yards in three plays with Dan "Boom" Herron going in from the 6 for a 29-14 Buckeye lead. Pettrey's extra point attempt hit the right goal post and was no good.

After Ohio State turned the ball over on downs, the Mids pulled within eight when Marcus Curry ran a Dobbs pass 85 yards to the end zone, the third-longest pass play in school history. On the ensuing drive Navy's Emmett Merchant picked off a Pryor pass and started the drive at the OSU 33. After two plays, Dobbs kept the ball on third-and-5 and ran 24 yards for a TD to cut the score to 29-27.

Navy went for the two-point conversion, but Rolle picked off the attempt on the 1 and returned it 99 yards for two points, giving Ohio State a 31-27 lead with 2:23 left. Navy attempted an onsides kick but the ball went out of bounds at the Navy 44. After two rushing plays, including an 18-yard Herron run, Ohio State ran out the clock to secure the season-opening win.

STAT INFO

Navy	27
No. 6/6 Ohio State	31
Sept. 5, 2009 - Ohio Stadium (105	,092
ESPN	

SCORING	1	2	3	4	E
Navy	7	0	7	13	27
Ohio State	10	10	0	11	31

FIRST QUARTER

OSU - Sanzenbacher 38 pass from Pryor (Pettrey kick) 12:37

OSU - Pettrey 23 FG 1:30

SECOND QUARTER

OSU - Pryor 2 run (Pettrey kick) 9:01 OSU - Pettrey 25 FG 0:55

FOURTH QUARTER

OSU - Pettrey 52 FG 14:11

OSU - Herron 6 run 11:56 (missed PAT)

Team Statistics	NAVY	osu
First downs	19	19
Rushes-yards	44-186	38-153
Passing yards	156	210
CompAttInt.	13-9-1	26-17-1
Total plays-yards	57-342	64-363
Return yards	129	129
Sacks by-yards lost	1-8	2-8
Fumbles-lost	3-2	1-0
Penalties-yards	2-10	6-49
Time of possession	29:23	30:37

Individual Statistics

RUSHING: Navy-Dobbs, Ricky 18-83; Teich, Alexande 13-61; Doyle, Bobby 3-19; Curry, Marcus 4-14; Murray, Vince 2-9; Jones, Greg 1-5; Finnerty, Cory 2-2; Greene, Gee Gee 1-minus 7. Ohio State-Herron, Dan 17-72; Saine, Brandon 9-53; Pryor, Terrelle 6-30; Sanzenbacher, D 1-4; Bauserman, Joe 2-minus 2; TEAM 3-minus 4.

PASSING: Navy-Dobbs, Ricky 9-13-1-156. Ohio State-Pryor, Terrelle 14-21-1-174; Bauserman, Joe 3-5-0-36.

RECEIVING: Navy-Schupp, Mike 3-23; Curry, Marcus 2-101; Washington, Mar 2-17; Myers, Gary 1-10; Finnerty, Cory 1-5. Ohio State-Herron, Dan 4-29; Ballard, Jake 3-51; Carter, Duron 3-21; Sanzenbacher, D 2-57; Saine, Brandon 2-21; Posey, DeVier 2-14; Stoneburner, J 1-17.

INTERCEPTIONS: Navy-Merchant, Emmet 1-28. Ohio State-Coleman, Kurt 1-0.

FUMBLES: Navy-Dobbs, Ricky 1-1; Curry, Marcus 1-0; Washington, Mar 1-1. Ohio State-Pryor, Terrelle 1-0.



GAME 2: #3 USC

No. 8/7 Ohio State Edged by No. 3/3 USC in Fourth Quarter

Come-from-behind win played in front of Ohio Stadium record crowd of 106,033

COLUMBUS, Ohio - No. 3 USC came from behind in the fourth quarter to hand No. 8/7 Ohio State an 18-15 defeat before an Ohio Stadium record crowd of 106,033.

The Buckeyes led 15-10 heading into the final quarter, but a Stafon Johnson touchdown with 1:05 remaining put the Trojans on top and Ohio State was unable to piece together a comeback in the final seconds.

The game, televised in standard, high and three-dimensional definition, was electric from the start and had the feel of a title matchup between two heavyweights. And that is what it was.

At the end of the day Ohio State had 265 yards of total offense, with Terrelle Pryor going 11-for-25 for 177 yards. DeVier Posey had six catches for 81 yards, with Dane Sanzenbacher hauling down two passes for 58 yards, including a career-best 56-yard grab. Dan Herron was the workhorse on the ground, with 18 carries for 44 yards. Pryor rushed for 36 yards on 10 carries.

Defensively, Ross Homan led the way with nine tackles, followed by Devon Torrence and Brian Rolle with eight each. Torrence's total was a career high.


USC freshman quarterback Matt Barkley was 15-for-31 for 195 yards on the day. Damian Williams had five catches for a team-high 51 yards. Joe McKnight had 16 carries for 60 yards, along with two catches for 45 yards, with Johnson running for 50 yards on 11 carries, reaching the end zone twice.

USC took an early 7-0 lead. Sophomore linebacker Chris Galippo intercepted Pryor's second pass of the game and returned it 51 yards to the OSU 2. On fourth down, Johnson bulled over from the 1 for a quick lead that quieted the huge Ohio State crowd ... but only momentarily.

Three consecutive runs by Dan Herron gave the Buckeyes some working space on OSU's second series before Pryor hit Dane Sanzenbacher on a slant pass over the middle for 56 yards down to the USC 3-yard line. Herron finished the drive off two plays later with a two-yard burst up the middle, tying the game at 7-all.

Near the end of the first quarter, and the first play after USC All-American safety Taylor Mays left the game with a leg issue (he would return), Pryor hit Posey in stride slanting over the middle for a 33-yard gain and a first down at the USC 2. An incompletion and two Herron runs could not produce a touchdown and Aaron Pettrey booted an 18-yard field goal for a 10-7 Buckeye lead.

Freshman quarterback Matt Barkley and USC controlled the second quarter, outgaining the Buckeyes by a 178-12 margin, but the Trojans could only net three points and a 10-all tie at halftime. Ross Homan intercepted Barkley to



stop one second-quarter USC drive that had reached the Ohio State 42. But the Buckeyes could not capitalize, going three and out before punting.

USC later marched to the Ohio State 26, but a 44-yard field goal attempt hit the cross bar and bounced away. After another three-and-out by Ohio State, Barkley marched the Trojans 77 yards in 48 seconds with Jordan Congdon connecting from 22 yards out for the game-tying field goal as the second-quarter clock read 00:00.

Ohio State struck first in the second half with a safety on USC's second possession for a 12-10 lead. Punter Billy O'Malley, the only Trojan from Ohio (Novelty; near Cleveland), could not bring down a high snap and the ball bounded into the end zone. The fourth-down play was set up after Thaddeus Gibson batted away a Barkley third-down pass and Doug Worthington pressured Barkley on second down.

A big 3rd-and-8 completion to Posey extended Ohio State's drive on the ensuing free kick, giving the Buckeyes a first-and-goal at the 10. The drive stalled, though, and Pettrey kicked a 22-yard field goal for a tenuous 15-10 lead.

In the fourth quarter, Ohio State opened with a nine-play, 27-yard drive that earned the Buckeyes a pair of first downs before Jon Thoma was forced to punt with 11:12 to play. The teams swapped possessions over the next few minutes, with the Trojans taking over control at their own 14-yard line at the 7:15 mark. Five first downs and 86 total yards later, Johnson used a 2-yard rush to give USC a 17-10 lead.

Choosing to go for a two-point conversion, Barkley passed to McKnight, who finished with a game-high 61 yards rushing, to stretch the lead to 18-15. The Buckeyes were unable to mount a comeback, going 4-and-out.

STAT INFO

No. 3/3 USC 18 No. 8/7 Ohio State 15 Sept. 12, 2009 - Ohio Stadium (106,033) FSPN

SCORING	1	2	3	4	<u> </u>
USC	7	3	0	8	18
Ohio State	7	3	5	0	15

FIRST QUARTER

11:37 USC Johnson, Stafon 1 yd run (Congdon, Jordan kick) 8:06 OSU Herron, Dan 2 yd run (Pettrey, Aaron kick)

SECOND QUARTER

14:56 OSU Pettrey, Aaron 18 FG 0:00 USC Congdon, Jordan 21 FG

THIRD QUARTER

9:03 OSU TEAM safety 4:43 OSU Pettrey, Aaron 22 FG

FOURTH QUARTER

1:05 USC Johnson, Stafon 2 yd run (McKnight, Joe pass from Barkley)

Team Statistics	USC	OSU
First downs	18	10
Rushes-yards	40-118	30-88
Passing yards	195	177
Total plays-yards	72-313	55-265
Return yards	115	117
CompAttInt.	32-15-1	25-11-1
Sacks by-yards lost	1-4	2-10
Fumbles-lost	0-0	1-0
Penalties-yards	4-30	5-37
Time of possession	32:27	27:33

Individual Statistics

RUSHING: Southern California-McKnight, Joe 16-60; Johnson, Stafon 11-50; Barkley, Matt 7-8; Williams, D. 1-7; Bradford, Allen 2-4; McCoy, Anthony 1-2; Team 2-minus 13. Ohio State-Herron, Dan 18-44; Pryor, Terrelle 10-36; Thomas, Lamaar 1-6; Saine, Brandon 1-2.

PASSING: Southern California-Barkley, Matt 15-31-1-195; Team 0-1-0-0. Ohio State-Pryor, Terrelle 11-25-1-177.

RECEIVING: Southern California-Williams, D. 5-51; Ausberry, David 3-28; McCoy, Anthony 2-45; McKnight, Joe 2-45; Havili, Stanley 2-24; Johnson, Stafon 1-2. Ohio State-Posey, DeVier 6-81; Sanzenbacher, D 2-58; Saine, Brandon 2-33; Herron, Dan 1-5.

INTERCEPTIONS: Southern California-Galippo, Chris 1-51. Ohio State-Homan, Ross 1-3.

GAME 3: VS. TOLEDO

No. 11 Ohio State Blanks Toledo, 38-0

Buckeyes hold Rockets to 13 yards on the ground; Pryor 372 total yards

CLEVELAND, Ohio - Sophomore quarter-back Terrelle Pryor threw for a career-high 262 yards and ran for 110 yards to help the Buckeyes rebound from a tough loss to USC last week and beat Toledo 38-0 on Saturday at Cleveland Browns Stadium.

"I'm just here to win," said Pryor, who threw three TD passes and ran for another score. "Whether it's 100 yards passing or 100 yards rushing ... it's not always realistic. Of course I want it, but I'll still do whatever I can to get a win."

It was a resounding response by the Buckeyes (2-1) a week after an 18-15 loss to No. 3 Southern California. Pryor and the Buckeyes got the confidence-boosting performance they needed.

Pryor set career bests in completions and attempts (17 for 28) and tossed TD passes of 76 yards and 18 yards to Dane Sanzenbacher on the Buckeyes' first two possessions to set the tone against a Toledo defense that came in giving up 45 points and almost 500 yards a game.

"I thought he threw the ball much better than he had in previous weeks," said Toledo (1-2) coach Tim Beckman, a former Ohio State assistant.

A decidedly pro-Buckeyes crowd of 71,727 roared its approval as their team steamrolled through the Rockets (1-2), who were hopeful of adding another big upset to their resume after tripping up Michigan 13-10 a year ago.

On third-and-7 from his own 24 on Ohio State's first possession, Pryor flipped a pass over the middle to a wide-open Sanzenbacher. He split the secondary and raced the distance.

Pryor -- who was hesitant to run and seldom threw longer than 10 yards in the first two games -- rushed for two first downs and passed 12 yards to Duron Carter for another the second time Ohio State had the ball. That helped set up a quick look-in pass to Sanzenbacher, who was sandwiched by defensive backs but pulled in the ball to make it 14-0.


Ohio State's defense held Toledo's Aaron Opelt, leading the nation in total offense with 437 yards a game, to 181 yards.

Opelt hit on 22 of 45 passes for 197 yards but was sacked twice, hurried 10 times and intercepted once.

Asked if he'd ever been shut out before, Opelt said, "If I did I'd remember, so I don't think so."

With Ohio State's front wall bearing down on Opelt, he had to throw the ball away on four of the Rockets' first six plays. It didn't get much better after that as they managed just 210 yards.

Dan Herron ran for a 4-yard score and DeVier Posey also caught a TD pass from Pryor, who had two interceptions.



The Buckeyes seemed committed to making the Rockets -- particularly Opelt -- miserable.

Early in the fourth quarter, Opelt hit Eric Page with a pass at the 6 but he was hit by Kurt Coleman and fumbled at the goal line, with linebacker Ross Homan recovering for a touchback.

It was that kind of a day for the Rockets.

STAT INFO

No. 11/11 Ohio State	38
Toledo	0
Sept. 19, 2009 - Browns	Stadium (71,727)
ESPN Plus	

SCORING	1	2	3	4	F
Ohio State	14	10	7	7	38
Toledo	0	0	0	0	0

FIRST QUARTER

OSU - Sanzenbacher 76 pass from Pryor (Pettrey kick) 13:13

OSU - Sanzenbacher 18 pass from Pryor (Pettrey kick) 5:51

SECOND QUARTER

OSU - Herron 4 run (Pettrey kick) 3:32

OSU - Pettrey 47 FG 0:00

THIRD QUARTER

OSU - Pryor 1 run (Pettrey kick) 4:48

FOURTH QUARTER

OSU - Posey 4 pass from Pryor (Pettrey kick) 4:52

Team Statistics	osu	Toledo
First downs	23	9
Rushes-yards	46-247	13-13
Passing yards	275	197
CompAttInt.	18-32-2	22-45-1
Total plays-yards	78-522	58-210
Return yards	38	125
Sacks by-yards lost	2-18	1-1
Fumbles-lost	0-0	1-1
Penalties-yards	6-35	6-50
Time of possession	37:00	23:00

Individual Statistics

RUSHING: Ohio State-Pryor, Terrelle 12-110; Saine, Brandon 9-45; Hall, Jordan 7-44; Herron, Dan 15-42; Bauserman, Joe 1-7; Gantz, Joe 1-1; Martin, Jermil 1-minus 2. Toledo-Collins 7-22; Williams 3-7; Opelt 3--16.

PASSING: Ohio State-Pryor, Terrelle 17-28-2-262; Bauserman, Joe 1-4-0-13. Toledo-Opelt 22-45-1-197.

RECEIVING: Ohio State-Sanzenbacher, D 5-126; Posey, DeVier 5-46; Small, Ray 2-47; Carter, Duron 2-21; Saine, Brandon 2-18; Stoneburner, J 1-13; Ballard, Jake 1-4. TOLEDO-PAGE, Eric 6-54; NOBLE, Danny 5-35; WILLIAMS, S. 3-30; COLLINS, D. 3-25; WILLIAMS, M. 2-14; CORTAZZO, Tim 1-29; BAILEY, Robin 1-9; THOMAS, Adonis 1-1.

INTERCEPTIONS: Ohio State-Sweat, Andrew 1-0. TOLEDO-ASHWOOD, A. 1-7; SINGER, Mark 1-minus 4.

FUMBLES: Ohio State-None. TOLEDO-PAGE, Eric 1-1.



GAME 4: ILLINOIS

No. 8/7 Ohio State Edged by No. 3/3 USC in Fourth Quarter

Come-from-behind win played in front of Ohio Stadium record crowd of 106,033

COLUMBUS, Ohio - Ohio State defeated Illinois, 30-0, to retain the Illibuck Trophy for another year as tailbacks Dan Herron and Brandon Saine combined to rush for 156 yards and the Ohio State defense forced three interceptions and limited the Illini to just 170 yards in marking the team's second-consecutive shutout -- the first back-to-back shutouts since 1996.

"When your defense can throw another shutout, it makes it a heck of a lot more fun," Tressel said. "We talked all week about playing fast, especially on offense and defense, coming out and getting after it and also playing very focused. There was talk all week long about how bad the weather was going to be and all this and that and we continually talked about the fact we've got to be focused regardless of conditions, delays, lightning, six-hour game, whatever. We had to stay in it and I thought our kids really did a good job focusing. The run game was called upon when those conditions got horrible and I thought they delivered. In the second half we got to throw a little bit, but our defense was playing so well. I thought our kids came out of the gate in the Big Ten the way you should."


Illinois, 1-2 on the year, had won three of last four games in this series in Columbus, including a stunning 28-21 win over No. 1 ranked Ohio State in 2007. But on a gray, muggy day, Ohio State controlled the action despite just 82 passing yards. The team rushed for 236 yards to notch its third win of the season against just one defeat.

Saine rushed for 81 yards, two shy of his career best, and Herron rushed for 75 yards and two touchdowns. Both totals represented season highs. Terrelle Pryor added 59 rushing yards on a day where he threw just 13 times and completed eight for 82 yards and a late touchdown to Dane Sanzenbacher.

Juice Williams, who had led Illinois to 815 yards of offense in the past two games vs. Ohio State, managed just 77 passing yards and 18 yards rushing against a stout Ohio State defense that was led by Kurt Coleman with nine tackles, Brian Rolle with eight and Thaddeus Gibson and Doug Worthington with a career-high seven each. Rolle had an interception, along with Jermale Hines (the first of his career) and Lawrence Wilson (his first since Sept. 6, 2008 vs. Ohio). As a group, the defense had eight tackles for a total loss of 41 yards.

Ohio State led 13-0 at the half with all but a couple minutes of the half played in a driving rainstorm. Two Aaron Pettrey field goals put Ohio State in the lead, 6-0, and Herron scored from the 4 to cap an 80-yard drive to increase the lead to 13-0.

Illinois couldn't capitalize on a golden opportunity late in the half. A muffed punt gave the ball back to the Illini at the 45, and then a pass interference penalty moved the ball to the



30. But from there the Illini went backward and ended up punting with 36 seconds left to play.

Pettrey's first field goal was set up when junior middle linebacker Rolle, dropping back into a zone coverage, read the play perfectly and picked off Juice Williams early in the first quarter and returned it 39 yards to set Ohio State up with a first-and-10 at the Illinois 46. Five plays later Pettrey connected on his sixth career field goal from at least 50 yards, with this one from 50.

The steady rain throughout turned into a torrential downpour late in the first quarter as Ohio State took possession of the football on its own 8. Someone must have thought "torrential rain means Brandon Saine" because the junior's number was called and he delivered consecutive runs of 19, 5, 10, 13 and 12 yards to drive Ohio State to the Illinois 33. Pettrey delivered again when the drive ended, booting a 46-yarder through the rain drops for a 6-0 lead.

Two 15-yard penalties on Illinois helped Ohio State march 80 yards in six plays in just under three minutes. Herron carried the load on this drive, carrying five times for 34 yards, including the four-yard touchdown rush, his eighth-consecutive game with a touchdown.

A two-yard run by Dan Herron and a 27-yard Pettrey field goal increased the lead to 23-0 heading into the fourth quarter.

A Buckeye fumble as the game was winding down was recorved by the Illini. However, on the first pass of Illinois' drive Hines picked off an Eddie McGee pass, his first throw of the game, marking Hines' first career interception. The Buckeyes drove 42 yards on the ensuing possession, ending with Pryor connecting on a three-yard touchdown pass to Sanzenbacher with 1:18 remaining. Illinois had one last chance to break up the shutout, but Rob Rose sacked McGee for eight yards on the final play of the game.

STAT INFO

Illinois	0
No. 13/11 Ohio State	33
Sept. 26, 2009 - Ohio Stadium	(105,219
ABC	

SCORING	1	2	3	4	E.
Illinois	0	0	0	0	0
Ohio State	3	10	10	7	30

FIRST QUARTER

8:09 OSU Pettrey 50 yd field goal

SECOND QUARTER

12:46 OSU Pettrey 46 yd field goal 7:30 OSU Herron 4 yd run (Pettrey kick)

THIRD QUARTER

10:55 OSU Herron 2 yd run (Pettrey kick)

2:28 OSU Pettrey 27 yd field goal

FOURTH QUARTER

1:18 OSU Sanzenbacher 3 yd pass from Pryor (Pettrey kick)

Team Statistics	ILL	OSU
First downs	14	19
Rushes-yards	34-82	46-236
Passing yards	88	82
Total plays-yards	63-170	59-318
Return yards	132	93
CompAttInt.	15-29-3	8-13-0
Sacks by-yards lost	0-0	5-33
Fumbles-lost	3-0	3-2
Penalties-yards	8-71	4-40
Time of possession	29:00	31:00

Individual Statistics

RUSHING: Illinois-Leshoure, M. 4-25; Ford, J. 5-20; Williams, J. 15-18; Dufrene, D. 6-14; Benn, A. 1-8; McGee, E. 3-minus 3. Ohio State-Saine, Brandon 13-81; Herron, Dan 14-75; Pryor, Terrelle 11-59; Hall, Jordan 7-22; TEAM 1-minus 1.

PASSING: Illinois-Williams, J. 13-25-2-77; McGee, E. 2-4-1-11. Ohio State-Pryor, Terrelle 8-13-0-82.

RECEIVING: Illinois-Benn, A. 4-33; Hoomanawanui, M 2-13; Ramsey, J. 2-11; Ford, J. 2-5; Leshoure, M. 1-7; Cumberland, J. 1-6; Fayson, J. 1-5; Pollard, T. 1-5; Dufrene, D. 1-3. Ohio State-Sanzenbacher, D 3-36; Posey, DeVier 2-22; Saine, Brandon 1-12; Ballard, Jake 1-6; Boren, Zach 1-6.

INTERCEPTIONS: Illinois-None. Ohio State-Rolle, Brian 1-39; Hines, Jermale 1-16; Wilson, L 1-4.

FUMBLES: Illinois-Benn, A. 1-0; Williams, J. 1-0; Pollard, T. 1-0. Ohio State-Pryor, Terrelle 2-1; Small, Ray 1-1.

GAME 5: AT INDIANA

No. 9 Ohio State Sprints Past Indiana, 33-14

Brandon Saine rushes for career-high 113 yards in the victory; Pryor 4 TD's

BLOOMINGTON, Ind. - Terrelle Pryor threw three touchdown passes, Brandon Saine rushed for 113 yards and the defense limited IU to 18 rushing yards to lead Ohio State to a 33-14 win over Indiana Saturday at Memorial Stadium. The win improved Ohio State's records to 4-1 overall and 2-0 in the Big Ten. Indiana drops its second in succession and is 3-2 and 0-2, respectively.

"It's good to get a Big Ten win on the road," Coach Jim Tressel said. "We made some big plays. Our defense played well once again against the rush and we'll need to be very good against the rush next week with Wisconsin coming in. I thought our defense did a good job of setting the tempo and setting us up with good field-position. We missed some chip shots and had a few turnovers in there, but now we get to go back home next week, get better and start preparing for Wisconsin."

Saine, making his first career start, had a career-high 17 carries for his career high rushing total. Additionally, Duron Carter and fullback Zach Boren each caught his first touchdown pass.

The Ohio State defense forced three turnovers and held the Hoosier offense to 228 total yards. Anderson Russell forced a fumble (recovered by Devon Torrence) and had an interception and lineman Todd Denlinger also had an interception. Rob Rose tackled IU punter Chris Hagerup in the end zone for a safety plus had two of the team's seven tackles behind the line of scrimmage.


This was a dedication game, of sorts. Indiana christened its renovated North End Zone Student-Athlete Development Center. The two-year addition to Memorial Stadium enclosed one side of the 52,000 seat stadium, making it somewhat of a mini horseshoe.

Ohio State finds horseshoe stadiums lucky, though, and the Scarlet and Gray led, 24-7, at the half behind three Pryor touchdown passes and 80 and 75 rushing yards by Saine and Pryor, respectively.

After Aaron Pettrey booted a 46-yard field goal to give OSU a quick 3-0 lead, the Buckeyes extended the lead to 10-0 with 7:29 to go in the first quarter. Pryor connected with Carter on a five-yard touchdown pass to cap an eight-play, 78-yard drive. A 30-yard burst around right end by Saine got the drive off to a good start. Pryor hit DeVier Posey for 15 yards on third down to extend it.

Indiana recovered from the deficit. Ben Chappell hit Tandon Doss with a 7-yard touchdown pass to cap a 80-yard drive and close the gap to 10-7 early in the second quarter.

A reverse on the following kickoff netted Ray Small 35 yards and set Ohio State up on the



Indiana 45. Three plays later the lead was 17-7. Pryor rushed for 14, hit Dane Sanzenbacher for 18 yards and then drilled a pass to Posey at the goal line for a 23-yard touchdown.

A second turnover of the half - Denlinger's interception of a Chappell pass at the line of scrimmage - set Ohio State up on the Indiana 38. Four plays later Pryor hit Boren with an eightyard touchdown pass for a 24-7 lead.

Not a whole lot of action in the second half. Rose's safety was the only points of the third quarter. Then Rose nearly had a second safety. He sacked Chappell for a nine-yard loss to the IU 1 on the first play of the fourth quarter. Following the IU punt, Pryor capped a 41-yard drive with a one-yard quarterback sneak that made the score 33-7. Indiana scored its second touchdown of the game with no time left in the game.

Ohio State has now won 16 consecutive Big Ten Conference road games to get to within one of the conference mark of 17 held by Michigan. Ohio State has also won 15 consecutive games over Indiana and hasn't lost in Bloomington since the 1988 season.

STAT INFO

No. 9/9 Ohio State	33
Indiana	0
Oct. 3, 2009 - Memorial Stadium	(51,500)
Big Ten Network	

 SCORING
 1
 2
 3
 4
 F

 Ohio State
 10
 14
 2
 7
 33

 Toledo
 0
 7
 0
 7
 14

FIRST QUARTER

OSU - Pettrey 46 FG 12:10

OSU - Carter 5 pass from Pryor (Pettrey kick) 7:29

SECOND QUARTER

IND - Doss 7 pass from Chappell (Freeland kick) 12:50

OSU - Posey 23 pass from Pryor (Pettrey kick) 11:46

OSU - Boren, Zach 8 pass from Pryor (Pettrey kick)

THIRD QUARTER

OSU - Team safety (Rose) 8:22

FOURTH QUARTER

OSU - Pryor 1 run (Pettrey kick)

IND - Ernest 5 pass from Chappell (Freeland kick)

OSU	Indiana
29	11
47-219	26-18
159	210
16-27-1	20-34-2
74-378	60-228
121	167
3-25	3-35
2-1	2-1
2-15	9-87
34:17	25:43
	29 47-219 159 16-27-1 74-378 121 3-25 2-1 2-15

Individual Statistics

RUSHING: Ohio State-Saine, Brandon 17-113; Pryor, Terrelle 16-63; Hall, Jordan 11-37; Bauserman, Joe 1-0; TEAM 1-minus 1. Indiana-Willis, Darius 11-23; Burgess, Trea 5-16; Doss, Tandon 2-16; Evans, Mitchell 1-3; McCray, D. 1-1; Payton, Bryan 1-0; TEAM 1-minus 14; Chappell, Ben 4-minus 27.

PASSING: Ohio State-Pryor, Terrelle 17-28-1-166. Indiana-Chappell, Ben 20-34-2-210.

RECEIVING: Ohio State-Posey, DeVier 4-51; Sanzenbacher, D 3-32; Carter, Duron 3-16; Small, Ray 2-20; Saine, Brandon 2-19; Thomas, Lamaar 1-10; Ballard, Jake 1-10; Boren, Zach 1-8. Indiana-Doss, Tandon 6-96; Belcher, D. 4-48; Turner, T. 3-25; McCray, D. 2-15; Ernest, Matt 2-11; Evans, Mitchell 2-9; Burgess, Trea 1-6.

INTERCEPTIONS: Ohio State-Russell, A 1-16; Denlinger, Todd 1-14. Indiana-Adkins, Chris 1-9.

FUMBLES: Ohio State-Pryor,1-0; Bauserman, 1-1. Indiana-Turner 1-0; Doss 1-1.

NOTING THE INDIANA GAME

OHIO STATE POSTGAME NOTES

- Ohio State has won 16 consecutive Big Ten road games, one shy of the record held by Michigan who won 17 in a row from 1988-92.
- Ohio State is 812-308-53 in its 120th season of play. The win total ranks fifth all-time among FBS schools.
- Ohio State is 452-189-28 in Big Ten play all-time.
- Since 1950, the Buckeyes boast the second-best winning percentage among FBS schools at .7560 (490-153-15), just behind Oklahoma who boasts a .7565 win percentage.
- Jim Tressel's record with the Buckeyes is 87-20 and his career record is 222-77-2. Tressel's 222 victories rank fourth among active FBS coaches.
- Ohio State is 15-10 in night games and 8-3 in Big Ten night games under Tressel.
- The Buckeyes are 27-13 on the road in night games since 1959 and 33-16 in night games all-time.
- Ohio State boasts a record of 357-125-28 in games played in October and 114-62-8 on the road in October.
- Ohio State is 61-32-5 in Big Ten road openers and 196-77-10 all-time in Big Ten road games.
- Under Jim Tressel, the Buckeyes are 6-3 in Big Ten road openers and 26-7 in Big Ten road games overall.
- The Buckeyes are 426-130-14 all-time as a Top 25 team.
- Jim Tressel is now 75-6 when leading at the half and 80-6 when leading going into the fourth quarter in his Ohio State career.

SERIES NOTES

• Saturday was the 83rd meeting between the two schools and the first since 2006.

- Ohio State leads the all-time series with Indiana, 66-12-5 and has a 24-2-1 advantage in Bloomington.
- The Buckeyes have won 15-straight games over the Hoosiers.
- IU has not defeated Ohio State since the 1988 season.
- Jim Tressel is 7-0 against the Hoosiers in his Ohio State career, winning by an average margin of victory of 26.2 points.

OFFENSIVE NOTES

- Junior running back Brandon Saine made his first career start at running back. He rushed for a career-high 113 yards - the first 100-yard game of his career - on a career-high 17 carries.
- True freshman wide receiver Duron Carter caught his first career touchdown pass, a 5 yard slant from Pryor, in the first quarter.
- Freshman fullback Zach Boren caught his first touchdown pass in the second quarter, an 8-yarder from Pryor. It marked the first touchdown reception by a Buckeye fullback since Jamar Martin against Akron Sept. 8, 2001.
- Quarterback Terrelle Pryor is 12-2 as Ohio State's starting quarterback.
- Pryor completed passes to eight different receivers the most this season.
- After netting 222 yards of total offense against the Hoosiers, Terrelle Pryor eclipsed 3,000 yards for his career and moved into 21st place on Ohio State's all-time list with 3,094 yards, passing Antonio Pittman (2,945) and Carlos Snow (2,974). Pepe Pearson is 20th with 3,142 yards.
- Terrelle Pryor has accounted for 29 of Ohio State's 48 offensive touchdowns (60.4 percent) since becoming the starter in the fourth game of the 2008 season (20 passing, 8 rushing, 1 receiving). He has accounted for 11 of Ohio State's 16 scores this season.

DEFENSIVE NOTES

- Ohio State has held opponents to fewer than 21 points 44 times since 2006, the best among FBS teams. Ohio State is 41-3 in those games.
- Ohio State's defense has allowed 13, 82 and 18 yards rushing over the last three games, an average of 37.6 ypg.
- Ohio State's defense had its 9-quarter scoreless streak snapped when Ben Chappell hit Tandon Doss for a 7-yard touchdown pass in the second quarter.
- Senior defensive lineman Todd Denlinger intercepted his first career pass in the second quarter, returning it 14 yards.
- Senior defensive back Anderson Russell picked off his first pass of the season in the third quarter.
- Senior defensive lineman Rob Rose recorded his first career safety in the third quarter when he tackled punter Chris Hagerup after a bad snap.

SPECIAL TEAMS NOTES

 Senior punter Jon Thoma pinned Indiana inside their own 20 on three different occasions.

MISCELLANEOUS NOTES

- Ohio State's offensive captain was running back Brandon Saine.
- Dexter Larimore was the fourth captain today in place of Kurt Coleman.



Ohio State Combined Team Statistics (as of Oct 05, 2009) All games

Sep 5, 2009 NAV Sep 12, 2009 SOU	THERN CALIFORNIA DLEDO IOIS	Score W 31-27 L 15-18 W 38-0 W 30-0 W 33-14	Att. 105092 106033 71727 105219 51500	Record: All games Conference Non-Conference Tenner Statistics	Overall 4-1 2-0 2-1		Away Neutral 1-0 1-0 1-0 0-0 0-0 1-0 SU OPP
Rushing Pryor, Terrelle Saine, Brandon Herron, Dan Hall, Jordan Thomas, Lamaar Bauserman, Joe Sanzenbacher, D Gantz, Joe Martin, Jermil TEAM Total Opponents	9p att gain loss 5 55 369 71 5 49 301 7 4 64 238 5 3 25 108 5 5 1 6 0 3 4 13 8 5 1 4 0 1 1 1 0 2 4 5 0 6 5 206 1040 104 5 157 577 160	294 6.0 0 233 3.6 5 103 4.1 0 6 6.0 0 5 1.2 0 4 4.0 0 1 1.0 0 -2 -2.0 0 -6 -1.2 0 936 4.5 8	lg avg/g 43 59.6 31 58.8 18 58.2 17 34.3 6 1.2 7 1.7 4 0.8 1 1.0 0 -2.0 0 -1.5 43 187.2 29 83.4	FIRST DOWNS Rushing Passing Penalty RUSHING YARDAI Rushing Attempts Average Per Rush Average Per Gam TDs Rushing PASSING YARDAI Att-Comp-Int Average Per Pass Average Per Catc Average Per Gam TDs Passing	e GE	9 2 18 18 124-7 1:	7.3 5.5 2.8 10.4 2.0 169.2 8 4
Passing Pryor, Terrelle Bauserman, Joe Total Opponents Receiving Posey, DeVier Sanzenbacher, D Saine, Brandon	gp effic comp-att-ii 5 135.41 67-115-5 3 90.18 4-9-0 5 132.13 71-124-5 5 97.56 81-153-8 gp no. yds avg 5 19 214 11.3 5 15 309 20.6 5 9 103 11.4	5 58.3 861 44.4 49 5 57.3 910 6 52.9 846 1 td lg avg/g 8 2 34 42.8 6 4 76 61.8		TOTAL OFFENSE Average Per Play Average Per Gam KICK RETURNS: # PUNT RETURNS: #- INT RETURNS: #- FUMBLES-LOST PENALTIES-Yards PUNTS-AVG TIME OF POSSES	-Yards #-Yards ′ards	36 13-3 14- 8- 23-1 18-3	146 1263 5.6 4.1 9.2 252.6 140 27-577 1-3 92 5-91 7-3 9-4 7-6 29-248
Carter, Duron Ballard, Jake Herron, Dan Small, Ray Stoneburner, J Boren, Zach Thomas, Lamaar Total Opponents	gp no. yds avg 5 19 214 11.3 5 15 309 20.6 5 9 103 11.4 5 8 58 7.2 5 6 71 11.8 4 5 34 6.8 4 4 67 16.8 5 2 30 15.0 5 2 14 7.0 5 71 910 12.8 5 81 846 10.4	2 1 12 11.6 3 0 19 14.2 6 0 19 8.5 6 0 28 16.8 0 17 6.0 1 8 2.8 0 10 2.0 1 8 76 182.0		Interceptions Coleman, Kurt Homan, Ross Hines, Jermale Russell, A Sweat, Andrew Wilson, L	rsions	27.	166
Field Goals Pettrey, Aaron	fg pct. 01-19 20 10-13 76.9 1-1 4	0-29 30-39 40-49 4-6 0-1 3-3	50-99 lg blk 2-2 52 0	Rolle, Brian Denlinger, Todd Punting	i 1 1 no. v	39 39.0 0 14 14.0 0	39
Scoring Pettrey, Aaron Herron, Dan Sanzenbacher, D	- 10-13 15-16 5 - -		dxp saf pts 45 30	Thoma, Jon Buchanan, Ben Punt Returns	14 5 4 1 no.	41 38.6 53 71 42.8 51	1 10 9 2 0 0 2 0 1 0
Pryor, Terrelle Posey, DeVier Boren, Zach Carter, Duron TEAM Rolle, Brian	4		24 18 12 6 6 - 2 4	Small, Ray Sanzenbacher, D Posey, DeVier Total Opponents	11 2 1 14 1	yds avg td 43 3.9 0 17 8.5 0 5 5.0 0 65 4.6 0 3 3.0 0	10 15 5 15
Total Opponents	16 10-13 15-16 8 1-2 6-6	1 1-2	1 - 2 1 2 147 - 59	Kick Returns Thomas, Lamaar Saine, Brandon Small, Ray Posey, DeVier Total Opponents	no. 9 2 1 1 13 27	yds avg td 216 24.0 0 54 27.0 0 46 46.0 0 24 24.0 0 340 26.2 0 577 21.4 0	32 38 35 24 38
				All Purpose Saine, Brandon Sanzenbacher, D Total Opponents	g rush 5 294 5 4 5 936 5 417	rcv pr kr 103 0 54 309 17 0 910 65 340 846 3 577	0 330 66.0
				Total Offense Pryor, Terrelle Saine, Brandon Total Opponents	5 5	49 294 330 936 9	ass total avg/g 161 1159 231.8 0 294 58.8 10 1846 369.2 146 1263 252.6
## Defensive Leaders 36 Rolle, Brian	gp ua 5 11	26 37	tfl/yds 1.5-2	. 1-39	fense brup qbh	Fumbles rcv-yds	blkd ff kick saf
4 Coleman, Kurt 51 Homan, Ross 7 Hines, Jermale 21 Russell, A Total Opponents	4 19 5 13 5 10 5 10 5 168 5 195	14 27 8 19 7 17 169 337	1.0-1 1.0-7 0.5-0 27-139 24-90	1.0-7 1.0-7 1-16 12-90 6-48 1-10 12-90 12-90 12-90 12-90 13-90 14-90 15-91	1	2-0 1-0 4-0 3-0	8 2



Ohio State Individual Season/Career Statistics (as of Oct 05, 2009) All games

		SEAS	SON								CA	REER						
Rushing	gp	att	gain loss	net	avg	td	lg	avg/g		gp	att	gain	loss	net	avg	td	lg	avg/g
Pryor, Terrelle	5	55	369 71	298	5.4		43	59.6		18	194	1222	293	929	4.8	9	43	51.6
Saine, Brandon	5	49	301 7	294			31	58.8		28	135	661	35	626	4.6	3	37	22.4
Herron, Dan	4	64	238 5	233	3.6		18	58.2		15	153	690	18	672	4.4	11	49	44.8
Hall, Jordan	3	25	108 5	103			17	34.3		3	25	108	5	103	4.1	0	17	34.3
Thomas, Lamaar	5	1	6 0	6		0	6	1.2		15	1	6	0	6	6.0	0	6	0.4
Bauserman, Joe	3	4	13 8	5		0	7	1.7		8	7	29	8	21	3.0	0	8	2.6
Sanzenbacher, D	5	1	4 0	4	4.0	0	4	0.8		28	1	4	0	4	4.0	0	4	0.1
Gantz, Joe	1	1	1 0	1		0	1	1.0		6	5	7	0	7	1.4	0	3	1.2
Martin, Jermil	1	1	0 2	-2		0	0	-2.0		1	1	0	2	-2	-2.0	0	0	-2.0
TEAM	4	5	0 6		-1.2	0	0	-1.5		51	31	0	75	-75	-2.4	0	0	-1.5
Total			1040 104	936	4.5			187.2		JI	31	U	75	-13	-Z. 4	U	U	-1.5
		157	577 160	417			43 29	83.4										
Opponents	3	101	377 100	417	2.1	4	29	03.4										
Passing	gp	effic				ds t		lg avg/g		gp	effic		o-att-int	pct	yds		Ις	
Pryor, Terrelle		135.41						76 172.2		18	141.95		-280-9	59.6	2172		76	
Bauserman, Joe	3	90.18		44				19 16.3		8	86.43	3 7-	15-0	46.7	71	0	19	8.9
Total	5	132.13						76 182.0										
Opponents	5	97.56	81-153-	3 52	.9 84	46	4	85 169.2										
Receiving	gp	no.	yds av		lg a	avg/g				gp	no.	yds	avg	td	lg	avg/g		
Posey, DeVier	5	19	214 11.			42.8				17	30	331	11.0	3	34	19.5		
Sanzenbacher, D	5	15	309 20.			61.8				28	48	670	14.0	6	76	23.9		
Saine, Brandon	5	9	103 11.			20.6				28	24	300	12.5	1	44	10.7		
Carter, Duron	5	8	58 7.	2 1	12	11.6				5	8	58	7.2	1	12	11.6		
Ballard, Jake	5	6	71 11.	3 0	19	14.2				43	26	298	11.5	3	25	6.9		
Herron, Dan	4	5	34 6.	3 0	19	8.5				15	11	63	5.7	0	19	4.2		
Small, Ray	4	4	67 16.	3 0	28	16.8				36	50	551	11.0	3	60	15.3		
Stoneburner, J	5	2	30 15.	0 (17	6.0				5	2	30	15.0	0	17	6.0		
Boren, Zach	5	2	14 7.) 1	8	2.8				5	2	14	7.0	1	8	2.8		
Thomas, Lamaar	5	1	10 10.	0 (10	2.0				15	5	39	7.8	0	16	2.6		
Total	5	71	910 12.			82.0												
Opponents	5	81	846 10.	1 4	85 1	169.2												
Total Offense		lays	rush pas						<u>g</u>				pass	total	avg/g	<u> </u>		
Pryor, Terrelle		170	298 86						18				2172	3101	172.3			
Saine, Brandon	5	49		294					28			626	0	626	22.4			
Herron, Dan	4	64	233						15			672	0	672	44.8			
Hall, Jordan	3	25	103						3			103	0	103	34.3			
Bauserman, Joe	3	13	5 4						8		22	21	71	92	11.5			
Thomas, Lamaar	5	1	6						15		1	6	0	6	0.4			
Sanzenbacher, D	5	1	-) 4					28		1	4	0	4	0.1			
Gantz, Joe	1	1) 1					6		5	7	0	7	1.2			
Martin, Jermil	1	1) -2					1		1	-2	0	-2	-2.0			
TEAM	4	5) -6					51		35	-75	0	-75	-1.5	,		
Total		330	936 91															
Opponents	5	310	417 84	1263	252.6	6												
		1		PAT		I							PAT					
Scoring	td	fg			pass	dxb	saf	pts	td	fg	ık	ick		cv pass	axb s	af ı	ots	
Pettrey, Aaron)-13			-	-	-	45	-			1-75	-		-		46	
Herron, Dan	_	-	-			-	-	30	11			-	-		-		66	
Sanzenbacher, D		-				-		24	6				-		-		36	
Pryor, Terrelle	-	_	_			_		18	10			_	_	- 0-2	-		60	
Posey, DeVier	_	-			_	-	_	12	3			_	_		_		18	
Boren, Zach		-	-		_		_	6	1	_		-	-		_	_	6	
Carter, Duron		-	-		_	_		6	1	-		-	-				6	
	-				-	-	2	4		-			0-2		-	2		
TEAM Della Brian		-	-		-	-			-	-		-			-	3	6	
Rolle, Brian		-			-	1	- 2	2	-	-		-	-		1	-	2	
Total)-13	15-16		1-2	1	2	147 59										
Opponents	8 1	-2	6-6	· 1	1-2	-	-	อช										



Ohio State Individual Season/Career Statistics (as of Oct 05, 2009) All games

Coleman, Kurt				SEA	SON							CARE	ER					
Small, Ray	Punt Returns		no.	yds	avg	td	lq			no.	yds	avg	td	lg				
Sanzenbeicher, D. 2	Small, Rav						10				560			80				
Possy, DeVier													0					
Total						0							0					
Components			14				15											
Thomas, Lamaar	Opponents		1															
Saine, Brandon 2 54 27 0 0 38 13 255 19,6 0 39 Poesy, DeVire 1 24 24 0 0 24 1 24 24 0 0 24 1 24 24 0 0 24 1 24 24 0 0 24 1 24 24 0 0 24 1 24 24 0 0 24 1 24 24 0 0 24 1 24 24 0 0 24 1 24 24 0 0 24 1 24 24 0 24 1 24 24 0 24 1 24 24 0 24 1 24 24 24 0 24 24 24 24			no.			td	lg				yds		td	lg				
Posey, DeVier	Thomas, Lamaar		9			0	32				561	22.4	0					
Small, Ray	Saine, Brandon		2			0				13		19.6	0	39				
Total	Posey, DeVier		1			0						24.0	0					
Interceptions										23	437	19.0	0	35				
Interceptions																		
Coleman, Kurt	Opponents		27	577	21.4	0	43											
Denlinger, Todd	Interceptions			yds	avg		lg				yds			lg				
Hines, Jermelle 1 1 16 16 0 0 16 1 1 16 10 0 16 ROBIG, Briain 1 39 39.0 0 39 2 2 46 23.0 0 39 Wilson, L 1 4 4 0.0 4 4 2 2 28 14.0 0 24 Homan, Ross 1 3 30 0 3 3 2 2 8 4.0 0 5 5 Homan, Ross 1 3 30 0 3 3 2 8 4.0 0 5 5 Homan, Ross 1 1 0 0.0 0 10 0 1 0 0 0 0 0 1 0 0 0 0						-												
Rolle, Brian 1 39 39 0 0 39 Wilson, L 1 4 4 0 0 4 2 28 14 0 0 24 Homan, Ross 1 3 3 0 0 3 3 2 8 4 0 0 5 Sweat, Andrew 1 0 0 0 0 0 16 Total Opponents 5 91 18.2 0 51 Total Opponents 0 0 0 0 0 0 0 All Purpose 1 0 0 0 0 0 0 0 All Purpose 2 28 4 6 70 Total Opponents 0 0 0 0 0 0 0 All Purpose 3 1 3 3 0 0 33 Balanda, Jaha 1 1 3 3 9 2 11 5 0 39 All Purpose 1 1 3 3 9 3 0 0 4 451 90.2 Sance Brandon 5 298 0 0 0 0 288 596 Balanda, Jaha 1 2 2 8 4 6 70 Total O 0 0 0 0 0 0 288 596 Balanda, Jaha 1 3 3 0 0 8 3 5 9 8 18 9.2 Sance Brandon 5 298 0 0 0 0 0 287 66.8 Tomas, Lamaar 5 6 1 0 0 214 5 24 0 243 48.6 Tomas, Lamaar 5 6 1 0 0 214 5 24 0 243 48.6 Tomas, Lamaar 5 6 0 0 0 0 0 0 0 0 0 0 0 0 0 0 0 0 0 0																		
Wilson, L																		
Homan, Ross																		
Sweat, Andrew 1	·																	
Russell A																		
Total 8 92 11,5 0 39 39 39 39 39 39 30 39 39	,																	
Fumble Returns							16			4	31	7.8	0	16				
Fumble Returns																		
Total	Opponents		5	91	18.2	U	51											
All Purpose	Fumble Returns									no.	yds	avg	td	lg				
All Purpose																		
Saine, Brandon 5 294 103 0 54 0 451 90.2 28 626 300 0 255 0 1181 42.2	Opponents		U	U	0.0	U	U											
Sanzenbacher, D 5 4 309 17 0 0 330 66.0 28 4 670 17 0 0 691 24.7 Pryor, Terrelle 5 298 0 0 0 0 0 298 59.6 18 929 5 0 0 0 0 344 51.9 Herron, Dan 4 23 34 0 0 0 267 66.8 15 672 63 0 73 0 808 53.9 Posey, DeVier 5 0 214 5 24 0 243 48.6 17 0 331 9 24 0 364 21.4 Thomas, Lamaar 5 6 10 0 216 0 232 46.4 15 6 39 0 561 0 606 40.4 Small, Ray 4 0 67 43 46 0 156 39.0 36 48 551 560 437 0 1596 44.3 Hall, Jordan 3 103 0 0 0 0 103 34.3 3 103 0 0 0 0 0 103 34.3 Ballard, Jake 5 0 71 0 0 0 71 14.2 43 103 0 298 0 0 0 0 0 103 34.3 Ballard, Jake 5 0 71 0 0 0 71 14.2 43 10 298 0 0 0 0 298 6.9 Carter, Duron 5 0 58 0 0 0 0 39 39 7.8 27 0 0 0 0 0 46 46 1.7 Stoneburner, J 5 0 30 0 0 0 39 39 7.8 27 0 0 0 0 0 46 46 1.7 Stoneburner, J 5 0 30 0 0 0 16 16 3.2 22 0 0 0 0 0 47 31 78 22 Denlinger, Todd 5 0 0 0 0 14 14 2.8 40 0 0 0 0 14 14 0 0 0 14 14 2.8 Bauserman, Joe 3 5 0 14 0 0 0 14 12.8 5 0 14 0 0 0 0 14 12.8 Bauserman, Joe 3 5 0 0 0 0 0 0 1 1 1.0 6 7 0 0 0 0 1 1.0 6 7 0 0 0 0 7 1.2 Mirtin, Jermil 1 -2 0 0 0 0 0 0 1 1.0 6 7 0 0 0 0 0 0 0 0 0 0 0 0 0 0 0 0 0	All Purpose	g								g								
Pryor, Terrelle 5 298 0 0 0 298 59.6 18 929 5 0 0 0 934 51.9 Herron, Dan 4 233 34 0 0 267 66.8 15 672 63 0 73 0 808 53.9 Posey, DeVier 5 0 214 5 24 0 243 48.6 17 0 331 9 24 0 364 21.4 Thomas, Lamaar 5 6 10 0 216 0 232 46.4 15 6 39 0 561 0 606 40.4 Small, Ray 4 0 67 43 46 0 156 39.0 36 48 551 560 437 0 1596 44.3 Hall, Jordan 3 10 0 0 10 13 34.3 3 103					-													
Herron, Dan 4 233 34 0 0 267 66.8 15 672 63 0 73 0 808 53.9 Posey, DeVier 5 0 214 5 24 0 243 48.6 17 0 331 9 24 0 364 21.4 Thomas, Lamaar 5 6 10 216 0 232 46.4 15 6 39 0 561 0 606 40.4 Small, Ray 4 0 67 43 46 0 156 39.0 36 48 551 560 437 0 1596 44.3 Hall, Jordan 3 103 0 0 0 10 34.3 3 103 0 0 0 10 34.3 Ballard, Jake 5 0 71 0 0 0 5 10 0 0 0 298 <td></td> <td>-</td> <td></td> <td></td> <td></td> <td>-</td> <td></td> <td></td> <td></td>											-				-			
Posey, DeVier 5																		
Thomas, Lamaar 5 6 10 0 216 0 232 46.4 15 6 39 0 561 0 606 40.4 Small, Ray 4 0 67 43 46 0 156 39.0 36 48 551 560 437 0 1596 44.3 Hall, Jordan 3 103 0 0 0 0 103 34.3 3 103 0 0 0 0 103 34.3 Ballard, Jake 5 0 71 0 0 0 71 14.2 43 0 298 0 0 0 298 6.9 Carter, Duron 5 0 58 0 0 0 0 58 11.6 5 0 58 0 0 0 0 58 11.6 Stoneburner, J 5 0 30 0 0 0 39 39 7.8 27 0 0 0 0 0 46 46 1.7 Stoneburner, J 5 0 30 0 0 0 30 6.0 5 0 30 0 0 0 30 6.0 Stoneburner, J 5 0 0 0 0 0 16 16 3.2 22 0 0 0 0 0 0 16 16 0.7 Russell, A 5 0 0 0 0 0 16 16 3.2 36 0 0 0 0 47 31 78 2.2 Denlinger, Todd 5 0 0 0 0 14 14 2.8 40 0 0 0 0 14 14 0.3 Boren, Zach 5 0 14 0 0 0 14 2.8 5 0 14 0 0 0 14 2.8 Bauserman, Joe 3 5 0 0 0 0 0 14 1.2 8 40 8 37 0 0 0 0 2 1 2.6 Wilson, L 5 0 0 0 0 0 1 1 1.0 6 7 0 0 0 0 2 2 2.0 Gantz, Joe 1 1 0 0 0 0 0 1 1.0 6 7 0 0 0 0 0 1 1 2.0 Gantz, Joe 1 1 0 0 0 0 0 0 0 0 0 0 0 0 0 0 0 0 0						,												
Small, Ray 4 0 67 43 46 0 156 39.0 36 48 551 560 437 0 1596 44.3 Hall, Jordan 3 103 0 </td <td></td>																		
Hall, Jordan 3 103 0 0 0 0 103 34.3 3 103 0 0 0 0 103 34.3 3 3 103 0 0 0 0 103 34.3 8 18 1 1 1 1 1 1 1 1 1 1 1 1 1 1 1 1 1													_					
Ballard, Jake 5 0 71 0 0 0 71 14.2 43 0 298 0 0 0 298 6.9 Carter, Duron 5 0 58 0 0 0 58 11.6 5 0 58 0 0 0 58 11.6 Rolle, Brian 5 0 0 0 0 39 39 7.8 27 0 0 0 0 46 46 1.7 Stoneburner, J 5 0 30 0						4							5					
Carter, Duron 5 0 58 0 0 0 0 58 11.6 5 0 58 0 0 0 0 58 11.6 Rolle, Brian 5 0 0 0 0 39 39 7.8 27 0 0 0 0 0 46 46 46 1.7 Stoneburner, J 5 0 30 0 0 0 30 6.0 5 0 30 0 0 0 0 30 6.0 Funes, Jermale 5 0 0 0 0 16 16 3.2 22 0 0 0 0 0 16 16 0.7 Russell, A 5 0 0 0 0 16 16 3.2 36 0 0 0 0 47 31 78 2.2 Denlinger, Todd 5 0 0 0 0 14 14 2.8 40 0 0 0 0 0 14 14 0.3 Boren, Zach 5 0 14 0 0 0 14 2.8 5 0 0 0 0 0 14 2.8 5 0 0 14 0 0 0 0 14 2.8 Bauserman, Joe 3 5 0 0 0 0 0 5 1.7 8 21 0 0 0 0 0 14 2.8 Bauserman, Joe 3 5 0 0 0 0 0 5 1.7 8 21 0 0 0 0 0 21 2.6 Wilson, L 5 0 0 0 0 0 4 4 4 0.8 37 0 0 0 0 0 28 28 28 0.8 Homan, Ross 5 0 0 0 0 0 3 3 0.6 35 0 0 0 0 0 28 28 28 0.8 Homan, Ross 5 0 0 0 0 0 0 1 1 1.0 6 7 0 0 0 0 2 2 2.0 TeAM 4 -6 0 0 0 0 0 -2 2.0 1 -2 0 0 0 0 0 0 2 2 2.0 1 1 -2 0 0 0 0 0 0 2 2 2.0 1 1 -7 Total 5 936 910 65 340 92 2343 468.6 Opponents 5 417 846 3 577 91 1934 386.8																		
Rolle, Brian 5 0 0 0 39 39 7.8 27 0 0 0 46 46 1.7 Stoneburner, J 5 0 30 0 0 0 30 6.0 Hines, Jermale 5 0 0 0 16 16 3.2 22 0 0 0 16 16 0.7 Russell, A 5 0 0 0 16 16 3.2 36 0 0 0 16 16 0.7 Russell, A 5 0 0 0 14 14 2.8 40 0 0 0 14 14 0.3 Denlinger, Todd 5 0 14 0 0 0 14 2.8 40 0 0 0 14 1.4 1.8 1.8 21 0 0 0 14 2.8 1.8 21 0		-	-		-		-	-			-			-	-	-		
Stoneburner, J 5 0 30 0 0 0 30 6.0 Hines, Jermale 5 0 0 0 16 16 3.2 22 0 0 0 16 16 0.7 Russell, A 5 0 0 0 16 16 3.2 36 0 0 0 47 31 78 2.2 Denlinger, Todd 5 0 0 0 14 14 2.8 40 0 0 0 14 14 0.3 Boren, Zach 5 0 14 0 0 0 14 2.8 5 0 14 0 0 0 14 2.8 Bauserman, Joe 3 5 0 0 0 5 1.7 8 21 0 0 0 21 2.6 Wilson, L 5 0 0 0 0 3 <																		
Hines, Jermale 5 0 0 0 0 16 16 3.2 22 0 0 0 0 0 16 16 0.7 Russell, A 5 0 0 0 0 16 16 3.2 36 0 0 0 47 31 78 2.2 Denlinger, Todd 5 0 0 0 0 14 14 2.8 40 0 0 0 0 14 14 0.3 Boren, Zach 5 0 14 0 0 0 14 2.8 5 0 14 0 0 0 0 14 2.8 Bauserman, Joe 3 5 0 0 0 0 0 5 1.7 8 21 0 0 0 0 0 21 2.6 Wilson, L 5 0 0 0 0 0 4 4 0.8 37 0 0 0 0 0 28 28 0.8 Homan, Ross 5 0 0 0 0 0 3 3 0.6 35 0 0 0 0 0 28 28 0.8 Homan, Ross 5 0 0 0 0 0 1 10 0 0 0 1 20 0 0 0 0 0 0 0																		
Russell, A 5 0 0 0 0 16 16 3.2 36 0 0 0 0 47 31 78 2.2 Denlinger, Todd 5 0 0 0 0 14 14 2.8 40 0 0 0 0 14 14 0.3 Boren, Zach 5 0 14 0 0 0 14 2.8 5 0 14 0 0 0 14 2.8 Bauserman, Joe 3 5 0 0 0 0 5 1.7 8 21 0 0 0 0 21 2.6 Wilson, L 5 0 0 0 0 0 4 4 0.8 37 0 0 0 0 28 28 0.8 Homan, Ross 5 0 0 0 0 0 3 3 0.6 35 0 0 0 0 0 28 28 0.8 Homan, Ross 5 0 0 0 0 0 1 1.0 6 7 0 0 0 0 7 1.2 Martin, Jermil 1 -2 0 0 0 0 0 -2 -2.0 1 -2 0 0 0 0 0 -2 -2.0 TeAM 4 -6 0 0 0 0 0 -6 -1.5 51 -75 0 0 -14 0 -89 -1.7 Total 5 936 910 65 340 92 2343 468.6 Opponents 5 417 846 3 577 91 1934 386.8 Field Goals att good long blkd att good long blkd Pettrey, Aaron 13 10 52 0 Total 13 10 52 0											-				-			
Denlinger, Todd 5 0 0 0 14 14 2.8 40 0 0 0 14 14 0.3 Boren, Zach 5 0 14 0 0 0 14 2.8 Bauserman, Joe 3 5 0 0 0 5 1.7 8 21 0 0 0 0 21 2.6 Wilson, L 5 0 0 0 4 4 0.8 37 0 0 0 0 21 2.6 Wilson, L 5 0 0 0 4 4 0.8 37 0 0 0 22 28 28 0.8 Homan, Ross 5 0 0 0 0 1 1.0 6 7 0 0 0 7 1.2 Martin, Jermil 1 -2 0 0 0 -6 -1.5 51 <td></td> <td></td> <td></td> <td></td> <td>-</td> <td></td>					-													
Boren, Zach 5 0 14 0 0 0 14 2.8 5 0 14 0 0 0 0 14 2.8 Bauserman, Joe 3 5 0 0 0 0 0 5 1.7 8 21 0 0 0 0 0 21 2.6 Wilson, L 5 0 0 0 0 0 4 4 0.8 37 0 0 0 0 0 28 28 0.8 Homan, Ross 5 0 0 0 0 0 3 3 0.6 35 0 0 0 0 0 8 8 0.2 Gantz, Joe 1 1 0 0 0 0 1 1.0 6 7 0 0 0 0 0 7 1.2 Martin, Jermil 1 -2 0 0 0 0 0 -2 -2.0 1 -2 0 0 0 0 0 0 -2 -2.0 TEAM 4 -6 0 0 0 0 0 -6 -1.5 51 -75 0 0 -14 0 -89 -1.7 Total 5 936 910 65 340 92 2343 468.6 Opponents 5 417 846 3 577 91 1934 386.8 Field Goals att good long blkd att good long blkd Pettrey, Aaron 13 10 52 0 Total 13 10 52 0			-		-							-		-				
Bauserman, Joe 3 5 0 0 0 0 5 1.7 8 21 0 0 0 0 0 21 2.6 Wilson, L 5 0 0 0 0 4 4 0.8 37 0 0 0 0 0 28 28 0.8 Homan, Ross 5 0 0 0 0 0 3 3 0.6 35 0 0 0 0 0 8 8 0.2 Gantz, Joe 1 1 0 0 0 0 1 1.0 6 7 0 0 0 0 0 7 1.2 Martin, Jermil 1 -2 0 0 0 0 0 -2 -2.0 1 -2 0 0 0 0 0 -2 -2.0 TEAM 4 -6 0 0 0 0 0 -6 -1.5 51 -75 0 0 -14 0 -89 -1.7 Total 5 936 910 65 340 92 2343 468.6 Opponents 5 417 846 3 577 91 1934 386.8 Field Goals att good long blkd Pettrey, Aaron 13 10 52 0 Total 13 10 52 0																		
Wilson, L 5 0 0 0 0 4 4 0.8 37 0 0 0 0 0 28 28 0.8 Homan, Ross 5 0 0 0 0 0 1 3 3 0.6 35 0 0 0 0 0 8 8 0.2 Gantz, Joe 1 1 0 0 0 0 1 1.0 6 7 0 0 0 0 0 7 1.2 Martin, Jermil 1 -2 0 0 0 0 0 -2 -2.0 1 -2 0 0 0 0 0 -2 -2.0 TEAM 4 -6 0 0 0 0 0 -6 -1.5 51 -75 0 0 -14 0 -89 -1.7 Total 5 936 910 65 340 92 2343 468.6 Opponents 5 417 846 3 577 91 1934 386.8 Field Goals att good long blkd att good long blkd Pettrey, Aaron 13 10 52 0 32 25 54 0					-						-			-	-	-		
Homan, Ross 5 0 0 0 0 3 3 0.6 35 0 0 0 0 0 8 8 0.2 Gantz, Joe 1 1 0 0 0 0 1 1.0 6 7 0 0 0 0 7 1.2 Martin, Jermil 1 -2 0 0 0 0 -2 -2.0 1 -2 0 0 0 0 0 -2 -2.0																		
Gantz, Joe 1 1 0 0 0 0 1 1.0 6 7 0 0 0 0 0 7 1.2 Martin, Jermil 1 -2 0 0 0 0 0 -2 -2.0 1 -2 0 0 0 0 0 -2 -2.0 TEAM 4 -6 0 0 0 0 0 -6 -1.5 51 -75 0 0 -14 0 -89 -1.7 Total 5 936 910 65 340 92 2343 468.6 Opponents 5 417 846 3 577 91 1934 386.8 Field Goals att good long blkd att good long blkd Pettrey, Aaron 13 10 52 0 Total 13 10 52 0																		
Martin, Jermil 1 -2 0 0 0 -2 -2.0 1 -2 0 0 0 -2 -2.0 TEAM 4 -6 0 0 0 -6 -1.5 51 -75 0 0 -14 0 -89 -1.7 Total 5 936 910 65 340 92 2343 468.6 Opponents 5 417 846 3 577 91 1934 386.8 Field Goals att good long blkd Pettrey, Aaron 13 10 52 0 Total 13 10 52 0																		
TEAM 4 -6 0 0 0 -6 -1.5 51 -75 0 0 -14 0 -89 -1.7 Total 5 936 910 65 340 92 2343 468.6 Opponents 5 417 846 3 577 91 1934 386.8 Field Goals att good long blkd att good long blkd Pettrey, Aaron 13 10 52 0 32 25 54 0 Total 13 10 52 0 32 25 54 0					-							-			-			
Total 5 936 910 65 340 92 2343 468.6 Opponents 5 417 846 3 577 91 1934 386.8 Field Goals att good long blkd att good long blkd Pettrey, Aaron 13 10 52 0 32 25 54 0 Total 13 10 52 0 <td></td>																		
Opponents 5 417 846 3 577 91 1934 386.8 Field Goals att good long blkd Pettrey, Aaron 13 10 52 0 Total 13 10 52 0						34				J .		3		•		J	- 00	
Pettrey, Aaron 13 10 52 0 Total 13 10 52 0																		
Pettrey, Aaron 13 10 52 0 Total 13 10 52 0	Field Goals		at	t aon	d lo	na	blkd			att	good	lona	hl	kd				
Total 13 10 52 0											25							
										Ų <u></u>	_0	01		-				
	Opponents						0											



Ohio State Individual Season/Career Statistics (as of Oct 05, 2009) All games

		SI	EASC	N								CAR	EER	
Punting			n	0.	yds	avg	lg	blk		no.	yds	avg	lg	blk
Thoma, Jon			•	14	541	38.6	53	0		17	609	35.8	53	0
Buchanan, Ben				4	171	42.8	51	0		4	171	42.8	51	0
Total			•	18	712	39.6	53	0						
Opponents			(34 1	335	39.3	50	0						
Kickoffs	no	yds	avg	tb	ob					no.	yds	avg	tb	ob
Pettrey, Aaron	29	1907	65.8	2	0					181	11522	63.7	58	0
Sanzenbacher, D	1	59	59.0	0	0					1	59	59.0	0	0
Total	30	1966	65.5	2	0									
Opponents	14	806	57.6	0	1									

## Defensive Leaders	gp	ua		total		sack	int p	bu	fr	ff	blk	gp	ua	a	total	tfl	sack	int p	bu	fr	ff blk
36 Rolle, Brian	5	11	26	37	1.5		1					27	29	46	75	4.5	1.0	2			
4 Coleman, Kurt	4	19	10	29	0.0		1	1		3		41	96	84	180	8.0	2.0	5	10		5 1
51 Homan, Ross	5	13	14	27	1.0	4.0	1	1	2			35	69	65	134	11.0	2.0	2	3	4	
7 Hines, Jermale	5	11	8	19	1.0	1.0	1					22	36	17	53	3.0	1.0	1	3	2	
72 Larimore, D	5	4	13	17	0.0							31	14	34	48	9.0	4.0			1	
21 Russell, A	5	10	7	17	0.5		1		1			36	94	69	163	8.5	3.0	4	8	3	4 .
5 Chekwa, Chimdi	5	11	6	17	0.0	4.0		4				31	66	11	77	2.0		2	17		
38 Spitler, Austin	5	5	12	17	1.0	1.0						41	26	35	61	4.0	2.0		:		
97 Heyward, C	5	8	8	16	3.0	2.0						31	42	43	85	17.5	7.5		4		2 .
10 Torrence, Devon	5	7	8	15	1.0	1.0		1		1		25	16	11	27	1.0	1.0	÷	1		3 .
84 Worthington, D	5	5	10	15	1.0	1.0			1			40	27	49	76	8.0	3.5	1	1	2	1 .
42 Sweat, Andrew	5	6	6	12	1.0		1			1		14	8	9	17	1.0		1			1 .
90 Gibson, T	5	8	4	12	5.0			1		2		26	30	19	49	17.0	6.0		4	1	5 .
9 Rose, Rob	5	5	4	9	3.0	2.0		1				18	9	10	19	6.0	3.0		3		
30 Evege, Donnie	5	5	4	9	0.0							5	5	4	9	0.0					
87 Wilson, L	5	4	4	8	1.0		1	2				37	20	28	48	10.0	5.0	2	5	1	2 .
92 Denlinger, Todd	5	6	2	8	4.0	2.0	1	1				40	17	15	32	9.5	3.0	1	1		
43 Williams, N	5	4	4	8	2.5	1.5						14	13	13	26	6.5	3.5				
13 Amos, Andre	5	3	2	5	0.0			1				25	9	8	17	0.0		1	2		
54 Simon, John	5	2	3	5	0.5							5	2	3	5	0.5					
15 Oliver, Nate	5	2	2	4	0.0							18	5	7	12	0.0					
32 Klein, Storm	5	2	2	4	0.0							5	2	2	4	0.0					
19 Johnson, Orhian	3	3	1	4	0.0							3	3	1	4	0.0					
6 Sabino, Étienne	5	1	2	3	0.5	0.5						18	5	4	9	0.5	0.5				
2B Ebner, Nate	4	1	1	2	0.0							4	1	1	2	0.0					
24 Williams, M	4		2	2	0.0							31	6	5	11	0.0				1	
55 Newsome, J	4	1	1	2	0.0							4	1	1	2	0.0					
2 Pryor, Terrelle	5	2		2	0.0							18	3		3	0.0					
20 Pettrey, Aaron	5	2		2	0.0							35	5	1	6	0.0					
0D Schwartz, Grant	5	1		1	0.0							24	1	1	2	0.0					
17 Buchanan, Ben	2	1		1	0.0							2	1		1	0.0					
57 Ingham, Tom	1		1	1	0.0				•	•		4	•	1	1	0.0		•	•	•	
11 Stoneburner, J	5	•	1	1	0.0	•	•	•	•	•	•	5	•	1	1	0.0	•	•	•	•	
TM TEAM	4	1	•	1	0.0		•	•		1		51	13	3	16	1.0	1.0	•	•		2 .
18 Howard, Travis	2	1	•	1	0.0		•	•	•	•	•	2	1	U	1	0.0	1.0	•	•	•	
12 Sanzenbacher, D	5	1		1	0.0				•	•	•	28	1		1	0.0		•		•	
82 Small, Ray	4	1		1	0.0		•	•	•	•	•	36	1	1	2	0.0		•	•	•	
0G Carter, Duron	5	1	•	1	0.0		•	•	•	•	•	5	1	- '-	1	0.0		•	•	•	
64 Cordle, Jim	3		1	1	0.0			•	•	•	•	35		1	1	0.0		•			
Total	5	168	169	337	27	12	8	13	4	8	<u> </u>	JJ		1	ı	0.0		•	•		
Opponents	5	195	158	353	24	6		14	3	2	•										
Opponents	J	130	100	333	24	U	J	14	J	4											



Ohio State Team Game-by-Game (as of Oct 05, 2009) All games

TEAM STATISTICS

			Rushin	g		F	Receivir	ıg		Pas	sing			Kid	k Reti	urns		Pui	nt Reti	urns		tot
Date	Opponent	no.	yds	td	Ig	no.	yds	td	Ig	cmp-att-int	yds	td	Ig	no.	yds	td	Ig	no.	yds	td	lg	off
Sep 5	NAVY	38	153	2	18	17	210	1	38	17-26-1	210	1	38	4	112	0	38	2	17	0	15	363
Sep 12	SOUTHERN CALIFORNIA	30	88	1	17	11	177	0	56	11-25-1	177	0	56	4	100	0	29	3	14	0	8	265
09/19/09	vs TOLEDO	46	247	2	43	18	275	3	76	18-32-2	275	3	76	1	32	0	32	4	5	0	8	522
Sep 26	ILLINOIS	46	236	2	23	8	82	1	19	8-13-0	82	1	19	1	20	0	20	3	14	0	7	318
Oct 03	at Indiana	46	212	1	30	17	166	3	23	17-28-1	166	3	23	3	76	0	35	2	15	0	10	378
		206	936	8	43	71	910	8	76	71-124-5	910	8	76	13	340	0	38	14	65	0	15	1846
Opponents	S	157	417	4	29	81	846	4	85	81-153-8	846	4	85	27	577	0	43	1	3	0	3	1263

Games played: 5 Avg per rush: 4.5 Avg per catch: 12.8 Pass efficiency: 132.13 Kick ret avg: 26.2 Punt ret avg: 4.6

All purpose avg/game: 468.6 Total offense avg/gm: 369.2

		Ta	ckles		Sacks	Fum	ble	Pass	Defense	:	Blkd	PAT A	Attempt	s		
Date Opponent	ua	a	total	tfl-yds	no-yds	ff	fr-yds	int-yds	qbh	brup	kick	kick	rush	rcv	saf	pts
Sep 5 NAVY	38	32	70	6.0-20	2.0-8	2	2-0	1-0	0	1	0	2-3	0	0	0	31
Sep 12 SOUTHERN CALIFORNI	30	46	76	4.0-17	2.0-10	0	0-0	1-3	0	3	0	1-1	0	0	1	15
09/19/0 vs TOLEDO	26	35	61	2.5-18	2.0-18	1	1-0	1-0	10	4	0	5-5	0	0	0	38
Sep 26 ILLINOIS	31	46	77	8.0-41	3.0-29	3	0-0	3-59	0	4	0	3-3	0	0	0	30
Oct 03 at Indiana	43	10	53	7.0-43	3.0-25	2	1-0	2-30	0	1	0	4-4	0	0	1	33
	168	169	337	27.5-139	12.0-90	8	4-0	8-92	10	13	0	15-16	0	0	2	147
Opponents	195	158	353	24.0-90	6.0-48	2	3-0	5-91	2	14	0	6-6	0	1	0	59

					Pun	iting					Field	Goals			Ki	ckoffs		
Date	Opponent	no.	yds	avg	long	blkd	tb	fc	50+	i20	md-att	long	blkd	no.	yds	avg	tb	ob
Sep 5	NAVY	2	89	44.5	53	0	0	1	1	1	3-3	52	0	7	474	67.7	1	0
Sep 12	SOUTHERN CALIFORNI	6	232	38.7	46	0	0	6	0	4	2-2	22	0	4	278	69.5	1	0
09/19/0	vs TOLEDO	4	171	42.8	51	0	0	2	1	0	1-2	47	0	6	394	65.7	0	0
Sep 26	ILLINOIS	3	115	38.3	52	0	1	0	1	1	3-3	50	0	7	459	65.6	0	0
Oct 03	at Indiana	3	105	35.0	40	0	0	3	0	3	1-3	46	0	6	361	60.2	0	0
		18	712	39.6	53	0	1	12	3	9	10-13	52	0	30	1966	65.5	2	0
Oppone	nts	34	1335	39.3	50	0	3	6	1	7	1-2	21	0	14	806	57.6	0	1



Ohio State Opponent Game-by-Game (as of Oct 05, 2009) All games

OPPONENT STATISTICS

			Rushin	g		Receivii	ng	Pas	ssing			Kic	k Reti	urns		Pu	nt Reti	urns		tot
Date	Opponent	no.	yds	td I	no.	yds	td I	g cmp-att-int	yds	td	Ig	no.	yds	td	lg	no.	yds	td	lg	off
Sep 5	NAVY	44	186	2 2	1 9	156	2 8	5 9-13-1	156	2 8	35	6	101	0	23	0	0	0	0	342
Sep 12	SOUTHERN CALIFORNIA	40	118	2 2	15	195	0 2	15-32-1	195	0 2	26	3	64	0	26	0	0	0	0	313
09/19/09	vs TOLEDO	13	13	0	3 22	197	0 2	9 22-45-1	197	0 2	29	6	122	0	25	1	3	0	3	210
Sep 26	ILLINOIS	34	82	0 1	15	88	0 1	15-29-3	88	0 .	16	7	132	0	25	0	0	0	0	170
Oct 03	at Indiana	26	18	0	20	210	2 3	20-34-2	210	2 3	32	5	158	0	43	0	0	0	0	228
		157	417	4 2	81	846	4 8	5 81-153-8	846	4 8	35	27	577	0	43	1	3	0	3	1263
Ohio State	•	206	936	8 4	3 71	910	8 7	71-124-5	910	8	76	13	340	0	38	14	65	0	15	1846

Games played: 5 Avg per rush: 2.7 Avg per catch: 10.4 Pass efficiency: 97.56 Kick ret avg: 21.4 Punt ret avg: 3.0

All purpose avg/game: 386.8 Total offense avg/gm: 252.6

			Ta	ckles		Sacks	Fum	ble	Pass	Defense		Blkd	PAT A	Attempt	ts		
Date	Opponent	ua	a	total	tfl-yds	no-yds	ff	fr-yds	int-yds	qbh	brup	kick	kick	rush	rcv	saf	pts
Sep 5	NAVY	30	38	68	1.0-8	1.0-8	0	0-0	1-28	0	0	0	3-3	0	0	0	27
Sep 12	SOUTHERN CALIFORNI	32	26	58	4.0-12	1.0-4	0	0-0	1-51	0	2	0	1-1	0	1	0	18
09/19/0	vs TOLEDO	41	42	83	8.0-15	1.0-1	0	0-0	2-3	2	7	0	0-0	0	0	0	0
Sep 26	ILLINOIS	39	30	69	4.0-14	0.0-0	1	2-0	0-0	0	3	0	0-0	0	0	0	0
Oct 03	at Indiana	53	22	75	7.0-41	3.0-35	1	1-0	1-9	0	2	0	2-2	0	0	0	14
		195	158	353	24.0-90	6.0-48	2	3-0	5-91	2	14	0	6-6	0	1	0	59
Ohio Sta	ate	168	169	337	27.5-139	12.0-90	8	4-0	8-92	10	13	0	15-16	0	0	2	147

					Pun	iting					Field	Goals			Ki	ckoffs		
Date	Opponent	no.	yds	avg	long	blkd	tb	fc	50+	i20	md-att	long b	lkd	no.	yds	avg	tb	ob
Sep 5	NAVY	3	131	43.7	49	0	0	1	0	1	0-0	0	0	5	261	52.2	0	1
Sep 12	SOUTHERN CALIFORNI	5	188	37.6	41	0	1	1	0	0	1-2	21	0	4	240	60.0	0	0
09/19/0	vs TOLEDO	11	407	37.0	45	0	0	3	0	3	0-0	0	0	1	67	67.0	0	0
Sep 26	ILLINOIS	8	320	40.0	47	0	1	1	0	2	0-0	0	0	1	64	64.0	0	0
Oct 03	at Indiana	7	289	41.3	50	0	1	0	1	1	0-0	0	0	3	174	58.0	0	0
		34	1335	39.3	50	0	3	6	1	7	1-2	21	0	14	806	57.6	0	1
Ohio Sta	ate	18	712	39.6	53	0	1	12	3	9	10-13	52	0	30	1966	65.5	2	0



Ohio State Passing Game-by-Game (as of Oct 05, 2009) All games

				Al	l gam	es	
#2 Pryor, Terrelle		Comp	Att	Int	Pc	t Ya	rds
Navy		14	21	1	66.7	7	174
Southern California		11	25	1	44.0		177
TOLEDO		17	28	2	60.7		262
Illinois		8	13	0	61.5		82
Indiana		17	28	1	60.7		166
TOTALS		67	115	5	58.3	3 8	361
#14 Bauserman, Jo	oe	Comp	Att	Int	Pc	t Ya	rds
Navy		3	5	0	60.0)	36
TOLEDO		1	4	0	25.0)	13
TOTALS		4	9	0	44.4	1	49
RUSHING	No-Yds/TD	NAVY	USC	TOLEDO	ILL	IND	
Pryor, Terrelle	55-298/3	6-30/1	10-36/0	12-110/1	11-59/0	16-63/1	-
Saine, Brandon	49-294/0	9-53/0	1-2/0	9-45/0	13-81/0	17-113/0	
Herron, Dan	64-233/5	9-55/0 17-72/1	18-44/1	15-42/1	14-75/2	DNP	
Hall, Jordan	25-103/0	DNP	DNP	7-44/0	7-22/0	11-37/0	
Thomas, Lamaar	1-6/0	-	1-6/0	-	-	-	
Bauserman, Joe	4-5/0	22/0	DNP	1-7/0	DNP	1-0/0	
Sanzenbacher, D	1-4/0	1-4/0	-	-	-	-	
Gantz, Joe	1-1/0	DNP	DNP	1-1/0	DNP	DNP	
Martin, Jermil	12/0	DNP	DNP	12/0	DNP	DNP	
TEAM	56/0	34/0	-	DNP	11/0	11/0	
RECEIVING	No-Yds/TD	NAVY	USC	TOLEDO	ILL	IND	_
Sanzenbacher, D	15-309/4	2-57/1	2-58/0	5-126/2	3-36/1	3-32/0	
Posey, DeVier	19-214/2	2-14/0	6-81/0	5-46/1	2-22/0	4-51/1	
Saine, Brandon	9-103/0	2-21/0	2-33/0	2-18/0	1-12/0	2-19/0	
Ballard, Jake	6-71/0	3-51/0	-	1-4/0	1-6/0	1-10/0	
Small, Ray	4-67/0	DNP	-	2-47/0	-	2-20/0	
Carter, Duron	8-58/1	3-21/0	-	2-21/0	-	3-16/1	
Herron, Dan	5-34/0	4-29/0	1-5/0	-	-	DNP	
Stoneburner, J	2-30/0	1-17/0	-	1-13/0	-	-	
Boren, Zach	2-14/1	-	-	-	1-6/0	1-8/1	
Thomas, Lamaar	1-10/0	-	•	-	-	1-10/0	
PUNT RETURNS	No-Yds	NAVY	USC	TOLEDO	ILL	IND	_
Small, Ray	11-43	DNP	3-14	4-5	3-14	1-10	
Sanzenbacher, D	2-17	2-17	-	-	-	-	
Posey, DeVier	1-5	-	-	-	-	1-5	
VICV DETLIDNG	No-Yds	NAW	USC	TOLEDO	ILL	IND	
KICK RETURNS		NAVY					-
Thomas, Lamaar	9-216	3-58	3-76	1-32	1-20	1-30	
Saine, Brandon	2-54	1-54	-	-	-	1-0	
Small, Ray	1-46 1-24	DNP	1 24	-	-	1-46 -	
Posey, DeVier	1-24	-	1-24	-	-	-	
INT. RETURNS	No-Yds	NAVY	USC	TOLEDO	ILL	IND	
Denlinger, Todd	1-14	-	-	-	-	1-14	-
Homan, Ross	1-3	-	1-3	_	-	-	
Sweat, Andrew	1-0	-	-	1-0	-	-	
Wilson, L	1-4	-	-	-	1-4	-	
Coleman, Kurt	1-0	1-0	-	-	-	DNP	
Hines, Jermale	1-16	-	-	-	1-16	-	
Rolle, Brian	1-39	-	-	-	1-39	-	
Puscell A	1 16					1 16	

1-16

Russell, A

1-16

Effic

142.46

95.47

160.39

139.91

138.73

135.41

Effic

120.48

52.30

90.18

Sacked

0-0

1-4

1-1

0-0

3-35

5-40

1-8

0-0

1-8

Sacked

TD Long

38

56

76

19

23

76

19

13

19

1

0

3

1

3

8

0

0

0

TD Long



Ohio State Total Tackles Game-by-Game (as of Oct 05, 2009) All games

Total Tackles	UA-A	Total	NAVY	USC	TOLEDO	ILL	IND
Rolle, Brian	11-26	37	3-6	2-6	2-6	2-6	2-2
Coleman, Kurt	19-10	29	6-3	2-3	5-1	6-3	DNP
Homan, Ross Hines, Jermale	13-14 11-8	27 19	3-2 2-1	3-6 3-2	2-4 1-3	0-1 1-1	5-1 4-1
Spitler, Austin	5-12	17	1-1	0-5	1-3	1-5	2-0
Russell, A	10-7	17	3-0	2-0	2-2	0-2	3-3
Larimore, D	4-13	17	1-6	1-3	0-2	2-1	0-1
Chekwa, Chimdi	11-6	17	4-1	2-2	1-0	1-3	3-0
Heyward, C	8-8	16	2-3	4-3	1-2	1-0 1-6	-
Worthington, D Torrence, Devon	5-10 7-8	15 15	1-1 1-1	1-3 4-4	1-0 1-0	0-3	1-0 1-0
Gibson, T	8-4	12	3-0	0-1	-	4-3	1-0
Sweat, Andrew	6-6	12	1-1	-	0-2	2-3	3-0
Rose, Rob	5-4	9	-	1-1	1-3	1-0	2-0
Evege, Donnie	5-4	9	-	2-0	1-1	2-2	0-1
Wilson, L Denlinger, Todd	4-4 6-2	8	1-2 1-1	0-1 1-1	1-0 1-0	1-1 2-0	1-0 1-0
Williams, N	4-4	8	1-0	0-2	0-2	2-0	3-0
Simon, John	2-3	5	-	0-1	0-1	0-1	2-0
Amos, Andre	3-2	5	-	1-2	-	1-0	1-0
Oliver, Nate	2-2	4	2-0		<u>-</u> .	0-1	0-1
Johnson, Orhian	3-1	4	DNP	DNP	0-1	-	3-0
Klein, Storm Sabino, Etienne	2-2 1-2	4	0-1	-	0-1 0-1	0-1 1-0	2-0
Pettrey, Aaron	2-0	2	U- I -	-	1-0	1-0	1-0
Pryor, Terrelle	2-0	2	-	1-0	-	1-0	-
Newsome, J	1-1	2	-	-	DNP	0-1	1-0
Williams, M	0-2	2		-	0-1	0-1	DNP
Ebner, Nate	1-1	2	1-0	-	0-1	-	DNP
Ingham, Tom Schwartz, Grant	0-1 1-0	1	DNP 1-0	DNP -	DNP	0-1	DNP -
Cordle, Jim	0-1	1	0-1	-	-	DNP	DNP
Howard, Travis	1-0	1	DNP	DNP	1-0	DNP	-
Stoneburner, J	0-1	1	0-1	-	-	-	-
Buchanan, Ben	1-0	1	DNP	DNP	1-0	-	DNP
Sanzenbacher, D	1-0	1	- DND	-	1-0	-	-
Small, Ray TEAM	1-0 1-0	1	DNP	-	1-0	- 1-0	-
I L/ VIVI	1-0					1-0	
Carter, Duron	1-0	1	-	-	-	-	1-0
		1	- NAVV				
TACKLES FOR LOSS	UA-A	1 Total	- NAVY 2 0-4	USC	TOLEDO	ILL	IND
TACKLES FOR LOSS Gibson, T	UA-A 5-0	1 Total 5.0	2.0-4	USC -	TOLEDO -	ILL 2.0-6	
TACKLES FOR LOSS Gibson, T Denlinger, Todd	UA-A 5-0 4-0	1 Total 5.0 4.0	2.0-4 1.0-1	USC - 1.0-4	TOLEDO - -	ILL 2.0-6 2.0-13	IND
TACKLES FOR LOSS Gibson, T Denlinger, Todd Heyward, C	UA-A 5-0 4-0 3-0	1 Total 5.0 4.0 3.0	2.0-4 1.0-1	USC - 1.0-4 2.0-9	TOLEDO -	ILL 2.0-6 2.0-13	IND 1.0-1 -
TACKLES FOR LOSS Gibson, T Denlinger, Todd Heyward, C Rose, Rob	UA-A 5-0 4-0 3-0 3-0	Total 5.0 4.0 3.0 3.0	2.0-4 1.0-1 -	USC - 1.0-4 2.0-9	TOLEDO 1.0-7 -	2.0-6 2.0-13 - 1.0-8	IND 1.0-1 - - 2.0-23
TACKLES FOR LOSS Gibson, T Denlinger, Todd Heyward, C Rose, Rob Williams, N	UA-A 5-0 4-0 3-0 3-0 2-1	Total 5.0 4.0 3.0 3.0 2.5	2.0-4 1.0-1 - - 1.0-7	USC - 1.0-4 2.0-9	TOLEDO - -	2.0-6 2.0-13 - 1.0-8	IND 1.0-1 - - 2.0-23 1.0-7
TACKLES FOR LOSS Gibson, T Denlinger, Todd Heyward, C Rose, Rob Williams, N Rolle, Brian	5-0 4-0 3-0 3-0 2-1 1-1	Total 5.0 4.0 3.0 3.0 2.5 1.5	2.0-4 1.0-1 - - 1.0-7 1.0-1	1.0-4 2.0-9	TOLEDO 1.0-7 -	2.0-6 2.0-13 - 1.0-8 - 0.5-1	1ND 1.0-1 - - 2.0-23 1.0-7
TACKLES FOR LOSS Gibson, T Denlinger, Todd Heyward, C Rose, Rob Williams, N Rolle, Brian Homan, Ross	UA-A 5-0 4-0 3-0 3-0 2-1 1-1	Total 5.0 4.0 3.0 3.0 2.5 1.5	2.0-4 1.0-1 - - 1.0-7 1.0-1	USC - 1.0-4 2.0-9 - -	TOLEDO 1.0-7 - 0.5-6	2.0-6 2.0-13 - 1.0-8	IND 1.0-1 - - 2.0-23 1.0-7
TACKLES FOR LOSS Gibson, T Denlinger, Todd Heyward, C Rose, Rob Williams, N Rolle, Brian Homan, Ross Hines, Jermale	UA-A 5-0 4-0 3-0 3-0 2-1 1-1 1-0 1-0	1 Total 5.0 4.0 3.0 3.0 2.5 1.5 1.0	2.0-4 1.0-1 - - 1.0-7 1.0-1 - 1.0-7	USC - 1.0-4 2.0-9 - -	TOLEDO 1.0-7 - 0.5-6	1LL 2.0-6 2.0-13 - 1.0-8 - 0.5-1	1ND 1.0-1 - - 2.0-23 1.0-7
TACKLES FOR LOSS Gibson, T Denlinger, Todd Heyward, C Rose, Rob Williams, N Rolle, Brian Homan, Ross Hines, Jermale Worthington, D	UA-A 5-0 4-0 3-0 3-0 2-1 1-1 1-0 1-0	Total 5.0 4.0 3.0 3.0 2.5 1.5 1.0 1.0	2.0-4 1.0-1 - - 1.0-7 1.0-1	USC - 1.0-4 2.0-9 - - - -	TOLEDO 1.0-7 - 0.5-6	2.0-6 2.0-13 - 1.0-8 - 0.5-1	1ND 1.0-1 - - 2.0-23 1.0-7
TACKLES FOR LOSS Gibson, T Denlinger, Todd Heyward, C Rose, Rob Williams, N Rolle, Brian Homan, Ross Hines, Jermale Worthington, D Torrence, Devon	UA-A 5-0 4-0 3-0 3-0 2-1 1-1 1-0 1-0 1-0	1 Total 5.0 4.0 3.0 3.0 2.5 1.5 1.0 1.0 1.0 1.0	2.0-4 1.0-1 - - 1.0-7 1.0-1 - 1.0-7	USC - 1.0-4 2.0-9 - - -	TOLEDO 1.0-7 - 0.5-6	1LL 2.0-6 2.0-13 - 1.0-8 - 0.5-1 - 1.0-10	1ND 1.0-1 - - 2.0-23 1.0-7
TACKLES FOR LOSS Gibson, T Denlinger, Todd Heyward, C Rose, Rob Williams, N Rolle, Brian Homan, Ross Hines, Jermale Worthington, D Torrence, Devon Sweat, Andrew	UA-A 5-0 4-0 3-0 3-0 2-1 1-1 1-0 1-0 1-0 1-0	1 Total 5.0 4.0 3.0 3.0 2.5 1.5 1.0 1.0 1.0 1.0	2.0-4 1.0-1 - - 1.0-7 1.0-1 - 1.0-7	USC	TOLEDO 1.0-7 - 0.5-6	1LL 2.0-6 2.0-13 - 1.0-8 - 0.5-1	IND 1.0-1 2.0-23 1.0-7 - 1.0-1
TACKLES FOR LOSS Gibson, T Denlinger, Todd Heyward, C Rose, Rob Williams, N Rolle, Brian Homan, Ross Hines, Jermale Worthington, D Torrence, Devon	UA-A 5-0 4-0 3-0 3-0 2-1 1-1 1-0 1-0 1-0 1-0 1-0	1 Total 5.0 4.0 3.0 3.0 2.5 1.5 1.0 1.0 1.0 1.0 1.0 1.0	2.0-4 1.0-1 - - 1.0-7 1.0-1 - 1.0-7 -	USC	TOLEDO 1.0-7 - 0.5-6	1LL 2.0-6 2.0-13 - 1.0-8 - 0.5-1 - 1.0-10	IND 1.0-1 2.0-23 1.0-7 - 1.0-1 1.0-1 - 1.0-9
TACKLES FOR LOSS Gibson, T Denlinger, Todd Heyward, C Rose, Rob Williams, N Rolle, Brian Homan, Ross Hines, Jermale Worthington, D Torrence, Devon Sweat, Andrew Spitler, Austin	UA-A 5-0 4-0 3-0 3-0 2-1 1-1 1-0 1-0 1-0 1-0	1 Total 5.0 4.0 3.0 3.0 2.5 1.5 1.0 1.0 1.0 1.0	2.0-4 1.0-1 - - 1.0-7 1.0-1 - 1.0-7 - -	USC - 1.0-4 2.0-9 1.0-4	TOLEDO 1.0-7 - 0.5-6	1LL 2.0-6 2.0-13 - 1.0-8 - 0.5-1 - - 1.0-10 - 1.0-3	IND 1.0-1 2.0-23 1.0-7 - 1.0-1
TACKLES FOR LOSS Gibson, T Denlinger, Todd Heyward, C Rose, Rob Williams, N Rolle, Brian Homan, Ross Hines, Jermale Worthington, D Torrence, Devon Sweat, Andrew Spitler, Austin Wilson, L	UA-A 5-0 4-0 3-0 3-0 2-1 1-1 1-0 1-0 1-0 1-0 1-0 1-0 1-0	1 Total 5.0 4.0 3.0 3.0 2.5 1.5 1.0 1.0 1.0 1.0 1.0 1.0 1.0 1.0	2.0-4 1.0-1 - - 1.0-7 1.0-1 - 1.0-7 - -	USC - 1.0-4 2.0-9 1.0-4	TOLEDO 1.0-7 - 0.5-6	1LL 2.0-6 2.0-13 - 1.0-8 - 0.5-1 - - 1.0-10 - 1.0-3	IND 1.0-1 2.0-23 1.0-7 - 1.0-1 1.0-1 - 1.0-9
TACKLES FOR LOSS Gibson, T Denlinger, Todd Heyward, C Rose, Rob Williams, N Rolle, Brian Homan, Ross Hines, Jermale Worthington, D Torrence, Devon Sweat, Andrew Spitler, Austin Wilson, L Sabino, Etienne	UA-A 5-0 4-0 3-0 3-0 2-1 1-1 1-0 1-0 1-0 1-0 1-0 1-0 1-0 1-0 1	1 Total 5.0 4.0 3.0 3.0 2.5 1.5 1.0 1.0 1.0 1.0 1.0 0.5	2.0-4 1.0-1 - - 1.0-7 1.0-1 - 1.0-7 - -	USC	TOLEDO 1.0-7 - 0.5-6	ILL 2.0-6 2.0-13 - 1.0-8 - 0.5-1 - 1.0-10 - 1.0-3	IND 1.0-1 2.0-23 1.0-7 - 1.0-1 1.0-1 - 1.0-9
TACKLES FOR LOSS Gibson, T Denlinger, Todd Heyward, C Rose, Rob Williams, N Rolle, Brian Homan, Ross Hines, Jermale Worthington, D Torrence, Devon Sweat, Andrew Spitler, Austin Wilson, L Sabino, Etienne Russell, A Simon, John	UA-A 5-0 4-0 3-0 3-0 2-1 1-1 1-0 1-0 1-0 1-0 1-0 1-0 1-0 1-0 1	1 Total 5.0 4.0 3.0 3.0 2.5 1.5 1.0 1.0 1.0 1.0 1.0 0.5 0.5	2.0-4 1.0-1 - - 1.0-7 1.0-1 - - - - - -	USC	TOLEDO 1.0-7 - 0.5-6 0.5-5 - 0.5-5	ILL 2.0-6 2.0-13 - 1.0-8 - 0.5-1 - 1.0-10 - 1.0-3 - 0.5-0 -	IND 1.0-1 2.0-23 1.0-7 - 1.0-1 1.0-9 1.0-2
TACKLES FOR LOSS Gibson, T Denlinger, Todd Heyward, C Rose, Rob Williams, N Rolle, Brian Homan, Ross Hines, Jermale Worthington, D Torrence, Devon Sweat, Andrew Spitler, Austin Wilson, L Sabino, Etienne Russell, A Simon, John	UA-A 5-0 4-0 3-0 3-0 2-1 1-1 1-0 1-0 1-0 1-0 1-0 1-0 1-0 1-0 UA-A	1 Total 5.0 4.0 3.0 3.0 2.5 1.5 1.0 1.0 1.0 1.0 0.5 0.5 Total	2.0-4 1.0-1 - - 1.0-7 1.0-1 - - - - - - - - - NAVY	USC	TOLEDO 1.0-7 - 0.5-6 0.5-5 - 0.5-5 - TOLEDO	ILL 2.0-6 2.0-13 - 1.0-8 - 0.5-1 1.0-10 - 1.0-3 0.5-0 - ILL	IND 1.0-1 2.0-23 1.0-7 - 1.0-1 1.0-9 1.0-2 IND
TACKLES FOR LOSS Gibson, T Denlinger, Todd Heyward, C Rose, Rob Williams, N Rolle, Brian Homan, Ross Hines, Jermale Worthington, D Torrence, Devon Sweat, Andrew Spitler, Austin Wilson, L Sabino, Etienne Russell, A Simon, John SACKS Rose, Rob	UA-A 5-0 4-0 3-0 3-0 2-1 1-1 1-0 1-0 1-0 1-0 1-0 1-0 1-0 1-0 UA-A 2-0	1 Total 5.0 4.0 3.0 3.0 2.5 1.5 1.0 1.0 1.0 1.0 0.5 0.5 Total 2.0	2.0-4 1.0-1 - - 1.0-7 1.0-1 - - - - - - - - - NAVY	USC 1.0-4 2.0-9	TOLEDO 1.0-7 - 0.5-6 0.5-5 - 0.5-5	ILL 2.0-6 2.0-13 - 1.0-8 - 0.5-1 - 1.0-10 - 1.0-3 - 0.5-0 - ILL 1.0-8	IND 1.0-1 2.0-23 1.0-7 - 1.0-1 1.0-9 1.0-2
TACKLES FOR LOSS Gibson, T Denlinger, Todd Heyward, C Rose, Rob Williams, N Rolle, Brian Homan, Ross Hines, Jermale Worthington, D Torrence, Devon Sweat, Andrew Spitler, Austin Wilson, L Sabino, Etienne Russell, A Simon, John SACKS Rose, Rob Denlinger, Todd	UA-A 5-0 4-0 3-0 3-0 2-1 1-1 1-0 1-0 1-0 1-0 1-0 1-0 1-0 1-0 1	1 Total 5.0 4.0 3.0 3.0 2.5 1.5 1.0 1.0 1.0 1.0 1.0 5.0 5 0.5 Total 2.0 2.0	2.0-4 1.0-1 - - 1.0-7 1.0-1 - - - - - - - - NAVY	USC - 1.0-4 2.0-9	TOLEDO 1.0-7 - 0.5-6 0.5-5 - 0.5-5 - 0.5-0 TOLEDO	ILL 2.0-6 2.0-13 - 1.0-8 - 0.5-1 1.0-10 - 1.0-3 0.5-0 - ILL	IND 1.0-1 2.0-23 1.0-7 - 1.0-1 1.0-9 1.0-2 IND
TACKLES FOR LOSS Gibson, T Denlinger, Todd Heyward, C Rose, Rob Williams, N Rolle, Brian Homan, Ross Hines, Jermale Worthington, D Torrence, Devon Sweat, Andrew Spitler, Austin Wilson, L Sabino, Etienne Russell, A Simon, John SACKS Rose, Rob Denlinger, Todd Heyward, C	UA-A 5-0 4-0 3-0 3-0 2-1 1-1 1-0 1-0 1-0 1-0 1-0 1-0 1-0 UA-A 2-0 2-0	1 Total 5.0 4.0 3.0 3.0 2.5 1.5 1.0 1.0 1.0 1.0 1.0 5.0 5 0.5 Total 2.0 2.0	2.0-4 1.0-1 - - 1.0-7 1.0-1 - - - - - - - NAVY	USC	TOLEDO - 1.0-7 - 0.5-6 0.5-5 - 0.5-5 - 0.5-0 TOLEDO - 1.0-7	ILL 2.0-6 2.0-13 - 1.0-8 - 0.5-1 - 1.0-10 - 1.0-3 - 0.5-0 - ILL 1.0-8 1.0-11	IND 1.0-1 2.0-23 1.0-7 - 1.0-1 1.0-9 1.0-2 IND 1.0-9
TACKLES FOR LOSS Gibson, T Denlinger, Todd Heyward, C Rose, Rob Williams, N Rolle, Brian Homan, Ross Hines, Jermale Worthington, D Torrence, Devon Sweat, Andrew Spitler, Austin Wilson, L Sabino, Etienne Russell, A Simon, John SACKS Rose, Rob Denlinger, Todd Heyward, C Williams, N	UA-A 5-0 4-0 3-0 3-0 2-1 1-1 1-0 1-0 1-0 1-0 1-0 1-0 1-0 1-0 1	1 Total 5.0 4.0 3.0 3.0 2.5 1.5 1.0 1.0 1.0 1.0 1.0 5.0 5 0.5 Total 2.0 2.0 1.5	2.0-4 1.0-1 - - 1.0-7 1.0-1 - - - - - - - NAVY	USC	TOLEDO 1.0-7 - 0.5-6 0.5-5 - 0.5-0 TOLEDO - 1.0-7 0.5-6	ILL 2.0-6 2.0-13 - 1.0-8 - 0.5-1 - 1.0-10 - 1.0-3 0.5-0 - ILL 1.0-8 1.0-11	IND 1.0-1 2.0-23 1.0-7 - 1.0-1 1.0-9 1.0-2 IND 1.0-9 - 1.0-7
TACKLES FOR LOSS Gibson, T Denlinger, Todd Heyward, C Rose, Rob Williams, N Rolle, Brian Homan, Ross Hines, Jermale Worthington, D Torrence, Devon Sweat, Andrew Spitler, Austin Wilson, L Sabino, Etienne Russell, A Simon, John SACKS Rose, Rob Denlinger, Todd Heyward, C Williams, N Worthington, D	UA-A 5-0 4-0 3-0 3-0 2-1 1-1 1-0 1-0 1-0 1-0 1-0 1-0 1-0 1-0 1	1 Total 5.0 4.0 3.0 3.0 2.5 1.5 1.0 1.0 1.0 1.0 1.0 0.5 0.5 Total 2.0 2.0 1.5 1.0	2.0-4 1.0-1 1.0-7 1.0-1	USC	TOLEDO 1.0-7 - 0.5-6 0.5-5 - 0.5-0 TOLEDO - 1.0-7 0.5-6	ILL 2.0-6 2.0-13 - 1.0-8 - 0.5-1 - 1.0-10 - 1.0-3 - 0.5-0 - ILL 1.0-8 1.0-11	IND 1.0-1 2.0-23 1.0-7 - 1.0-1 1.0-9 1.0-2 IND 1.0-9
TACKLES FOR LOSS Gibson, T Denlinger, Todd Heyward, C Rose, Rob Williams, N Rolle, Brian Homan, Ross Hines, Jermale Worthington, D Torrence, Devon Sweat, Andrew Spitler, Austin Wilson, L Sabino, Etienne Russell, A Simon, John SACKS Rose, Rob Denlinger, Todd Heyward, C Williams, N Worthington, D Torrence, Devon	UA-A 5-0 4-0 3-0 3-0 2-1 1-1 1-0 1-0 1-0 1-0 1-0 1-0 1-0 1-1 0-1 0	1 Total 5.0 4.0 3.0 3.0 2.5 1.5 1.0 1.0 1.0 1.0 1.0 5.0 5 0.5 Total 2.0 2.0 1.5 1.0 1.0 1.0	2.0-4 1.0-1 1.0-7 1.0-1	USC	TOLEDO 1.0-7 - 0.5-6 0.5-5 - 0.5-0 TOLEDO - 1.0-7 0.5-6	ILL 2.0-6 2.0-13 - 1.0-8 - 0.5-1 - 1.0-10 - 1.0-3 - 0.5-0 - ILL 1.0-8 1.0-11 - 1.0-10 -	IND 1.0-1 2.0-23 1.0-7 - 1.0-1 1.0-9 1.0-2 IND 1.0-9 - 1.0-7
TACKLES FOR LOSS Gibson, T Denlinger, Todd Heyward, C Rose, Rob Williams, N Rolle, Brian Homan, Ross Hines, Jermale Worthington, D Torrence, Devon Sweat, Andrew Spitler, Austin Wilson, L Sabino, Etienne Russell, A Simon, John SACKS Rose, Rob Denlinger, Todd Heyward, C Williams, N Worthington, D Torrence, Devon Hines, Jermale	UA-A 5-0 4-0 3-0 3-0 2-1 1-1 1-0 1-0 1-0 1-0 1-0 1-0 1-0 1-1 0-1 0	1 Total 5.0 4.0 3.0 3.0 2.5 1.5 1.0 1.0 1.0 1.0 1.0 5.0 5 0.5 Total 2.0 2.0 1.5 1.0 1.0 1.0 1.0 1.0 1.0 1.0 1.0 1.0 1.0	2.0-4 1.0-1 1.0-7 1.0-1	USC	TOLEDO 1.0-7 - 0.5-6 0.5-5 - 0.5-0 TOLEDO - 1.0-7 0.5-6	ILL 2.0-6 2.0-13 - 1.0-8 - 0.5-1 1.0-10 - 1.0-3 0.5-0 - ILL 1.0-8 1.0-11 1.0-10	IND 1.0-1 - 2.0-23 1.0-7 - 1.0-1 - 1.0-9 1.0-2 - IND 1.0-9
TACKLES FOR LOSS Gibson, T Denlinger, Todd Heyward, C Rose, Rob Williams, N Rolle, Brian Homan, Ross Hines, Jermale Worthington, D Torrence, Devon Sweat, Andrew Spitler, Austin Wilson, L Sabino, Etienne Russell, A Simon, John SACKS Rose, Rob Denlinger, Todd Heyward, C Williams, N Worthington, D Torrence, Devon	UA-A 5-0 4-0 3-0 3-0 2-1 1-1 1-0 1-0 1-0 1-0 1-0 1-0 1-0 1-1 0-1 0	1 Total 5.0 4.0 3.0 3.0 2.5 1.5 1.0 1.0 1.0 1.0 1.0 5.0 5 0.5 Total 2.0 2.0 1.5 1.0 1.0 1.0	2.0-4 1.0-1 1.0-7 1.0-1	USC	TOLEDO 1.0-7 - 0.5-6 0.5-5 - 0.5-0 TOLEDO - 1.0-7 0.5-6	ILL 2.0-6 2.0-13 - 1.0-8 - 0.5-1 - 1.0-10 - 1.0-3 - 0.5-0 - ILL 1.0-8 1.0-11 - 1.0-10 -	IND 1.0-1 2.0-23 1.0-7 - 1.0-1 1.0-9 1.0-2 IND 1.0-9 - 1.0-7



INDIVIDUAL GAME HIGHS

Rushes	18	Herron, Dan vs Southern California (Sep 12, 2009)
Yards Rushing	113	Saine, Brandon at Indiana (Oct 03, 2009)
TD Rushes	2	Herron, Dan vs Illinois (Sep 26, 2009)
Long Rush	43	Pryor, Terrelle vs TOLEDO (09/19/09)
Pass attempts	28	Pryor, Terrelle vs TOLEDO (09/19/09)
. 400 4440	28	Pryor, Terrelle at Indiana (Oct 03, 2009)
Pass completions	17	Pryor, Terrelle vs TOLEDO (09/19/09)
	17	Pryor, Terrelle at Indiana (Oct 03, 2009)
Yards Passing	262	Pryor, Terrelle vs TOLEDO (09/19/09)
TD Passes	3	Pryor, Terrelle vs TOLEDO (09/19/09)
	3	Pryor, Terrelle at Indiana (Oct 03, 2009)
Long Pass	76	Pryor, Terrelle vs TOLEDO (09/19/09)
Receptions	6	Posey, DeVier vs Southern California (Sep 12, 2009)
Yards Receiving	126	Sanzenbacher, D vs TOLEDO (09/19/09)
TD Receptions	2	Sanzenbacher, D vs TOLEDO (09/19/09)
Long Reception	76	Sanzenbacher, D vs TOLEDO (09/19/09)
Field Goals	3	Pettrey, Aaron vs Navy (Sep. 5, 2009)
	3	Pettrey, Aaron vs Illinois (Sep 26, 2009)
Long Field Goal	52	Pettrey, Aaron vs Navy (Sep. 5, 2009)
Punts	6	Thoma, Jon vs Southern California (Sep 12, 2009)
Punting Avg	44.5	Thoma, Jon vs Navy (Sep 5, 2009)
Long Punt	53	Thoma, Jon vs Navy (Sep 5, 2009)
Long Punt Return	15	Sanzenbacher, D vs Navy (Sep. 5, 2009)
Long Kickoff Return	38	Saine, Brandon vs Navy (Sep 5, 2009)
Tackles	9	Coleman, Kurt vs Navy (Sep 5, 2009)
	9	Rolle, Brian vs Navy (Sep 5, 2009)
	9	Homan, Ross vs Southern California (Sep 12, 2009)
	9	Coleman, Kurt vs Illinois (Sep 26, 2009)
Sacks	1.0	Hines, Jermale vs Navy (Sep. 5, 2009)
	1.0	Denlinger, Todd vs Navy (Sep. 5, 2009)
	1.0	Torrence, Devon vs Southern California (Sep 12, 2009)
	1.0	Heyward, C vs Southern California (Sep 12, 2009)
	1.0	Heyward, C vs TOLEDO (09/19/09)
	1.0	Rose, Rob vs Illinois (Sep 26, 2009)
	1.0	Worthington, D vs Illinois (Sep 26, 2009)
	1.0	Denlinger, Todd vs Illinois (Sep 26, 2009)
	1.0	Rose, Rob at Indiana (Oct 03, 2009)
	1.0	Spitler, Austin at Indiana (Oct 03, 2009)
	1.0	Williams, N at Indiana (Oct 03, 2009)
Tackles For Loss	2.0	Gibson, T vs Navy (Sep 5, 2009)
	2.0	Heyward, C vs Southern California (Sep 12, 2009)
	2.0	Gibson, T vs Illinois (Sep 26, 2009)
	2.0	Denlinger, Todd vs Illinois (Sep 26, 2009)
	2.0	Rose, Rob at Indiana (Oct 03, 2009)
Interceptions	1	Coleman, Kurt vs Navy (Sep 5, 2009)
	1	Homan, Ross vs Southern California (Sep 12, 2009)
	1	Sweat, Andrew vs TOLEDO (09/19/09)
	1	Hines, Jermale vs Illinois (Sep 26, 2009)
	1	Rolle, Brian vs Illinois (Sep 26, 2009)
	1	Wilson, L vs Illinois (Sep 26, 2009)
	1	Russell, A at Indiana (Oct 03, 2009)
	1	Denlinger, Todd at Indiana (Oct 03, 2009)

TEAM GAME HIGHS

Rushes	46	vs TOLEDO (09/19/09)	
	46	vs Illinois (Sep 26, 2009)	
	46	at Indiana (Oct 03, 2009)	
Yards Rushing	247	vs TOLEDO (09/19/09)	
Yards Per Rush	5.4	vs TOLEDO (09/19/09)	
TD Rushes	2	vs Navy (Sep 5, 2009)	
	2	vs TOLEDO (09/19/09)	
	2	vs Illinois (Sep 26, 2009)	
Pass attempts	32	vs TOLEDO (09/19/09)	
Pass completions	18	vs TOLEDO (09/19/09)	
Yards Passing	275	vs TOLEDO (09/19/09)	
Yards Per Pass	8.6	vs TOLEDO (09/19/09)	
TD Passes	3	vs TOLEDO (09/19/09)	
	3	at Indiana (Oct 03, 2009)	
Total Plays	78	vs TOLEDO (09/19/09)	
Total Offense	522	vs TOLEDO (09/19/09)	
Yards Per Play	6.7	vs TOLEDO (09/19/09)	
Points	38	vs TOLEDO (09/19/09)	
Sacks By	3	vs Illinois (Sep 26, 2009)	
	3	at Indiana (Oct 03, 2009)	
First Downs	29	at Indiana (Oct 03, 2009)	
Penalties	6	vs Navy (Sep 5, 2009)	
	6	vs TOLEDO (09/19/09)	
Penalty Yards	49	vs Navy (Sep 5, 2009)	
Turnovers	2	vs TOLEDO (09/19/09)	
	2	vs Illinois (Sep 26, 2009)	
	2	at Indiana (Oct 03, 2009)	
Interceptions By	3	vs Illinois (Sep 26, 2009)	



Ohio State By-Quarter Statistics (as of Oct 05, 2009) All games

3rd-Down Conversions

Date	Opponent		Score	re Overall		1st C	1st Qtr		2nd Qtr		3rd Qtr)tr	Overtime	
Sep 5, 2009	NAVY	W	31-27	3-12	25.0	2-3	66.7	1-4	25.0	0-1	0.0	0-4	0.0		
Sep 12, 2009	SOUTHERN CALIFORNIA	L	15-18	4-13	30.8	1-3	33.3	0-2	0.0	1-3	33.3	2-5	40.0		
09/19/09	vs TOLEDO	W	38-0	11-17	64.7	3-3	100.0	4-6	66.7	2-4	50.0	2-4	50.0		
Sep 26, 2009	ILLINOIS	W	30-0	5-12	41.7	0-2	0.0	0-2	0.0	2-3	66.7	3-5	60.0		
Oct 03, 2009	at Indiana	W	33-14	4-12	33.3	1-4	25.0	2-3	66.7	0-3	0.0	1-2	50.0		
	Ohio State			27-66	40.9	7-15	46.7	7-17	41.2	5-14	35.7	8-20	40.0	0-0	0.0
	Opponents			27-73	37.0	6-18	33.3	8-19	42.1	8-21	38.1	5-15	33.3	0-0	0.0

4th-Down Conversions

Date	Opponent		Score	e Overall		1st (1st Qtr		2nd Qtr		3rd Qtr		Ωtr	Overtime	
Sep 5, 2009	NAVY	W	31-27	1-2	50.0	0-0	0.0	1-1	100.0	0-0	0.0	0-1	0.0		
Sep 12, 2009	SOUTHERN CALIFORNIA	L	15-18	0-1	0.0	0-0	0.0	0-0	0.0	0-0	0.0	0-1	0.0		
09/19/09	vs TOLEDO	W	38-0	0-0	0.0	0-0	0.0	0-0	0.0	0-0	0.0	0-0	0.0		
Sep 26, 2009	ILLINOIS	W	30-0	1-1	100.0	0-0	0.0	0-0	0.0	0-0	0.0	1-1	100.0		
Oct 03, 2009	at Indiana	W	33-14	0-0	0.0	0-0	0.0	0-0	0.0	0-0	0.0	0-0	0.0		
	Ohio State			2-4	50.0	0-0	0.0	1-1	100.0	0-0	0.0	1-3	33.3	0-0	0.0
	Opponents			5-7	71.4	2-2	100.0	0-0	0.0	1-3	33.3	2-2	100.0	0-0	0.0

Time of Possession

Date	Opponent		Score	Overall	1st Qtr	2nd Qtr	3rd Qtr	4th Qtr	Overtime
Sep 5, 2009	NAVY	W	31-27	30:37	6:36	10:01	3:57	10:03	
Sep 12, 2009	SOUTHERN CALIFORNIA	L	15-18	27:33	10:31	2:40	6:49	7:33	
09/19/09	vs TOLEDO	W	38-0	37:00	9:39	10:50	8:50	7:41	
Sep 26, 2009	ILLINOIS	W	30-0	31:00	5:26	7:39	5:58	11:57	
Oct 03, 2009	at Indiana	W	33-14	34:17	11:31	7:45	6:35	8:26	
	Ohio State		Total	160:27	43:43	38:55	32:09	45:40	0:00
			Avg.	32:05	8:44	7:47	6:25	9:08	0:00
	Opponents		Total	139:33	31:17	36:05	42:51	29:20	0:00
			Avg.	27:54	6:15	7:13	8:34	5:52	0:00

Ohio State Red-Zone Results (as of Oct 05, 2009) All games

Ohio State Inside Opponent Red-Zone

				Times	Times	Total		Rush	Pass	FGs	Failed to score inside RZ					
Date	Opponent		Score	In RZ	Scored	Pts	TDs	TDs	TDs	Made	FGA	Down	Int	Fumb	Half	Game
Sep 5, 2009	NAVY	W	31-27	6	4	19	2	2	0	2	0	1	0	0	1	0
Sep 12, 2009	SOUTHERN CALIFORNIA	L	15-18	3	3	13	1	1	0	2	0	0	0	0	0	0
09/19/09	vs TOLEDO	W	38-0	5	4	28	4	2	2	0	1	0	0	0	0	0
Sep 26, 2009	ILLINOIS	W	30-0	4	4	24	3	2	1	1	0	0	0	0	0	0
Oct 03, 2009	at Indiana	W	33-14	6	3	21	3	1	2	0	2	0	1	0	0	0
	Totals			24	18	105	13	8	5	5	3	1	1	0	1	0
	18 of 24 (75.0%)															

Opponents Inside Ohio State Red-Zone

				Times	Times	Total		Rush	Pass	FGs	Failed to score inside RZ					
Date	Opponent		Score	In RZ	Scored	Pts	TDs	TDs	TDs	Made	FGA	Down	Int	Fumb	Half	Game
Sep 5, 2009	NAVY	W	31-27	2	2	14	2	1	1	0	0	0	0	0	0	0
Sep 12, 2009	SOUTHERN CALIFORNIA	L	15-18	3	3	18	2	2	0	1	0	0	0	0	0	0
09/19/09	vs TOLEDO	W	38-0	0	0	0	0	0	0	0	0	0	0	0	0	0
Sep 26, 2009	ILLINOIS	W	30-0	0	0	0	0	0	0	0	0	0	0	0	0	0
Oct 03, 2009	at Indiana	W	33-14	2	2	14	2	0	2	0	0	0	0	0	0	0
	Totals			7	7	46	6	3	3	1	0	0	0	0	0	0

7 of 7 (100.0%)